



A Mineral Property Bank

Exploration – Diversification – Mining – Royalties

TSX: GMX – OTCQX: GLBXF – FSE: G1MN

October 2022



Except for historical information, this presentation may contain certain "forward-looking statements". These statements may involve a number of known and unknown risks and uncertainties and other factors that may cause the actual results, level of activity and performance to be materially different from the expectations and projections of Globex.

No assurance can be given that any events anticipated by the forward-looking information will transpire or occur, or if any of them do so, what benefits Globex will derive from them.

A detailed discussion of the risk factors relating to Globex is available in Globex's Annual Information Form, available at www.sedar.com and at the Corporation's web site at www.globexmining.com.

References to reserves or resources if NI 43-101 or JORC conformable will be indicated as such. If not so indicated, they are historical and have not been verified by Globex's professional staff and should not be relied upon.



FOCUS

ON THE



GMX (TSX) - GLBXF (OTCQX International) - G1MN (Frankfurt)

Business Model





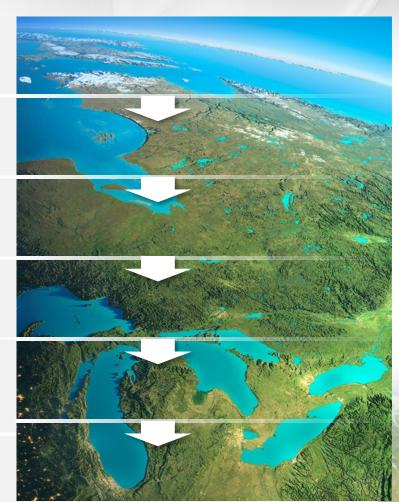
Diversified

- Low political risk focused in Eastern Canada, Germany and the U.S.A.
- Options, Sales, Joint Ventures and Royalties
- +\$20,000,000 cash and shares and marketable securities, no debt

Business Model



- Mineral Property Bank/Incubator
- Specializing in acquisitions
- Asset upgrading through exploration and intellectual input
- Revenue through Options, Sales and Royalties
- Income = less share dilution, increased exploration expenditure, less shareholder risk, avoiding debt
- Increased property portfolio value



Total Number of Project & Royalty Acquisitions By Year



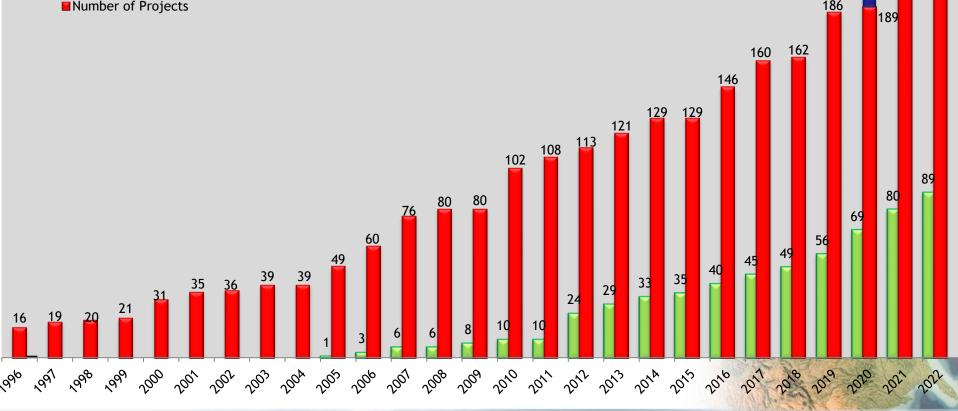
217

203

Number of Royalties

Projects Sold for Cash Alone

Number of Projects



GMX (TSX) – GLBXF (OTCQX International) – G1MN (Frankfurt)

Globex Current Profile



55,695,336



GLOBEX – THE BASICS

History of Minimal Share Dilution

- # Shares Issued (no rollbacks)
- Shares, Fully Diluted58,230,336
- 11.00% owned by Management
- Professional board and management
 - 3 senior geologists, 1 mining accountant and 1 senior finance professional)
- Listings

 GMX (Canada) Toronto Stock Exchange
 G1MN (Germany) Frankfurt Stock Exchange (Frankfurt, Stuttgart, Berlin, Munich, Tradegate, Lang & Schwarz, LS Exchange, TTMzero, Düsseldorf, Quotrix Düsseldorf)
 GLBXF (USA) OTCQX International

Management and Directors



 Jack Stoch 	President and CEO - + 40 years of experience P.Geo, Accredited Director	2
 Ian Atkinson 	Director - + 40 years of experience P.Geo, M.Sc., A.K.C., D.I.C. Currently Director Kinross, until 2015 Preside Former senior positions: Hecla, Battle Mount Noranda Group	
 Johannes H.C. Van Hoff 	Director – International Financial Professional Former senior positions – Chairman & Senior Ltd., PVF Pension Funds, Paribas Capital Mar included: Manager, Senior Risk Manager, De Derivations, Managing Director, M&A Arbitra Capital Investments.	r Executive Officer Soros Funds kets, Bankers Trust. Roles eputy Head of Global Equity
 Dianne Stoch 	Director - Accredited Director Retired. Served +30 years as Globex CFO and Previously Senior Analyst, Revenue Planner -	
 Chris Bryan 	Director – Retired Geologist and Mining Ana Previously VP, Director and Portfolio Manage Mining Analyst /Portfolio Manager Caisse De	er Bolton Tremblay
GMX (TSX) – GLBXE (OTCOX Interna	tional) – G1MN (Frankfurt)	Exploration - Diversification - Mining - Royalties 1.8

Diversified Mineral Assets





Numerous Owned Properties and Royalties

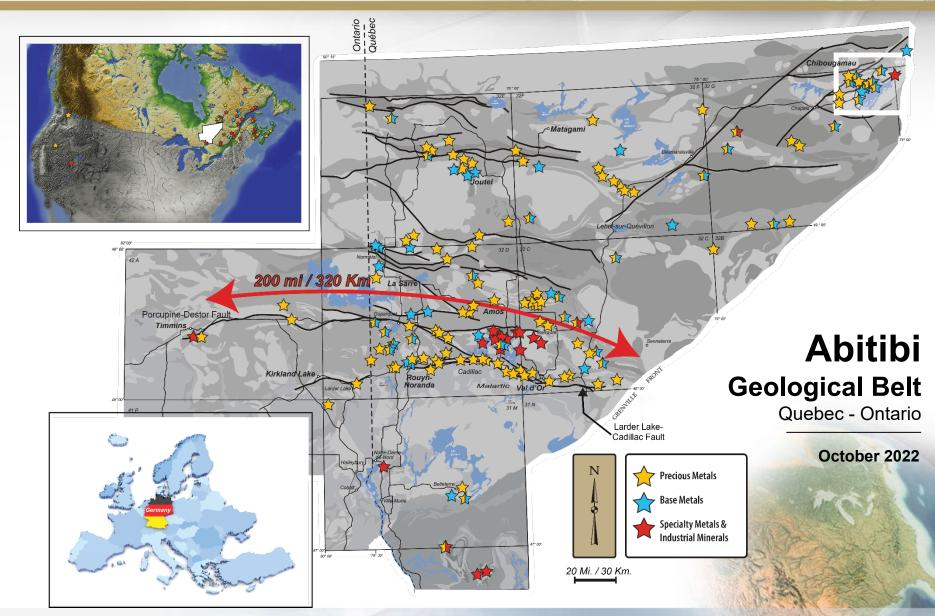
Assets include over 40 Former Mines

217	Projects						
111	Precious MetalsGold, Silver, Platinum, Palladium						
62	Base Metals & PolymetallicCopper, Zinc, Lead, Nickel (Gold, Silver)						
44	 Specialty Metals & Minerals Talc, Iron, Lithium, Beryl, Magnesium Oxide, Manganese, Mica, Molybdenum, Rare Earths, Titanium, Silica, Bismuth, Pyrophyllite, Vanadium, Antimony, Feldspar, Cobalt, Scandium, Diamond, Uranium, Dolomite 						
89	Royalties						
8	 Active options Cash payments Share payments Exploration & Development expenditures Gross Metal Royalty 						
55	Historical or NI 43-101 Resources						
Note: Sc	me properties have been combined						

Note: Some properties have been combined due to proximity or infill staking

Diversified Mineral Holdings





GMX (TSX) – GLBXF (OTCQX International) – G1MN (Frankfurt)

Globex Property Criteria





GLOBEX MINING PROPERTIES

All GLOBEX properties possess one or more key attributes:

- Historical or NI 43-101 Resource
- Drill intersections of Economic Interest
- Past production
- Mineralized showings or drill targets
 - geophysical, geochemical, geological
- Location on major ore localizing structures or in prolific mining camps
 - ex. Cadillac Break, Porcupine-Destor Break, Noranda, Val d'Or, Joutel, Malartic, Chibougamau and Timmins Mining Camps, etc.

Growth – Examples



Acquiring diversified high potential assets



Francoeur - Arntfield Mines

Francoeur/Arntfield/Lac Fortune Gold Mines



MONTALEMBERT

Very high grade GOLD values at surface in Waswanipi area



DALHOUSIE

Multiple Cu-Ni zones over 6 km strike length



ENERGY PROJECTS

Manganese and Vanadium New Brunswick and Quebec



High grade Rare Earth property in Arizona



DEVIL'S PIKE

Inferred 100,000 oz Gold Resource New Brunswick



SPODUMENE

Multiple lithium projects in Quebec



SCANDIUM

Scandium/Rare Earth Property in Quebec

Production Potential









MEDIUM TERM POTENTIAL

Labyrinth (Russian Kid) Gold Mine, Quebec

Recently purchased by Labyrinth, the gold mine is located west of Rouyn-Noranda. Resource of 570,000 t Measured and Indicated grading 6.32 g/t Au (119,000 oz. Au) and 1,512,400 t Inferred grading 7.4 g/t Au (359,600 oz. Au). 5% GMR on first 25,000 oz. Au, 3% GMR thereafter.

Authier Lithium Royalty (Sayona Mining)

Open pit – Measured, Indicated and Inferred Resource: 17,136,000 t at 1.05% Li_2O . Recently purchased nearby mill and Lithium deposit. 101,921,000 t grading 1.06% Li_2O

Fayolle Gold Deposit, Quebec

Pit Constrained Indicated Resource: 405,600 t grading 5.42 g/t Au Underground Indicated Resource: 300,800 t grading 4.17 g/t Au Calculated using \$1,300 US/oz. Au, 111,010 oz. Au Globex 2% NSR.

Bell Mountain Au, Ag

Eros Resources has been studying putting our Au, Ag deposit in Nevada into production. Globex holds an Advance Royalty and a 3% GMR. Open pit. Heap Leach.

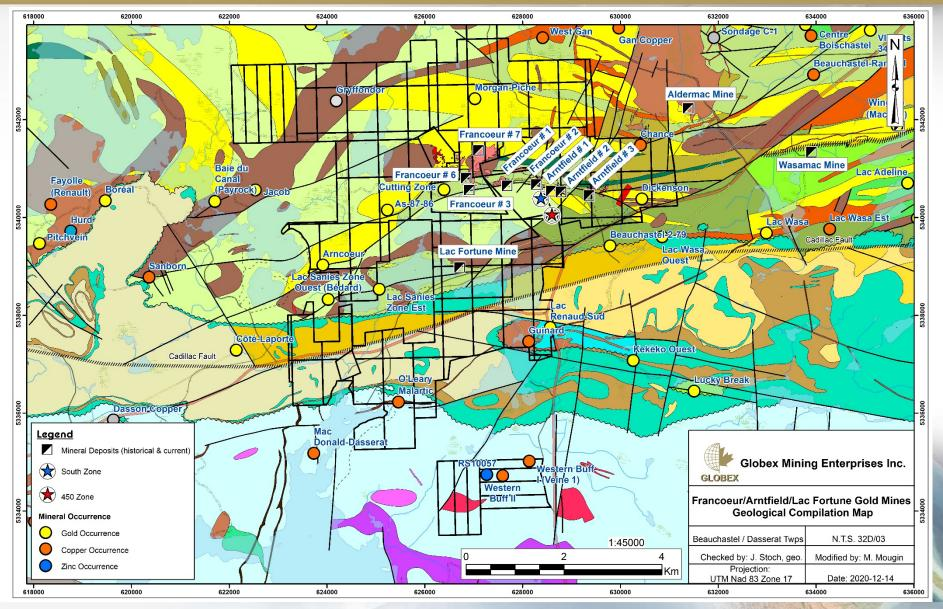
Magusi Cu, Zn, Au, Ag Deposit (Electro Metals and Mining Inc.) Production Scenario completed by third party to Electro Metals and Mining Inc. Road, power, etc. in place. Ramp and portal started. Bulk sample permit in place.

Exploration

- By Globex Mining Enterprises Inc.
- By Renforth, Tres-Or, Quebec Precious Metals, Nyrstar, Eldorado Gold Lamaque, Rogue Resources,
 Cartier Resources Inc., Newfoundland Discovery Corp., Manganese X Energy, Galway Metals, Maple
 Gold, Opawica, EnerSpar Corp., Voyager Metals Inc., Sayona Mining, Pershimex/Dundee Precious
 Metals, Osisko Mining, Falco Resources, Radisson Resources, Eros Resources, Yamana, Wesdome,
 First Energy Metals, Chibougamau Independent Mines, IAMGold, Labyrinth Resources, Orford Mining
 Corporation, Electro Metals and Mining Inc., REEgenerate Ltd, Infini Resources Pty Ltd. etc.

Yamana Gold Inc. Francoeur/Arntfield/Lac Fortune Gold Mines Property Globex Royalty – 2% GMR, Cash Consideration - \$15,000,000

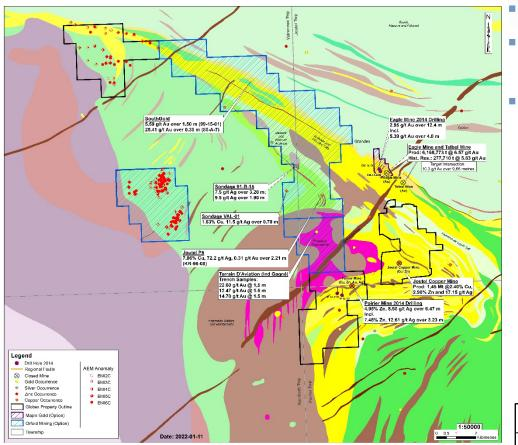




GMX (TSX) - GLBXF (OTCQX International) - G1MN (Frankfurt)

Joutel Compilation Map, Quebec

2 Options – Maple Gold Mines Ltd and Orford Mining Corporation



- Two former Copper, Zinc, Silver Mines (Poirier and Joutel Copper)
 - One Former Gold Mine (Eagle Mine)
- Large exploration package including mines, showings and zones of alteration

Mining Enterprises Inc.

- Known Resources:
- Joutel Mine: 242,800 t at 10.37% Zn
- Poirier Mine:

West & Q Zones – 1,400,863 T @ 1.24% Cu and 9.77% Zn East Lens – 300,000 T @ 8.06% Zn Main Zone – 534,000 T @ 2.5% Cu

- **Eagle Gold Mine:** 277,710 t @ 5.83 g/t Au
- + 11 km of Eagle/Telbel Gold Mines Horizon

Note: All resources are historical and do not conform to current NI 43-101 standards and thus should not be relied upon


GLOBEX MINING ENTERPRISES INC.

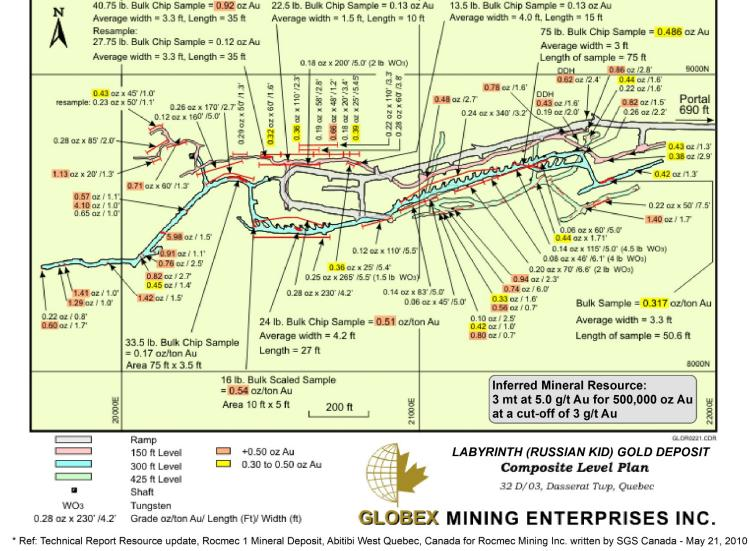
JOUTEL PROJECTS (32E07-08-09-10) Joutel, Poirier, Rainboth and Valrennes Twps, QC

January 2022

Labyrinth (Russian Kid) Gold Property, QC

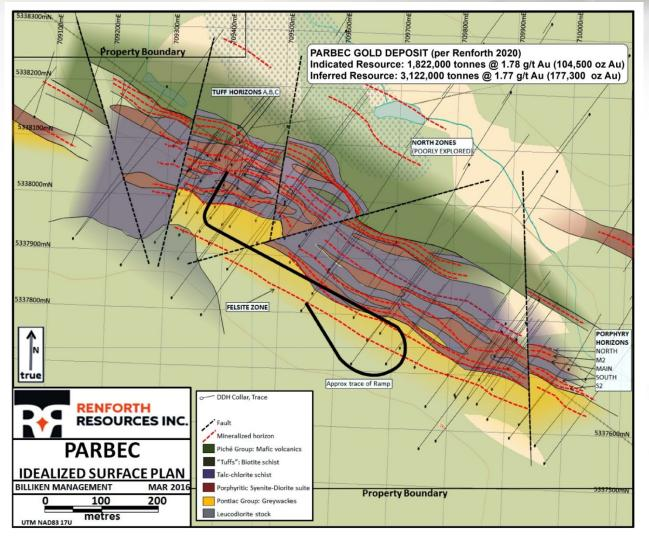
Royalty – 5% GMR on first 25,000 oz Au, 3% GMR thereafter





Parbec Royalty Property Renforth Resources Inc.- 3% GMR Royalty



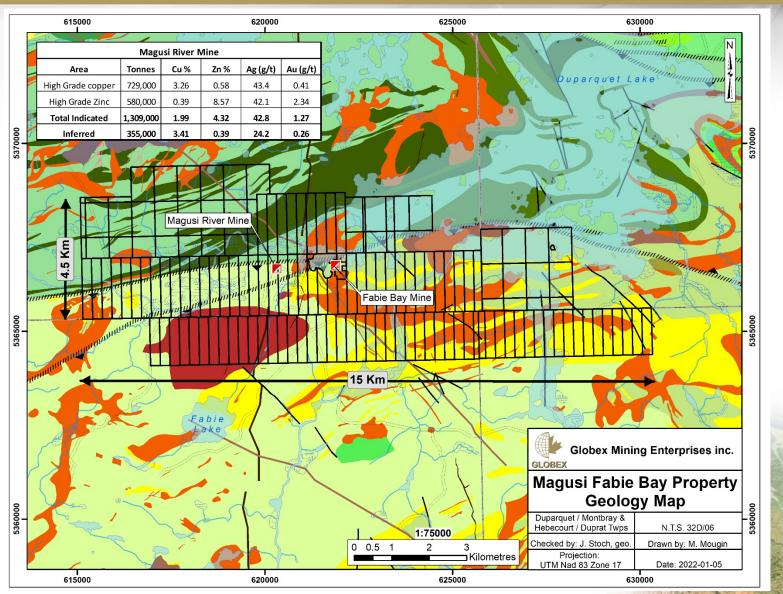


- Located approximately 5 km along strike to the northwest of the large Canadian Malartic Gold Mine
- Underground access via a 580 m ramp
- April 2020 Mineral Resource: 104,500 oz Au Indicated Resource 177,300 oz Au Inferred Resource
- Globex retains 3% GMR

Magusi-Fabie Bay Property, Quebec

Option — Electro Metals and Mining Inc. — Cash \$6,400,000, 7,000,000 Shares, \$12,250,000 Work, 3% GMR ROYALTY

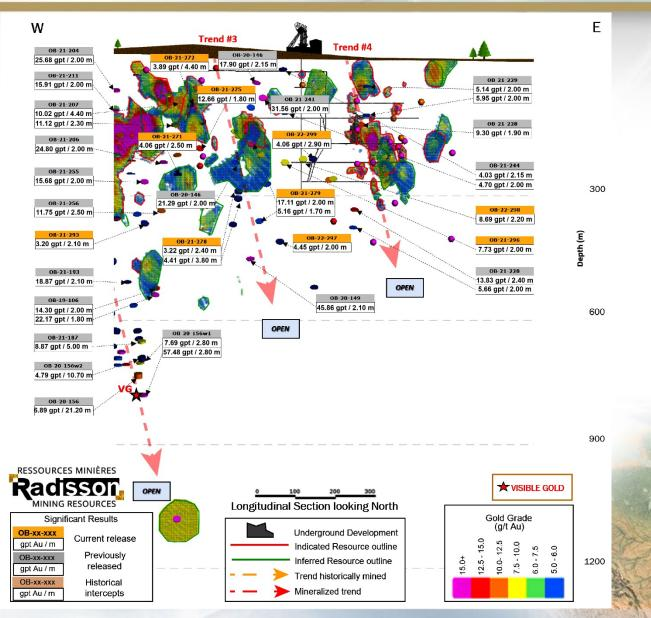




Kewagama – Gold Royalty Project, Quebec

Royalty – 2% NSR: Open to Depth and along Strike





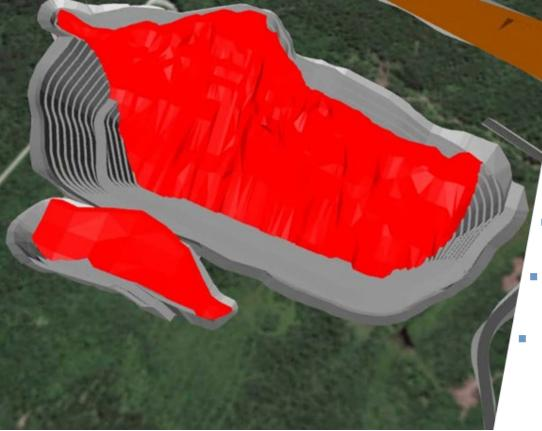
GMX (TSX) – GLBXF (OTCQX International) – G1MN (Frankfurt)

Authier – Lithium Royalty Project, Quebec

Royalty 0.5% GMR + Large shareholding in company holding 1% GMR



Simple, Open-Cut Mining Operation



Sayona Mining Limited Investor Presentation (see disclaimer)

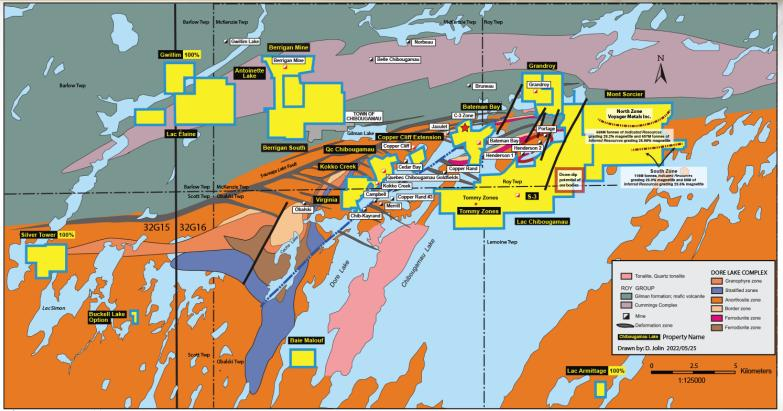
- Measured, Indicated and Inferred resources 17,136,000 t @ 1.05% Li₂O
- Simple mining method
 Truck and shovel operation
- Competitive mining costs
- 6% Li₂O concentrate
- Large, thick tabular body
- Purchased nearby mill and 101,921,000 t deposit grading 1.06% Li₂O

* See March 1, 2022 Sayona Press Release for details.

Globex Royalty and Wholly Owned Assets, Chibougamau, QC

Royalty - Variable 2% to 3% GMR in principal areas





- 5 former copper-gold mines
- 3 extensions of copper-gold mines

Globex Royalty and Wholly Owned Assets, Chibougamau, Quebec

- 2 unmined deposits (1 Cu/Zn and 1 Au/Zn/Ag)
- Mont Sorcier + 1 billion tonnes, iron/ vanadium deposits

North Zone: Inferred Resource: 507Mt grading 25.98% Magnetite Indicated Resource: 559Mt grading 28.2% Magnetite South Zone: Inferred Resource: 88Mt grading 23.5% Magnetite Indicated Resource: 119Mt grading 25.6% Magnetite

Globex Royalty 1% GMR on Iron

Chibougamau Independent Royalty 2% GMR on Iron and Vanadium

- Numerous drill-ready targets
- Globex Royalty 2-3% GMR (other than Mont Sorcier)

Historical Production 47.6 Million Tons Copper & Gold

Exploration – Diversification – Mining – Royalties | 21

Chibougamau Area Royalty Property, Quebec



Significant Gold Intersections Within Previous Drilling Surface diamond drill holes Berrigan Property 32G16

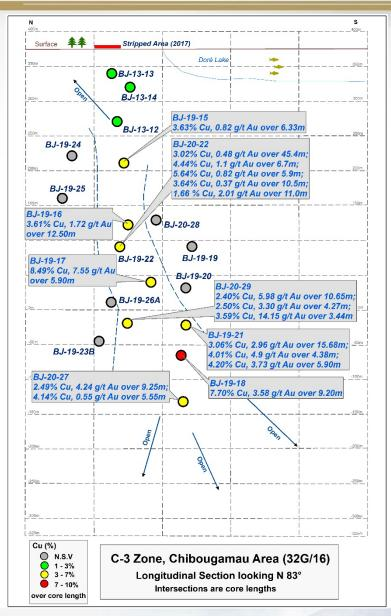
Hole #	From	То	Interval	% Zn	% Cu	Au g/t	Ag g/t	Hole #	From	То	Interval	% Zn	% Cu	Au g/t	Ag g/t
A-005	131.4 m	140.2 m	8.8 m	5.70%		6.96 g/t		U-02	44.9 m	45.6 m	0.7 m	2.95%		17.81 g/t	89.74 g/t
A-010	97.3 m	105.2 m	7.9 m	4.43%		4.94 g/t	25.36 g/t		90.4 m	91.4 m	1.0 m	13.80%		26.72 g/t	58.91 g/t
A-016	18.9 m	21.2 m	2.3 m	1.51%		6.43 g/t			95.8 m	108.7 m	12.9 m	5.75%		3.11 g/t	15.17 g/t
	76.2 m	77.7 m	1.5 m	3.45%		8.91 g/t		U-03	8.2 m	16.6 m	8.4 m	13.09%		6.98 g/t	20.71 g/t
A-061	91.6 m	100.6 m	9.0 m	3.76%	0.16%	3.00 g/t	17.24 g/t		49.4 m	64.0 m	14.4 m	8.69%		3.41 g/t	17.49 g/t
	107.1 m	115.7 m	8.6 m	6.15%	0.17%	8.14 g/t	39.70 g/t	U-04	17.4 m	19.7 m	2.3 m	12.77%		4.60 g/t	14.65 g/t
A-062	59.3 m	61.1 m	1.8 m	6.92%		4.62 g/t	17.14 g/t		85.9 m	86.6 m	0.7 m	7.05%		37.68 g/t	78.09 g/t
A-063	113.7 m	114.3 m	0.6 m	17.55%		49.23 g/t	404.64 g/t	U-09	71.8 m	75.8 m	4.0 m	2.32%		4.32 g/t	12.43 g/t
	129.4 m	132.8 m	3.4 m	8.86%		8.88 g/t	68.16 g/t	SU-23	2.8 m	10.6 m	7.8 m	3.98%		3.33 g/t	20.54 g/t
	138.9 m	141.5 m	2.6 m	4.69%		4.04 g/t	11.14 g/t	SU-52	0.0 m	5.0 m	5.0 m	3.88%		3.01 g/t	19.82 g/t
A-065	121.6 m	125.7 m	4.6 m	7.67%		6.08 g/t	21.56 g/t	SU-59	0.0 m	4.1 m	4.1 m	5.40%		3.51 g/t	31.04 g/t
	139.8 m	144.5 m	4.7 m	2.80%		3.55 g/t	7.64 g/t	TA-87-27	31.1 m	32.3 m	1.2 m	5.60%		17.98 g/t	37.33 g/t
	164.7 m	167.2 m	2.5 m	3.13%		6.95 g/t	15.44 g/t	TA-87-40	81.1 m	83.5 m	2.4 m	10.05%		2.96 g/t	50.05 g/t
A-066	100.6 m	101.8 m	1.2 m	22.90%		36.65 g/t	39.73 g/t		91.4 m	94.2 m	2.8 m	10.82%		3.23 g/t	19.19 g/t
	159.8 m	168.8 m	9.0 m	6.26%		5.19 g/t	19.60 g/t	TA-90-50	65.5 m	70.1 m	4.6 m	4.12%		6.78 g/t	10.12 g/t
A-070	157.1 m	158.2 m	1.1 m	16.75%		10.96 g/t			84.6 m	87.5 m	2.9 m	3.90%		3.20 g/t	
A-072	188.7 m	190.9 m	2.2 m	5.08%		3.13 g/t			95.5 m	106.7 m	11.2 m	10.39%	0.10%	2.54 g/t	19.26 g/t
A-073	144.8 m	145.1 m	0.3 m	27.90%		32.88 g/t			114.0 m	129.5 m	15.5 m	6.57%	0.10%	8.05 g/t	23.58 g/t
A-076	126.3 m	129.8 m	3.5 m	11.07%		3.02 g/t		TA-90-51	197.4 m	200.0 m	2.6 m	5.39%	0.21%	3.52 g/t	20.10 g/t
A-083	94.3 m	96.3 m	2.0 m	4.45%		3.79 g/t	10.34 g/t	TA-90-52	201.2 m	203.3 m	2.1 m	5.21%		5.70 g/t	11.60 g/t
	119.4 m	132.6 m	13.2 m	4.99%		2.88 g/t	15.91 g/t	TA-90-56	81.0 m	84.4 m	3.4 m	5.75%		4.06 g/t	
A-084	130.3 m	142.8 m	12.5 m	4.58%		5.10 g/t	17.18 g/t		164.4 m	166.9 m	2.5 m	5.23%		6.18 g/t	
A-086	50.9 m	52.1 m	1.2 m	7.00%		15.07 g/t	59.60 g/t		215.7 m	219.6 m	3.9 m	6.74%		3.95 g/t	
A-103	56.4 m	59.4 m	3.0 m	5.84%		11.61 g/t		TLT-09	247.4 m	249.7 m	2.3 m			4.28 g/t	
												Contraction of the	Nr.16	Contraction of the second	S. A. A. S. Carlos

Globex: 3% Gross Metal Royalty

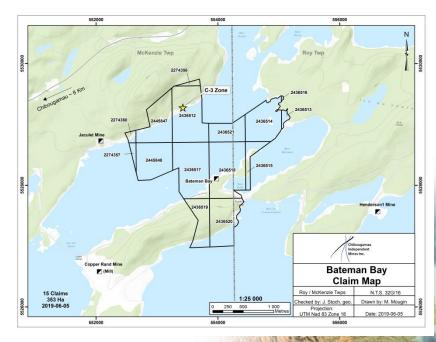
C-3 Copper/Gold Zone (Bateman Bay)

McKenzie & Roy Townships, Quebec (NTS 32G/16), Royalty - 3% GMR





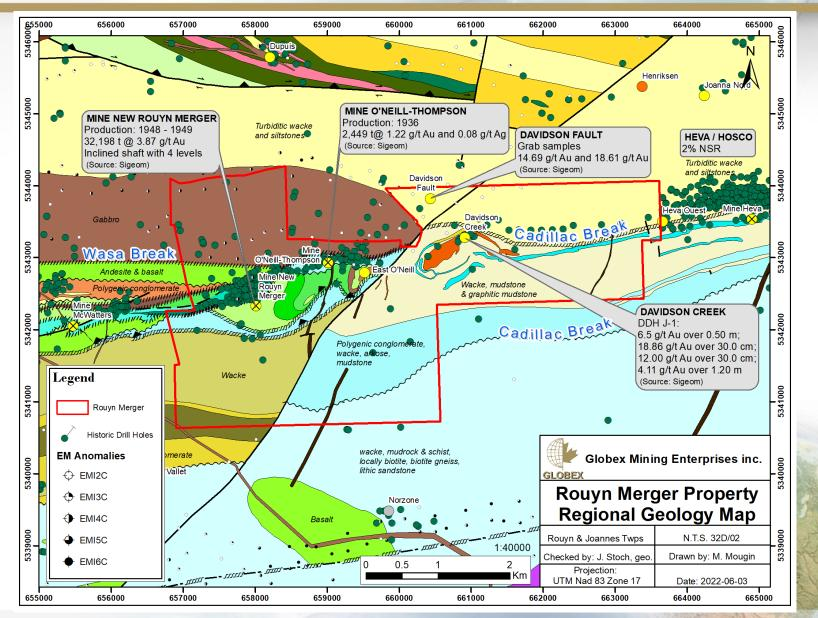
- Chibougamau Mining District
- Intercepted from surface to 450m (±1,500 ft) vertical
- High grade copper and gold (some silver and cobalt)
- Open to depth and along strike (both directions)
- Easily accessible by road and near the Town of Chibougamau
- Globex: 3% Gross Metal Royalty



Rouyn Merger Gold Property, Quebec

Crews Currently Active on Property





GMX (TSX) - GLBXF (OTCQX International) - G1MN (Frankfurt)

Montalembert Project, Quebec

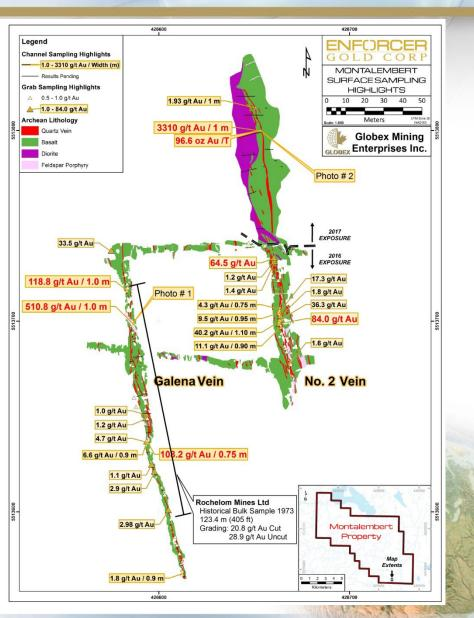
100% Owned- 7396 hectares





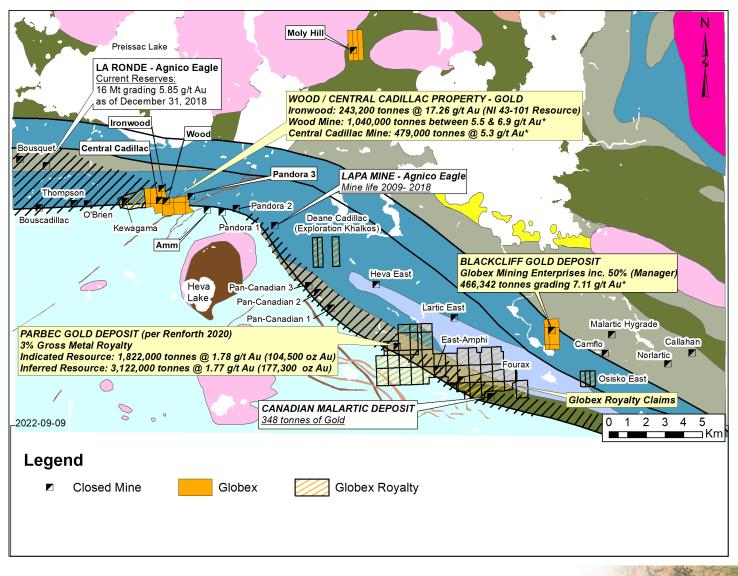






Cadillac-Malartic Mining Camp, Quebec



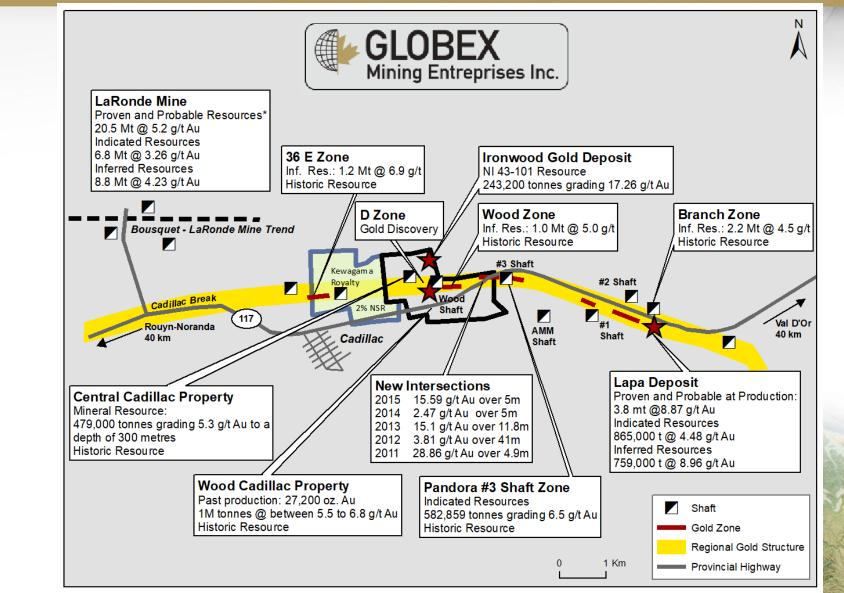


* Historic resources have not been verified by Globex's geologists and should not be relied upon.

Cadillac Gold Camp, Quebec

2% NSR on Kewagama Gold Mine



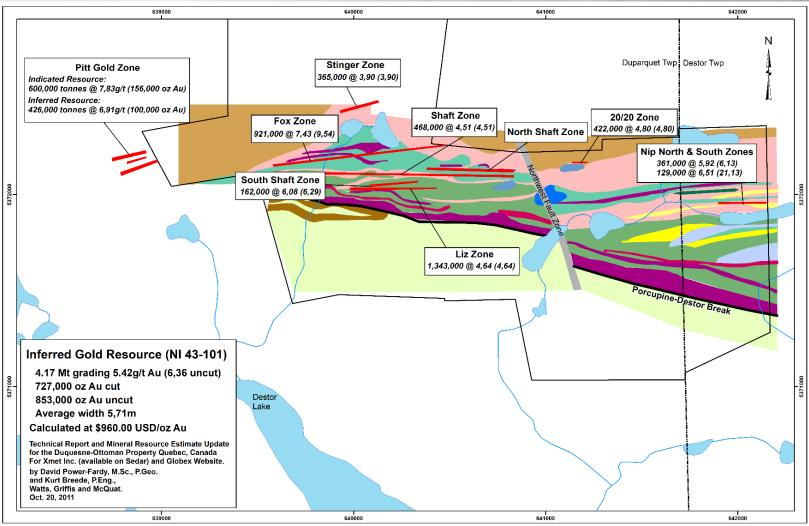


*Ref. Agnico Eagle Mines

Duquesne West, Quebec (50% Interest)

Option – Emperor Metals – Cash \$10M, 15M Shares, \$12M Work over 5 years, 3% GMR





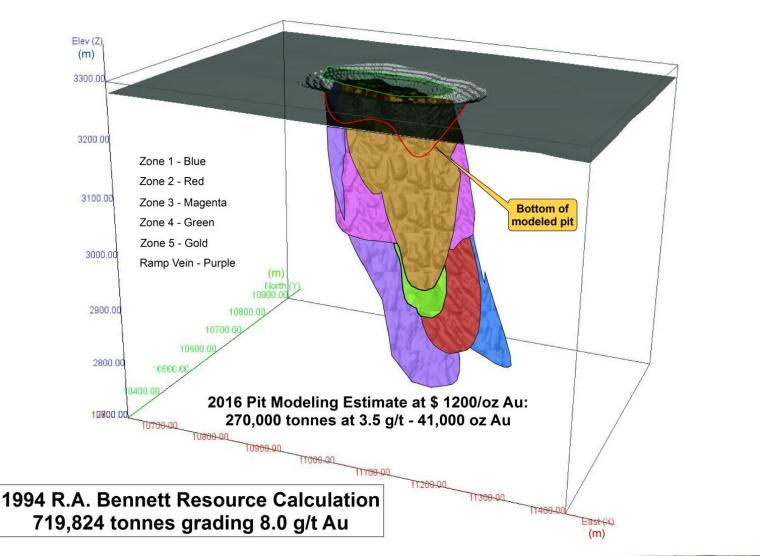
Multiple gold zones adjoining and related to the Porcupine Destor Break

Many gold zones open to depth

Ramp Project – Whittle Pit Design 2016 – 5 Zone

Large Property- 100% owned



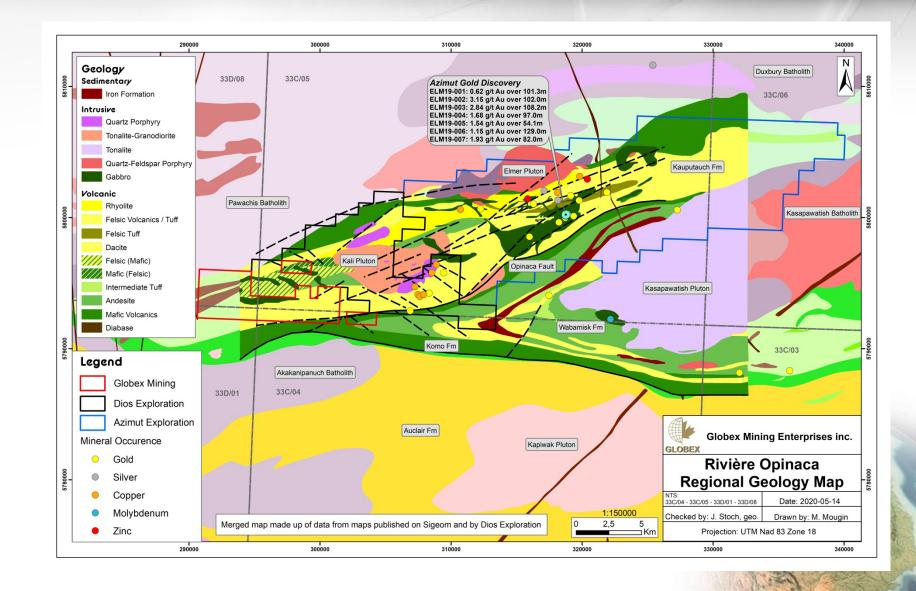


Source: RJK Exploration Ltd. 2016. Historical Non NI 43-101 Resources

Rivière Opinaca Property James Bay area, Quebec



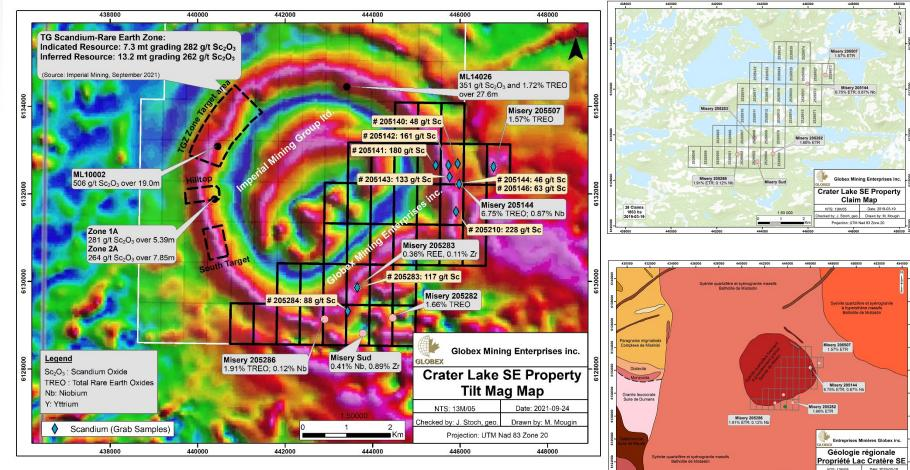
Large Property – 100% owned



Crater Lake Scandium/Rare Earth Property

NTS 13M/05, Quebec: Globex Controls Half of the Ore Bearing Unit





Scandium Property

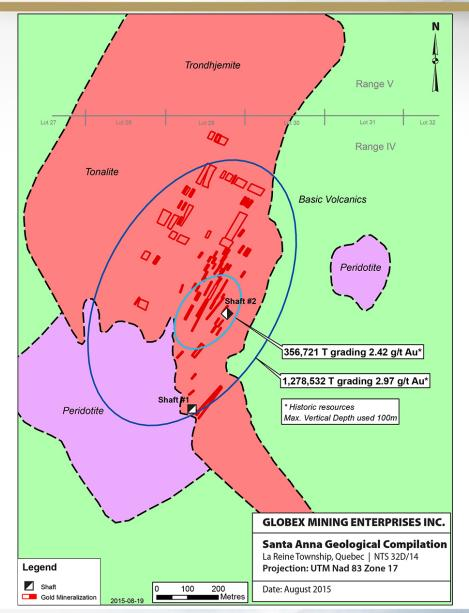
Used in aluminium alloys in the automotive, aerospace, fuel-cell industries and sports equipment.

Facilitates welding of aluminium, eliminating rivets.

Santa Anna Property, Quebec

New Interpretation of Gold Zone Dip and Plunge

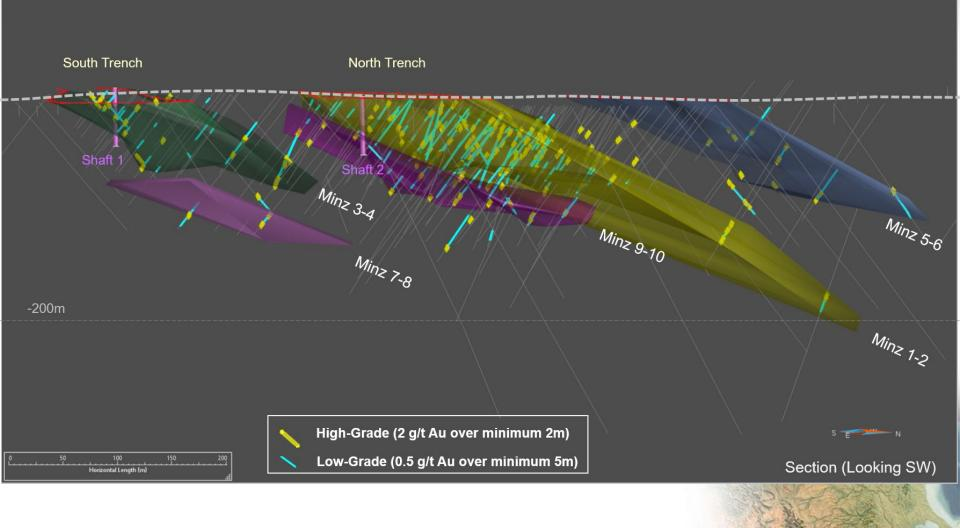




- Surface exposed gold in silica rich zones
- Potential open pit?
- Potential fluxing ore?
- Accessible by paved and gravel, all season roads
- Minimal strip ratio
- Coarse free gold



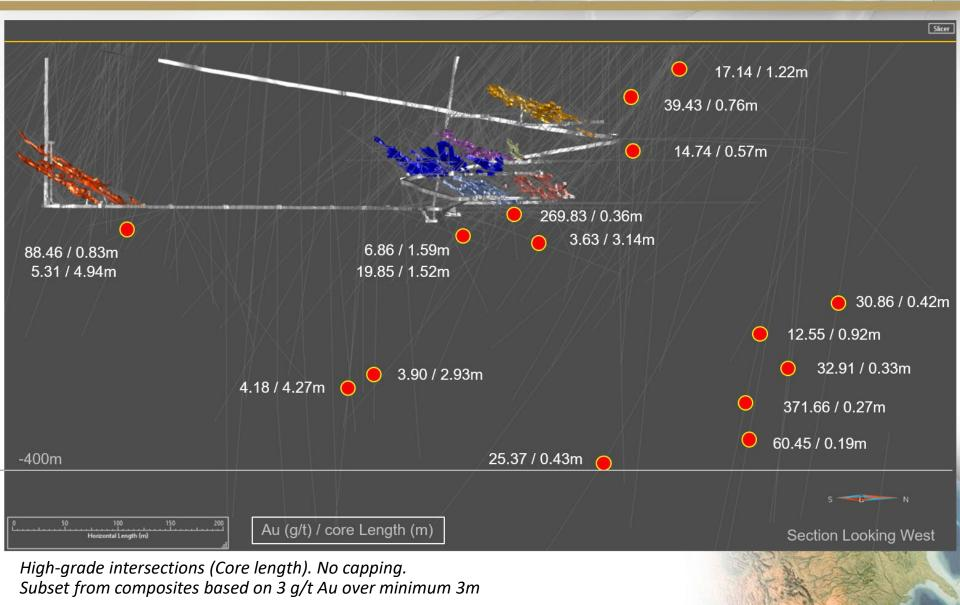
Slicer



Wrightbar Gold Property, Quebec

Numerous Gold Intersections Outside Workings



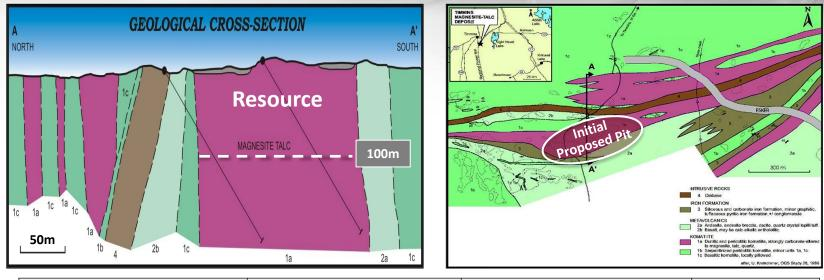


GMX (TSX) - GLBXF (OTCQX International) - G1MN (Frankfurt)

Timmins Talc-Magnesite Project, Ontario

World Class – 100% Owned





Resource Category	Tonnage (t)	Magnesite (%)	Talc (%)
Indicated	12,728,000	52.1	35.4
Inferred	18,778,000	53.1	31.7

NI 43-101 resources

- Open-pittable deposit
- Simple separation metallurgy
- No environmental negatives (Arsenic, asbestos, etc.)
- High quality (brightness) talc targeting highest value market niches – Plastics, cosmetics, etc.

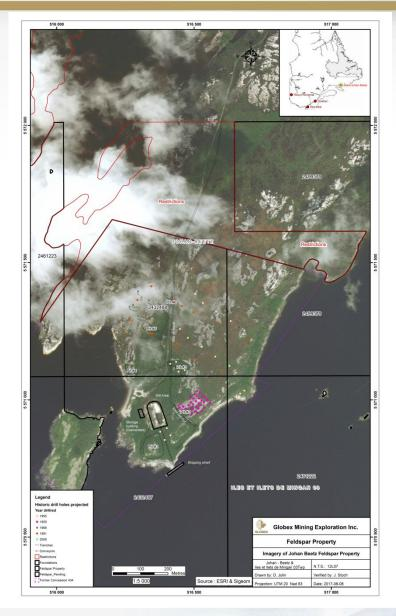
 Near Timmins, Ontario (Skilled labour, transport, energy, etc)

- Saleable secondary product MgO
- Targeting Wallboard Market among others
- Long mine life (+100 years)
- Mining Lease in place

GMX (TSX) - GLBXF (OTCQX International) - G1MN (Frankfurt)

Feldspar Property, Johan Beetz, Quebec





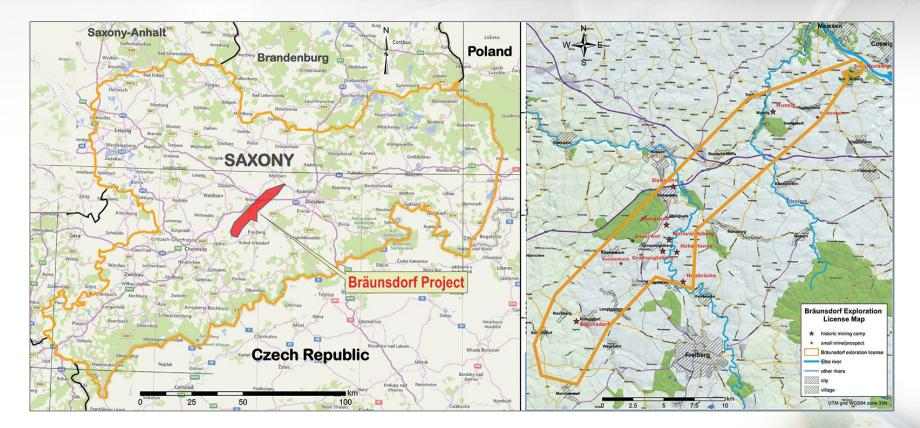
- Globex's Holdings
 - ✓ 2.5 % Gross Metal Royalty
- Potassic Feldspar
 - ✓ Large historical resource
 - ✓ Projected NA demand by 2020 is 250,000 tonnes
 - ✓ Imported from Europe
- <u>Principal Uses</u>
 ✓ Ceramics
 ✓ Tempered Glass

EnerSpar Corp - TSXV :ENER FSE : 5E0

Bräunsdorf Silver Project, Germany

Option: Excellon Resources Inc. – Currently Exploring

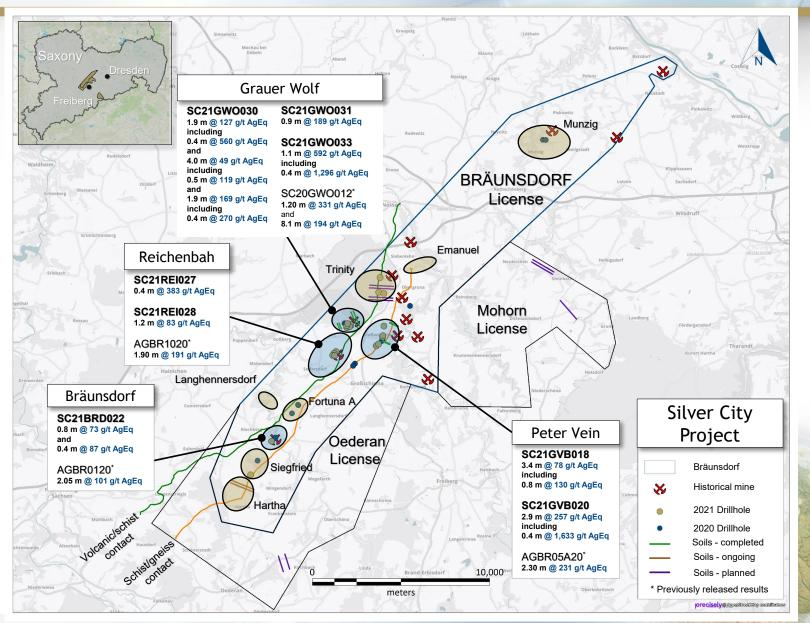




Approximately US \$500,000,000 of historic SILVER production 750 Years of Intermittent Production No Modern Exploration Under Option to Excellon Resources Inc.

Bräunsdorf Silver Project - Mineralization **GLOE**





Unique Investment Opportunity





Principal Exploration Office

Focus On The Value

- FEW SHARES outstanding and history of minimal stock dilution
- **EXPERIENCED**, fiscally prudent management
- INCOME from Royalties and Options
- WE OWN our property interests and exploration assets (offices, core facility, vehicles, core library, etc.)
- NO DEBT, funds available for exploration
- LOW Political Risk
 - Based in North America QC, ON, NS, NB, Nev., Wash. and Saxony Germany

SPECIALIZED, Experienced Board of Directors

- 3 senior geologists
- 1 mining accountant
- 1 senior finance professional







Thank You

Danke Merci

Meegwetch

www.globexmining.com

+ GLOBEX