



A Mineral Property Bank

Exploration – Diversification – Mining – Royalties

TSX: GMX - OTCQX: GLBXF - FSE: G1MN

October 2021



Except for historical information, this presentation may contain certain "forward-looking statements". These statements may involve a number of known and unknown risks and uncertainties and other factors that may cause the actual results, level of activity and performance to be materially different from the expectations and projections of Globex.

No assurance can be given that any events anticipated by the forward-looking information will transpire or occur, or if any of them do so, what benefits Globex will derive from them.

A detailed discussion of the risk factors relating to Globex is available in Globex's Annual Information Form, available at www.sedar.com and at the Corporation's web site at www.globexmining.com.

References to reserves or resources if NI 43-101 or JORC conformable will be indicated as such. If not so indicated, they are historical and have not been verified by Globex's professional staff and should not be relied upon.





ON THE



GMX (TSX) - GLBXF (OTCQX International) - G1MN (Frankfurt)

Business Model





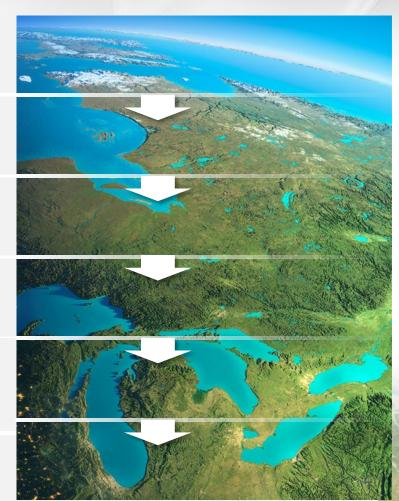
Diversified

- Low political risk focused in Eastern Canada, Germany and the U.S.A.
- Options, Sales, Joint Ventures and Royalties
- Over \$25,000,000 cash and marketable securities, no debt

Business Model

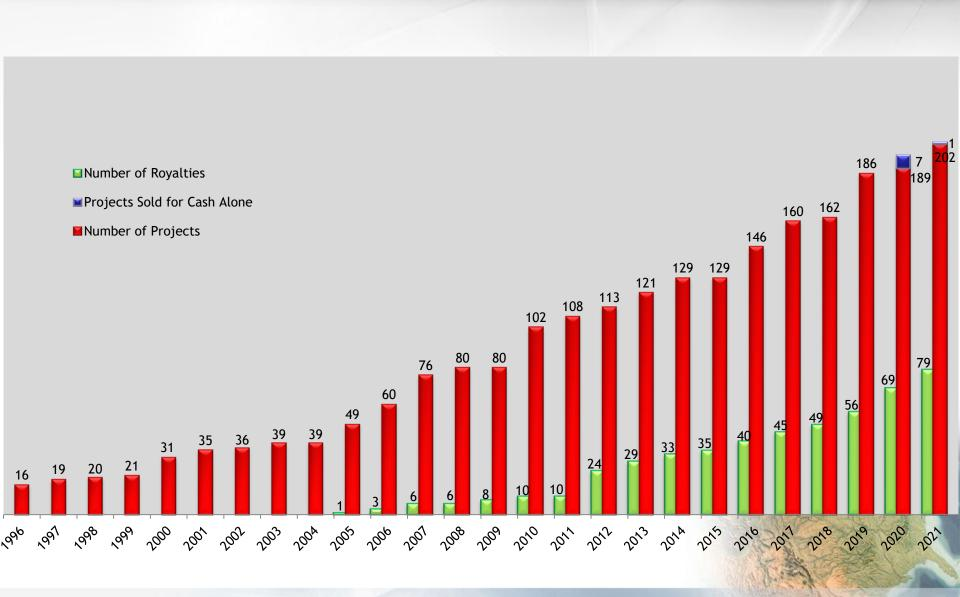


- Mineral Property Bank/Incubator
- Specializing in acquisitions
- Asset upgrading through exploration and intellectual input
- Revenue through Options, Sales and Royalties
- Income = less share dilution, increased exploration expenditure, less shareholder risk, avoiding debt
- Increased property portfolio value



Total Number of Project & Royalty Acquisitions By Year





Globex Current Profile



55,417,817



GLOBEX – THE BASICS

History of Minimal Share Dilution

- # Shares Issued (no rollbacks)
 - Shares, Fully Diluted 58,107,817
- 11.03% owned by Management
- Professional board and management
 - 3 senior geologists, 1 mining accountant and 1 senior finance professional)
- Listings

 GMX (Canada) Toronto Stock Exchange
 G1MN (Germany) Frankfurt Stock Exchange (Frankfurt, Stuttgart, Berlin, Munich, Tradegate, Lang & Schwarz, LS Exchange, TTMzero, Düsseldorf, Quotrix Düsseldorf)
 GLBXF (USA) OTCQX International

Management and Directors



 Jack Stoch 	President and CEO - + 40 years of experier P.Geo, Accredited Director	nce
 Ian Atkinson 	Director - + 40 years of experience P.Geo, M.Sc., A.K.C., D.I.C. Currently Director Kinross, until 2015 Pres Former senior positions: Hecla, Battle Mo Noranda Group	
 Johannes H.C. Van Hoff 	Director – International Financial Profession Former senior positions – Chairman & Sen Ltd., PVF Pension Funds, Paribas Capital M included: Manager, Senior Risk Manager, Derivations, Managing Director, M&A Arb Capital Investments.	nior Executive Officer Soros Funds Iarkets, Bankers Trust. Roles Deputy Head of Global Equity
 Dianne Stoch 	Director - Accredited Director Retired. Served +30 years as Globex CFO a Previously Senior Analyst, Revenue Planne	
 Chris Bryan 	Director – Retired Geologist and Mining A Previously VP, Director and Portfolio Man Mining Analyst /Portfolio Manager Caisse	ager Bolton Tremblay
GMX (TSX) – GLBXF (OTCOX Interna	ational) – G1MN (Frankfurt)	Exploration – Diversification – Mining – Royalties 18

Diversified Mineral Assets





Numerous Owned Properties and Royalties

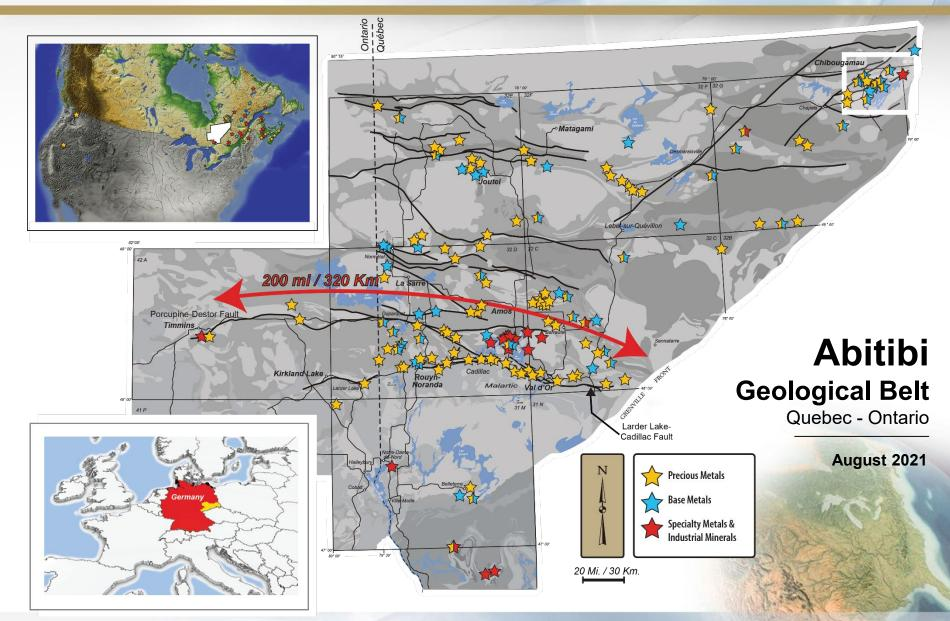
Assets include over 40 Former Mines

202	Projects					
104	Precious MetalsGold, Silver, Platinum, Palladium					
61	Base Metals & PolymetallicCopper, Zinc, Lead, Nickel (Gold, Silver)					
37	 Specialty Metals & Minerals Talc, Iron, Lithium, Beryl, Magnesium Oxide, Manganese, Mica, Molybdenum, Rare Earths, Titanium, Silica, Bismuth, Pyrophyllite, Vanadium, Antimony, Feldspar, Cobalt, Scandium, Diamond 					
79	Royalties					
5	 Active options Cash payments Share payments Exploration & Development expenditures Gross Metal Royalty 					
54	Historical or NI 43-101 Resources					

Note: Some properties have been combined due to proximity or infill staking

Diversified Mineral Holdings





GMX (TSX) – GLBXF (OTCQX International) – G1MN (Frankfurt)

Globex Property Criteria





GLOBEX MINING PROPERTIES

All GLOBEX properties possess one or more key attributes:

- Historical or NI 43-101 Resource
- Drill intersections of Economic Interest
- Past production
- Mineralized showings or drill targets
 - geophysical, geochemical, geological
- Location on major ore localizing structures or in prolific mining camps
 - ex. Cadillac Break, Porcupine-Destor Break, Noranda, Val d'Or, Joutel, Malartic, Chibougamau and Timmins Mining Camps, etc.

Growth – Examples



Acquiring diversified high potential assets



Francoeur - Arntfield Mines

Francoeur/Arntfield/Lac Fortune Gold Mines



MONTALEMBERT

Very high grade GOLD values at surface in Waswanipi area



DALHOUSIE

Multiple Cu-Ni zones over 6 km strike length



ENERGY PROJECTS

Manganese and Vanadium New Brunswick and Quebec



TURNER FALLS

High grade Rare Earth property



DEVIL'S PIKE

Inferred 100,000 oz Gold Resource New Brunswick



SPODUMENE

Four lithium projects in Quebec



SCANDIUM

Scandium/Rare Earth Property in Quebec

Production Potential









MEDIUM TERM POTENTIAL

Rocmec1 (Russian Kid) Gold Mine, Quebec

Recently purchased by Orminex, the gold mine is located west of Rouyn-Noranda. Resource of 570,000 t Measured and Indicated grading 6.32 g/t Au (119,000 oz. Au) and 1,512,400 t Inferred grading 7.4 g/t Au (359,600 oz. Au). 5% GMR on first 25,000 oz. Au, 3% GMR thereafter.

Authier Lithium Royalty (Sayona Mining)

Definitive Feasibility Study done. Initial Mine Life +14 years outlined, IRR 33%, +31,000 m drilled, resource 20.94 Mt. Potential projected approval 2022-2023? Recently purchased nearby mill.

Fayolle Gold Deposit, Quebec

Pit Constrained Indicated Resource: 405,600 t grading 5.42 g/t Au Underground Indicated Resource: 300,800 t grading 4.17 g/t Au Calculated using \$1,300 US/oz. Au, 111,010 oz. Au Potential production approval 2022, Globex 2% NSR.

Bell Mountain Au, Ag

Eros Resources has been studying putting our Au, Ag deposit in Nevada into production. Globex holds an Advance Royalty and a 3% GMR. Open pit. Heap Leach. Construction may start in 2022-2023?

Magusi Cu, Zn, Au, Ag Deposit

Production Scenario completed by third party.

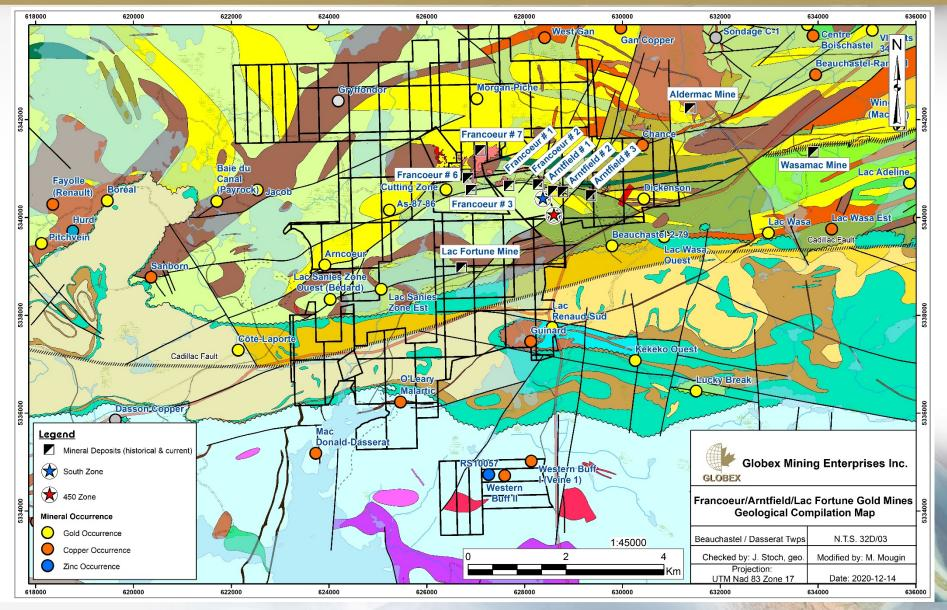
Road, power, etc. in place. Ramp and portal started. Bulk sample permit in place.

Exploration

- By Globex Mining Enterprises Inc.
- By Renforth, Tres-Or, Quebec Precious Metals, Nyrstar, Eldorado Gold Lamaque, Rogue Resources, O3 Resources, Great Thunder, Manganese X Energy, Galway Metals, Opawica, EnerSpar Corp., Voyager Metals Inc., Sayona Mining, Pershimex/Dundee Precious Metals, Osisko Mining, Falco Resources, Radisson Resources, Eros Resources, Yamana, Wesdome, First Energy Metals, Chibougamau Independent Mines, IAMGold, Orminex, etc.

Francoeur/Arntfield/Lac Fortune Gold Mines Property

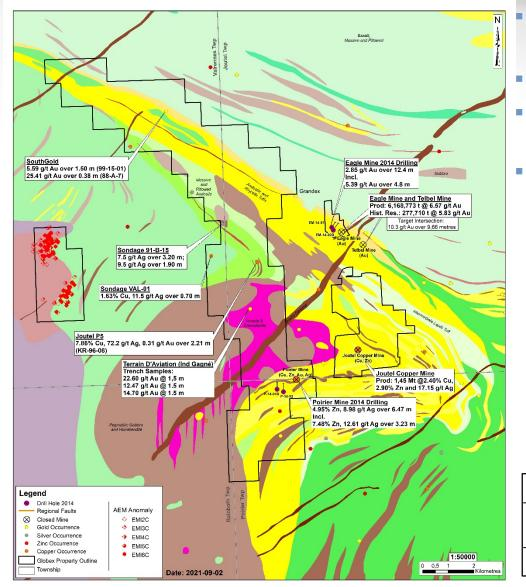




GMX (TSX) - GLBXF (OTCQX International) - G1MN (Frankfurt)

Joutel Compilation Map, Quebec





- Two former Copper, Zinc, Silver Mines (Poirier and Joutel Copper)
- One Former Gold Mine (Eagle Mine)
- Large exploration package including mines, showings and zones of alteration
- Known Resources:
 - Joutel Mine: 242,800 t at 10.37% Zn
 - Poirier Mine:

West & Q Zones – 1,400,863 T @ 1.24% Cu and 9.77% Zn East Lens – 300,000 T @ 8.06% Zn Main Zone – 534,000 T @ 2.5% Cu

- Eagle Gold Mine: 277,710 t @ 5.83 g/t Au
- + 11 km of Eagle/Telbel Gold Mines Horizon

Note: All resources are historical and do not conform to current NI 43-101 standards and thus should not be relied upon

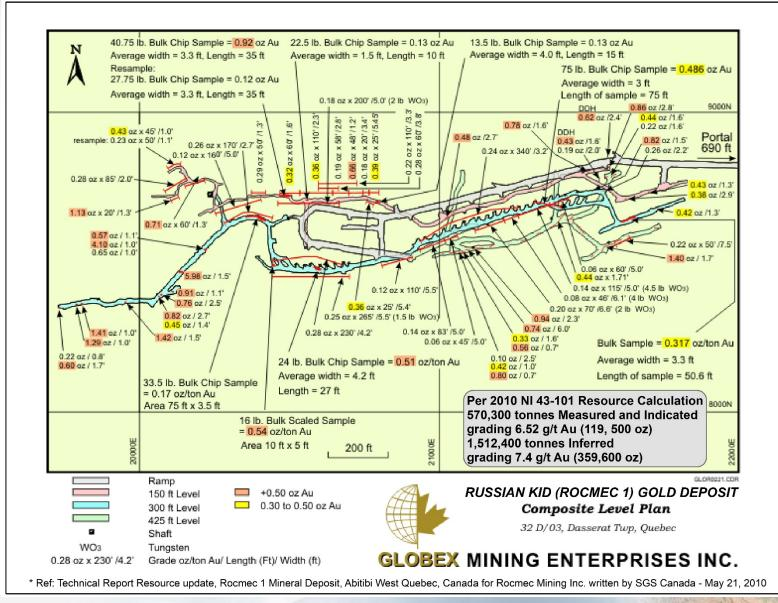
GLOBEX MINING ENTERPRISES INC.

JOUTEL PROJECTS (32E07-08-09-10) Joutel, Poirier, Rainboth and Valrennes Twps, QC

August 2021

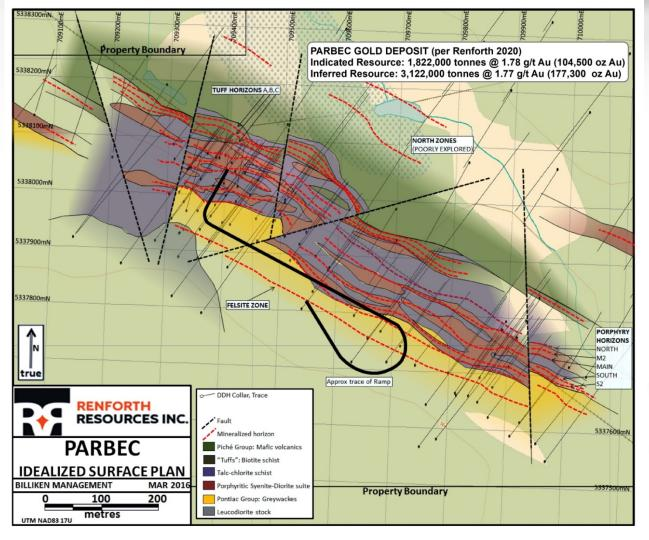
Russian Kid Property, Quebec





Parbec Royalty Property Renforth Resources Inc.

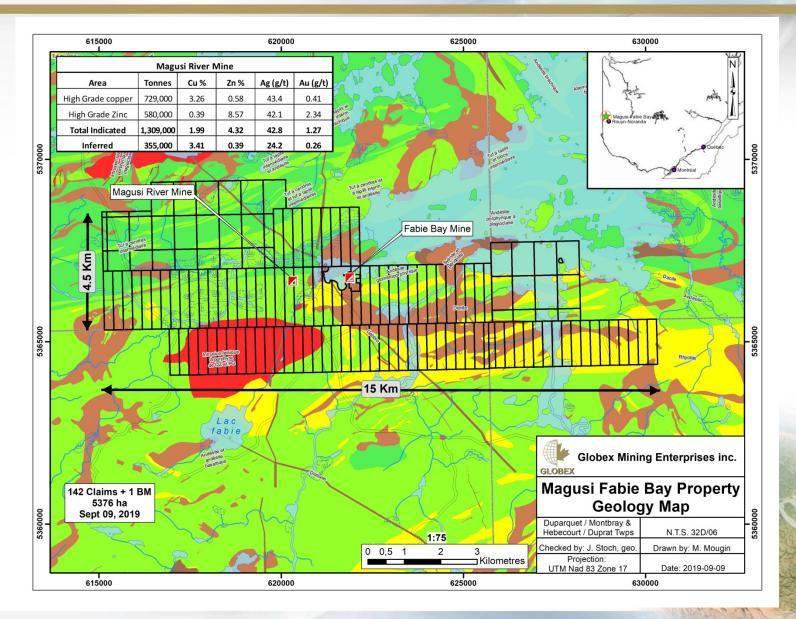




- Located approximately 5 km along strike to the Northwest of the large Canadian Malartic Gold Mine
- Underground access via a 580 m ramp
- April 2020 Mineral Resource: 104,500 oz Au Indicated Resource 177,300 oz Au Inferred Resource
- Globex retains 3% GMR

Magusi-Fabie Bay Property, Quebec

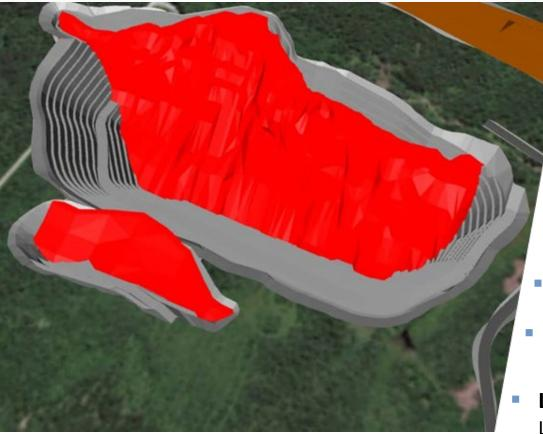




Authier – Lithium Royalty Project, Quebec



Simple, Open-Cut Mining Operation

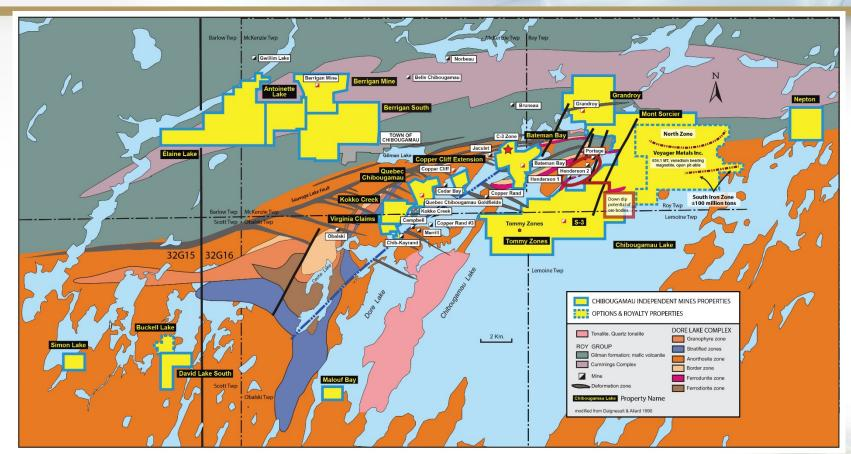


Sayona Mining Limited Investor Presentation (see disclaimer)

- Measured, Indicated and Inferred resources
 20,940,000 t @ 1.01% Li₂0
- Simple mining method
 Truck and shovel operation
- Competitive mining costs
 CAD \$460 /tonne
 US \$675 /tonne Sale Price
- Low development capex of \$89.9 M
- Life of mine 14 years
 115,000 t/yr 6% Li₂0 concentrate
- Large, thick tabular body LOM waste to ore ratio 6.95:1
- Purchased nearby mill

Chibougamau Area Royalty Property, Quebec 🥢 GL





- 5 former copper-gold mines
- 3 extensions of copper-gold mines
- 2 unmined deposits (1 Cu/Zn and 1 Au/Zn/Ag)
- Mont Sorcier + 1 billion tonnes, iron/ vanadium deposits

 $\label{eq:source: 953.7Mt grading 32.8\% Magnetite, 64\% Fe, 0.6\% V_2O_5 \\ \mbox{Indicated Resource 113.5Mt grading 30.9\% Magnetite, 65.3\% Fe, 0.6\% % V_2O_5 \\ \mbox{Globex Royalty 1% GMR on Iron} \\ \mbox{Chibougamau Independent Royalty 2% GMR on Iron and Vanadium} \\ \end{tabular}$

- Numerous drill-ready targets
- Globex Royalty 3% GMR (other than Mont Sorcier)

GMX (TSX) – GLBXF (OTCQX International) – G1MN (Frankfurt)

Historical Production 47.6 Million Tons Copper & Gold

Exploration – Diversification – Mining – Royalties | 20

Chibougamau Area Royalty Property, Quebec



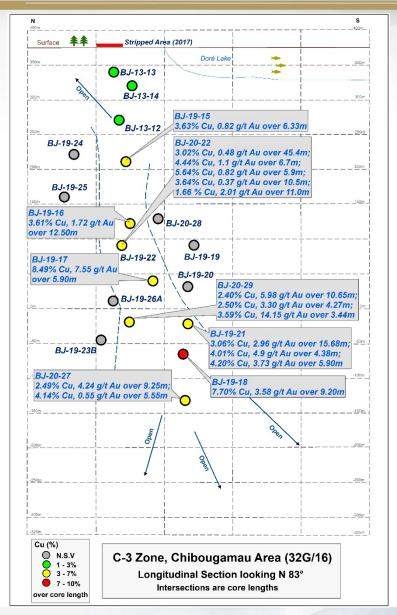
Significant Gold Intersections Within Previous Drilling Surface diamond drill holes Berrigan Property 32G16

Hole #	From	То	Interval	% Zn	% Cu	Au g/t	Ag g/t	Hole #	From	То	Interval	% Zn	% Cu	Au g/t	Ag g/t
A-005	131.4 m	140.2 m	8.8 m	5.70%		6.96 g/t		U-02	44.9 m	45.6 m	0.7 m	2.95%		17.81 g/t	89.74 g/t
A-010	97.3 m	105.2 m	7.9 m	4.43%		4.94 g/t	25.36 g/t		90.4 m	91.4 m	1.0 m	13.80%		26.72 g/t	58.91 g/t
A-016	18.9 m	21.2 m	2.3 m	1.51%		6.43 g/t			95.8 m	108.7 m	12.9 m	5.75%		3.11 g/t	15.17 g/t
	76.2 m	77.7 m	1.5 m	3.45%		8.91 g/t		U-03	8.2 m	16.6 m	8.4 m	13.09%		6.98 g/t	20.71 g/t
A-061	91.6 m	100.6 m	9.0 m	3.76%	0.16%	3.00 g/t	17.24 g/t		49.4 m	64.0 m	14.4 m	8.69%		3.41 g/t	17.49 g/t
	107.1 m	115.7 m	8.6 m	6.15%	0.17%	8.14 g/t	39.70 g/t	U-04	17.4 m	19.7 m	2.3 m	12.77%		4.60 g/t	14.65 g/t
A-062	59.3 m	61.1 m	1.8 m	6.92%		4.62 g/t	17.14 g/t		85.9 m	86.6 m	0.7 m	7.05%		37.68 g/t	78.09 g/t
A-063	113.7 m	114.3 m	0.6 m	17.55%		49.23 g/t	404.64 g/t	U-09	71.8 m	75.8 m	4.0 m	2.32%		4.32 g/t	12.43 g/t
	129.4 m	132.8 m	3.4 m	8.86%		8.88 g/t	68.16 g/t	SU-23	2.8 m	10.6 m	7.8 m	3.98%		3.33 g/t	20.54 g/t
	138.9 m	141.5 m	2.6 m	4.69%		4.04 g/t	11.14 g/t	SU-52	0.0 m	5.0 m	5.0 m	3.88%		3.01 g/t	19.82 g/t
A-065	121.6 m	125.7 m	4.6 m	7.67%		6.08 g/t	21.56 g/t	SU-59	0.0 m	4.1 m	4.1 m	5.40%		3.51 g/t	31.04 g/t
	139.8 m	144.5 m	4.7 m	2.80%		3.55 g/t	7.64 g/t	TA-87-27	31.1 m	32.3 m	1.2 m	5.60%		17.98 g/t	37.33 g/t
	164.7 m	167.2 m	2.5 m	3.13%		6.95 g/t	15.44 g/t	TA-87-40	81.1 m	83.5 m	2.4 m	10.05%		2.96 g/t	50.05 g/t
A-066	100.6 m	101.8 m	1.2 m	22.90%		36.65 g/t	39.73 g/t		91.4 m	94.2 m	2.8 m	10.82%		3.23 g/t	19.19 g/t
	159.8 m	168.8 m	9.0 m	6.26%		5.19 g/t	19.60 g/t	TA-90-50	65.5 m	70.1 m	4.6 m	4.12%		6.78 g/t	10.12 g/t
A-070	157.1 m	158.2 m	1.1 m	16.75%		10.96 g/t			84.6 m	87.5 m	2.9 m	3.90%		3.20 g/t	
A-072	188.7 m	190.9 m	2.2 m	5.08%		3.13 g/t			95.5 m	106.7 m	11.2 m	10.39%	0.10%	2.54 g/t	19.26 g/t
A-073	144.8 m	145.1 m	0.3 m	27.90%		32.88 g/t			114.0 m	129.5 m	15.5 m	6.57%	0.10%	8.05 g/t	23.58 g/t
A-076	126.3 m	129.8 m	3.5 m	11.07%		3.02 g/t		TA-90-51	197.4 m	200.0 m	2.6 m	5.39%	0.21%	3.52 g/t	20.10 g/t
A-083	94.3 m	96.3 m	2.0 m	4.45%		3.79 g/t	10.34 g/t	TA-90-52	201.2 m	203.3 m	2.1 m	5.21%		5.70 g/t	11.60 g/t
	119.4 m	132.6 m	13.2 m	4.99%		2.88 g/t	15.91 g/t	TA-90-56	81.0 m	84.4 m	3.4 m	5.75%		4.06 g/t	
A-084	130.3 m	142.8 m	12.5 m	4.58%		5.10 g/t	17.18 g/t		164.4 m	166.9 m	2.5 m	5.23%		6.18 g/t	
A-086	50.9 m	52.1 m	1.2 m	7.00%		15.07 g/t	59.60 g/t		215.7 m	219.6 m	3.9 m	6.74%		3.95 g/t	
A-103	56.4 m	59.4 m	3.0 m	5.84%		11.61 g/t		TLT-09	247.4 m	249.7 m	2.3 m			4.28 g/t	

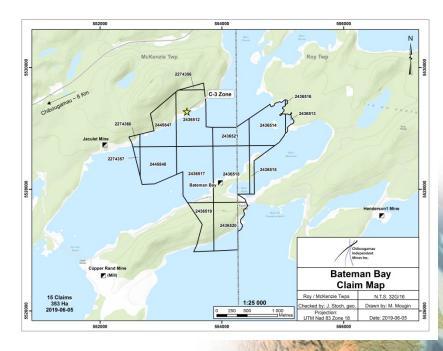
C-3 Copper/Gold Zone (Bateman Bay)

McKenzie & Roy Townships, Quebec (NTS 32G/16)



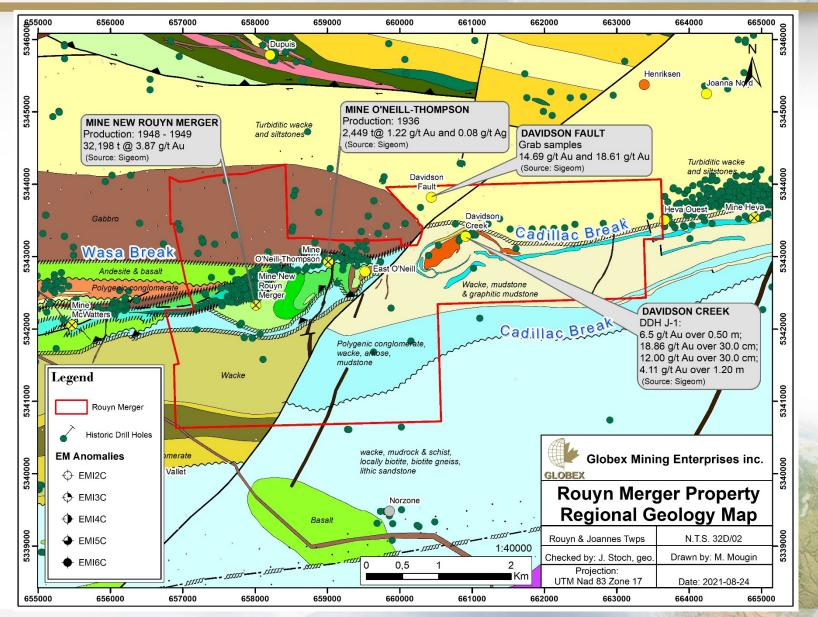


- Chibougamau Mining District
- Intercepted from surface to 450m (±1,500 ft) vertical
- High grade copper and gold (some silver and cobalt)
- Open to depth and along strike (both directions)
- Easily accessible by road and near the Town of Chibougamau



Rouyn Merger Property, Quebec





GMX (TSX) - GLBXF (OTCQX International) - G1MN (Frankfurt)

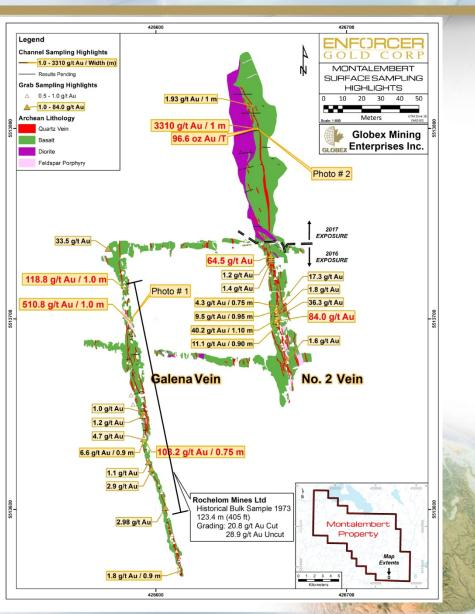
Montalembert Project, Quebec





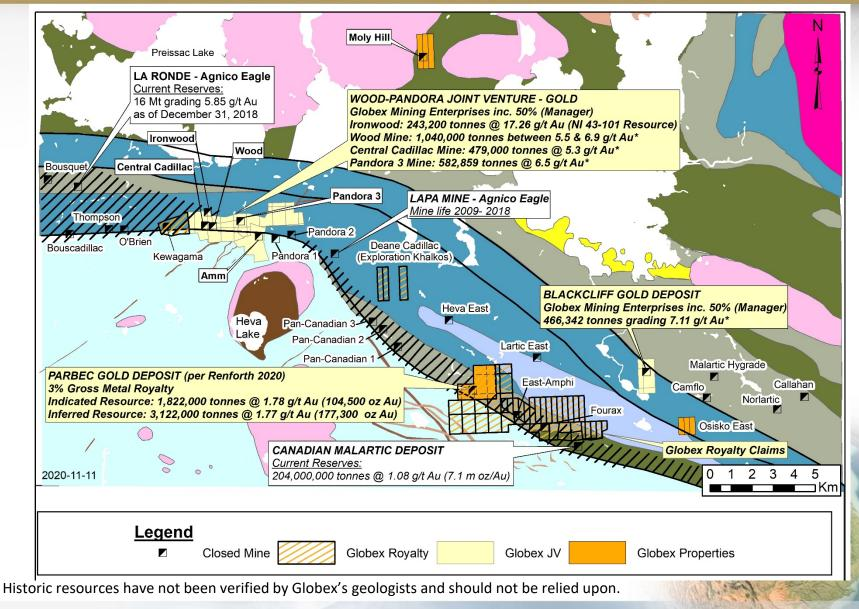
Photo # 2





Cadillac-Malartic Mining Camp, Quebec



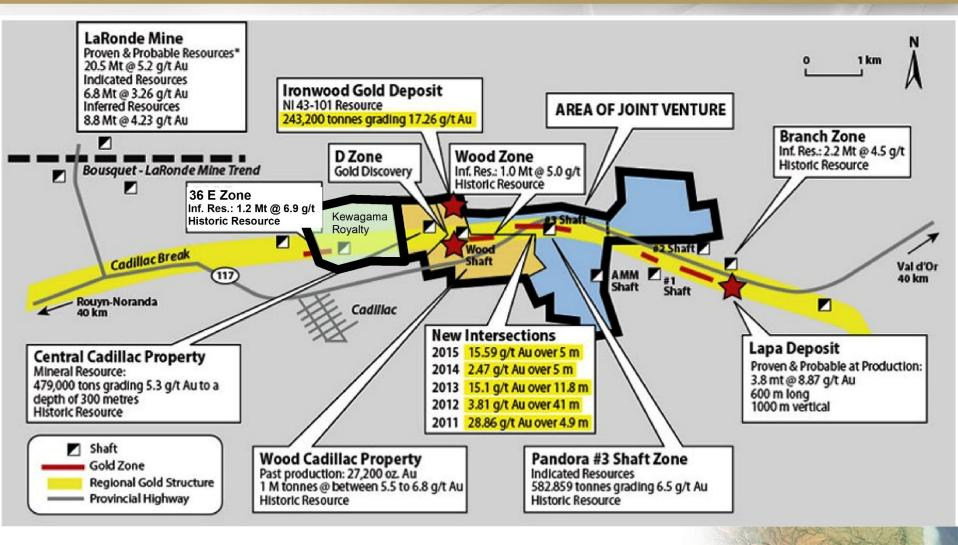


*

Cadillac Gold Camp, Quebec

(Wood-Pandora Joint Venture)

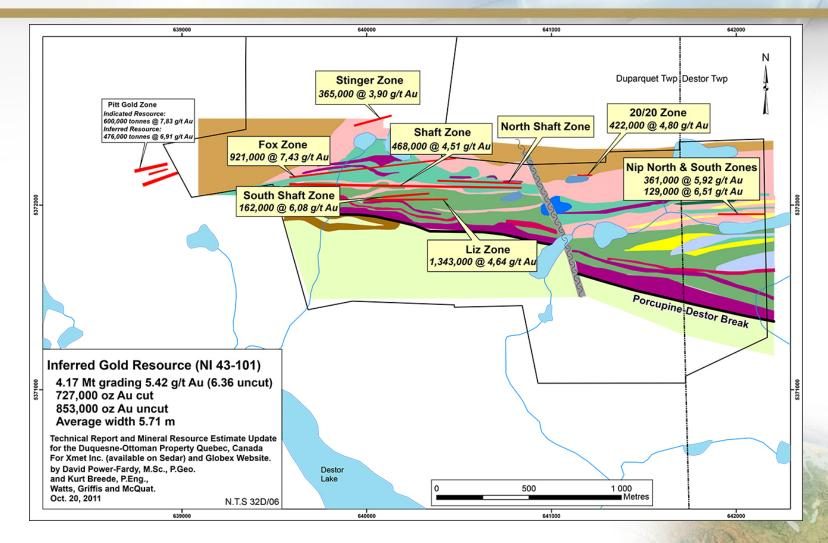




*Ref. Agnico Eagle Mines

Duquesne West, Quebec (50%)

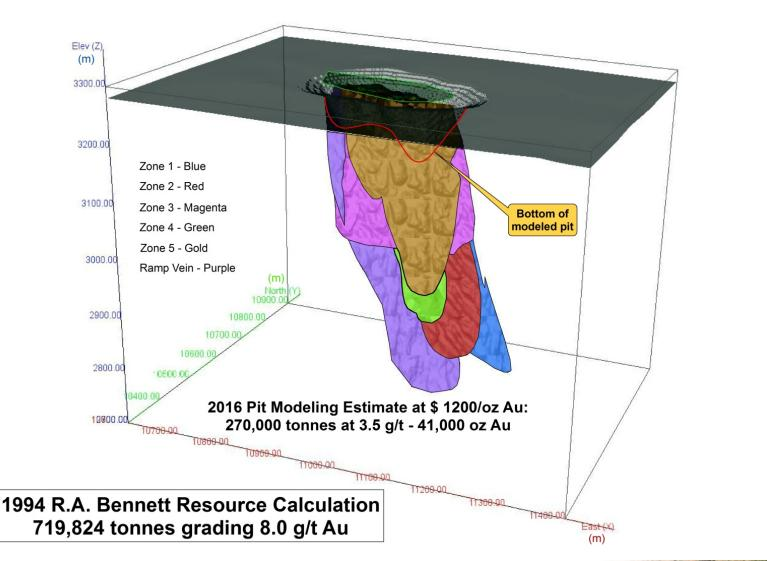




- Multiple gold zones adjoining and related to the Porcupine Destor Break
- Many gold zones open to depth

Ramp Project – Whittle Pit Design 2016 – 5 Zone

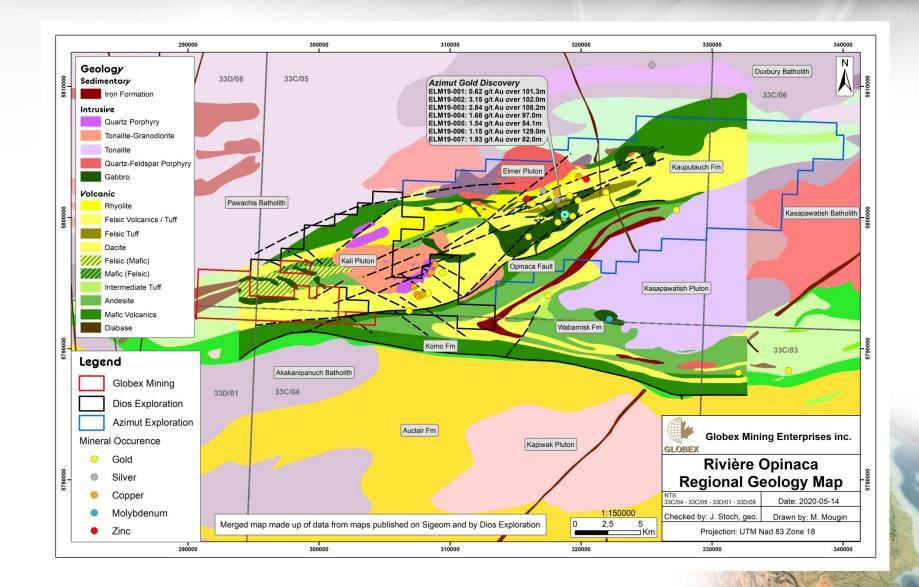




Source: RJK Exploration Ltd. 2016. Historical Non NI 43-101 Resources

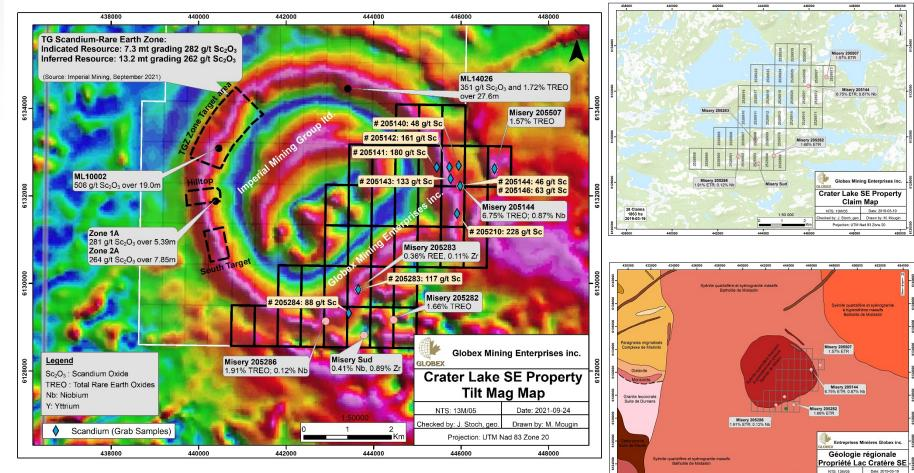
Rivière Opinaca Property Baie James, Quebec





Crater Lake Property NTS 13M/05, Quebec





Scandium Property

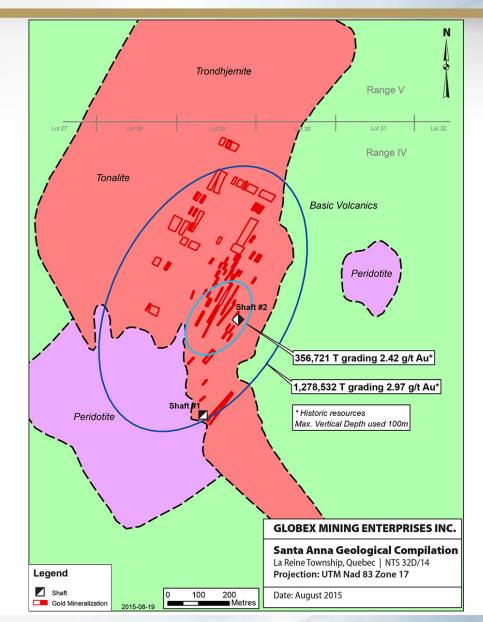
Used in aluminium alloys in the automotive, aerospace, fuel-cell industries and sports equipment.

Facilitates welding of aluminium, eliminating rivets.

ié nar I. Rioux, céo. Dessiné par: M

Santa Anna Property, Quebec



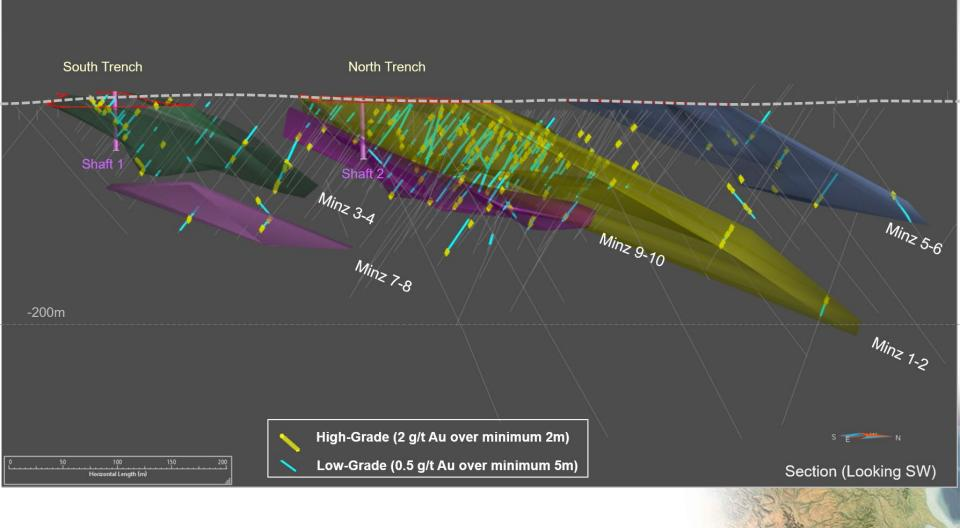


- Surface exposed gold in high silica zones
- Potential open pit?
- Potential fluxing ore?
- Accessible by paved and gravel, all season roads
- Minimal strip ratio
- Coarse free gold

Santa Anna Property High grade & low grade mineralization

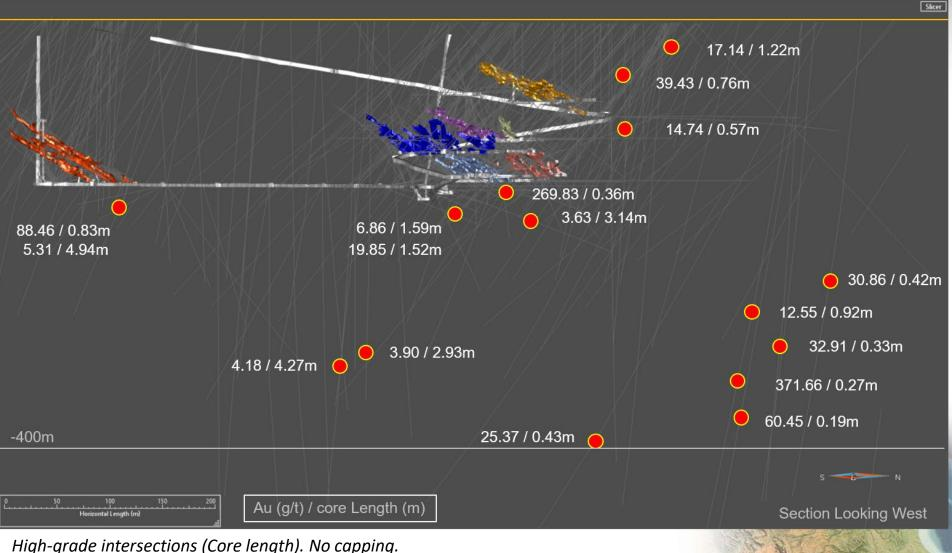


Slicer



Wrightbar Property, Quebec High grade composites – Open at depth

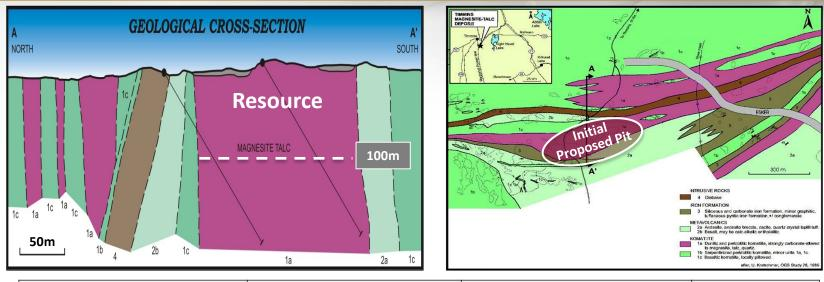




Subset from composites based on 3 g/t Au over minimum 3m

Timmins Talc-Magnesite Project, Ontario





Resource Category	Tonnage (t)	Magnesite (%)	Talc (%)
Indicated	12,728,000	52.1	35.4
Inferred	18,778,000	53.1	31.7

NI 43-101 resources

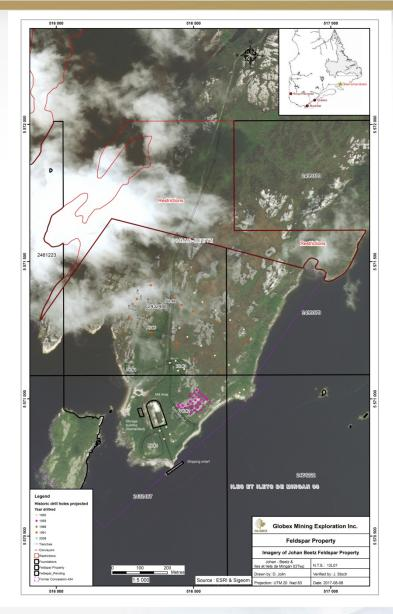
- Open-pittable deposit
- Simple separation metallurgy
- No environmental negatives (Arsenic, asbestos, etc.)
- High quality (brightness) talc targeting highest value market niches – Plastics, cosmetics, etc.

 Near Timmins, Ontario (Skilled labour, transport, energy, etc)

- Saleable secondary product MgO
- Targeting Wallboard Market among others
- Long mine life (+100 years)
- Mining Lease in place

Feldspar Property, Johan Beetz, Quebec



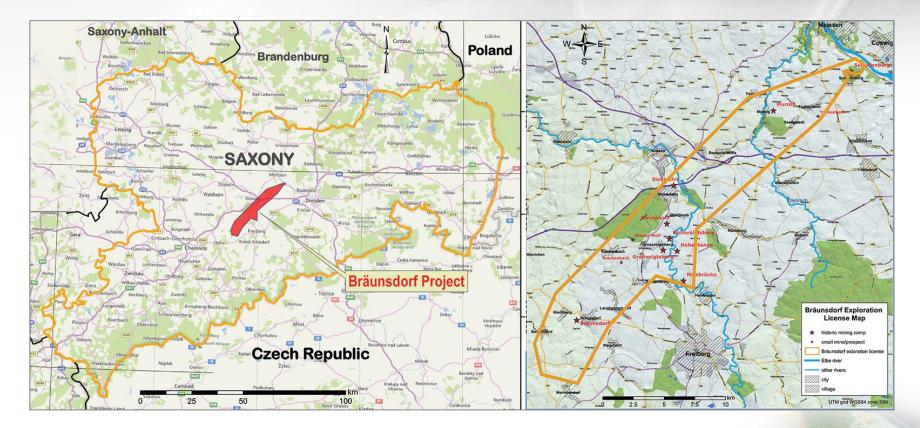


- Globex's Holdings
 - ✓ 2.5 % Gross Metal Royalty
- Potassic Feldspar
 - ✓ Large historical resource
 - ✓ Projected NA demand by 2020 is 250,000 tonnes
 - ✓ Imported from Europe
- Principal Uses
 ✓ Ceramics
 ✓ Tempered Glass

EnerSpar Corp - TSXV :ENER FSE : 5E0

Bräunsdorf Silver Project, Germany





Approximately US \$500,000,000 of historic SILVER production 750 Years of Intermittent Production No Modern Exploration Under Option to Excellon Resources Inc.

Unique Investment Opportunity





Principal Exploration Office

Focus On The Value

- FEW SHARES outstanding and history of minimal stock dilution
- **EXPERIENCED**, fiscally prudent management
- INCOME from Royalties and Options
- WE OWN our property interests and exploration assets (offices, core facility, vehicles, core library, etc.)
- **NO DEBT**, funds available for exploration
- LOW Political Risk
 - Based in North America QC, ON, NS, NB, Nev., Tenn., Wash. and Saxony Germany

SPECIALIZED, Experienced Board of Directors

- 3 senior geologists
- 1 mining accountant
- 1 senior finance professional







Thank You

Danke Merci

Meegwetch

www.globexmining.com

+ GLOBEX