



A Mineral Property Bank

Exploration – Diversification – Mining – Royalties

TSX: GMX - OTCQX: GLBXF - FSE: G1MN

May 2021

Forward-Looking Statements



Except for historical information, this presentation may contain certain "forward-looking statements". These statements may involve a number of known and unknown risks and uncertainties and other factors that may cause the actual results, level of activity and performance to be materially different from the expectations and projections of Globex.

No assurance can be given that any events anticipated by the forward-looking information will transpire or occur, or if any of them do so, what benefits Globex will derive from them.

A detailed discussion of the risk factors relating to Globex is available in Globex's Annual Information Form, available at www.sedar.com and at the Corporation's web site at www.globexmining.com.

References to reserves or resources if NI 43-101 or JORC conformable will be indicated as such. If not so indicated, they are historical and have not been verified by Globex's professional staff and should not be relied upon.





ON THE



Business Model



BASE METALS (POLYMETALLIC)


Copper • Zinc • Lead, Nickel • (Gold • Silver)

PRECIOUS METALS

Gold • Silver • Platinum Palladium

SPECIALTY METALS & MINERALS

Manganese • Rare Earths Antimony • Iron • Feldspar **Titanium • Lithium • Talc** MgO • Molybdenum Bismuth • Silica • Cobalt Scandium



PROPERTY ROYALTIES SALES & OPTIONS

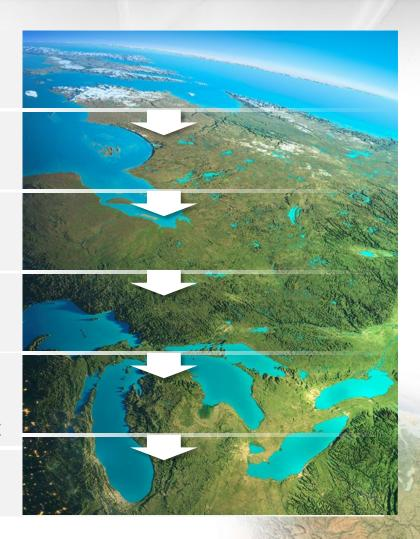
Gold • Silver • Copper Zinc • Lithium • Silica Manganese • Feldspar

- Diversified
- Low political risk focused in Eastern Canada, Germany and the U.S.A.
- Revenue from Royalties, Options and Joint **Ventures**
- No debt

Business Model

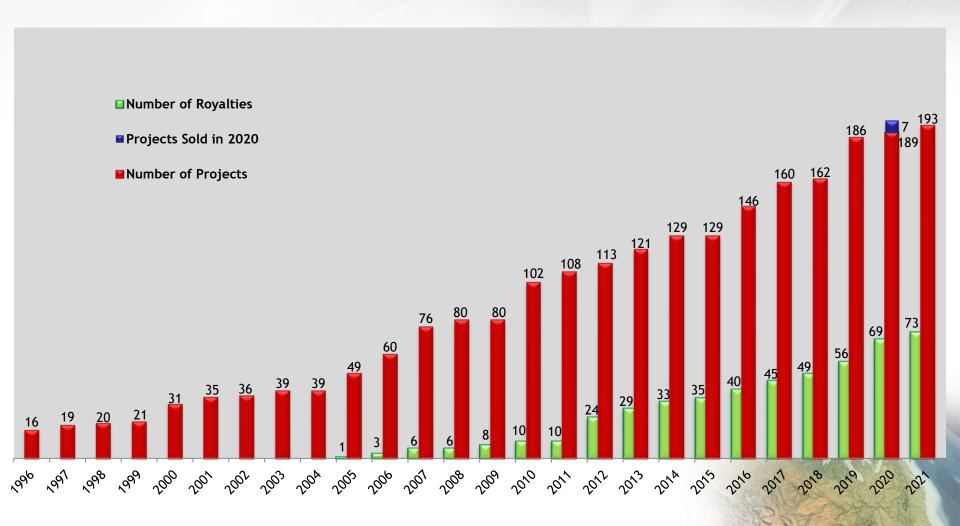


- Mineral Property Bank/Incubator
- Specializing in acquisitions
- Asset upgrading through exploration and intellectual input
- Revenue through Options, Sales and Royalties
- Income = less share dilution, increased exploration expenditure, less shareholder risk, avoiding debt
- Increased property portfolio value



Total Number of Project & Royalty Acquisitions By Year





Globex Current Profile





GLOBEX - THE BASICS

History of Minimal Share Dilution

Shares Issued 55,009,817 (no rollbacks)

Shares, Fully Diluted 57,829,817

11.03% owned by Management

Professional board and management

3 senior geologists, 1 mining accountant and 1 senior finance professional)

Listings

GMX (Canada) **Toronto Stock Exchange**

G1MN (Germany) Frankfurt Stock Exchange

(Frankfurt, Stuttgart, Berlin, Munich, Tradegate and Lang & Schwarz)

GLBXF (USA) **OTCQX International**

Management and Directors



Jack Stoch President and CEO - + 40 years of experience

P.Geo, Accredited Director

Ian Atkinson Director - + 40 years of experience

P.Geo, M.Sc., A.K.C., D.I.C.

Currently Director Kinross, until 2015 President Centerra Gold

Former senior positions: Hecla, Battle Mountain Gold, Hemlo Gold Mines,

Noranda Group

Johannes H.C. Van Hoff Director – International Financial Professional, Chairman NS Gold Corp. Former senior positions – Chairman & Senior Executive Officer Soros Funds Ltd., PVF Pension Funds, Paribas Capital Markets, Bankers Trust. Roles included: Manager, Senior Risk Manager, Deputy Head of Global Equity Derivations, Managing Director, M&A Arbitrage, Derivatives Arbitrage and Capital Investments.

Dianne Stoch

Director - Accredited Director Retired. Served +30 years as Globex CFO and Corporate Secretary.


Previously Senior Analyst, Revenue Planner - Noranda Mines for 18+ years

Chris Bryan

Director – Retired Geologist and Mining Analyst Previously VP, Director and Portfolio Manager Bolton Tremblay Mining Analyst /Portfolio Manager Caisse Depot Placement Quebec

Diversified Mineral Assets





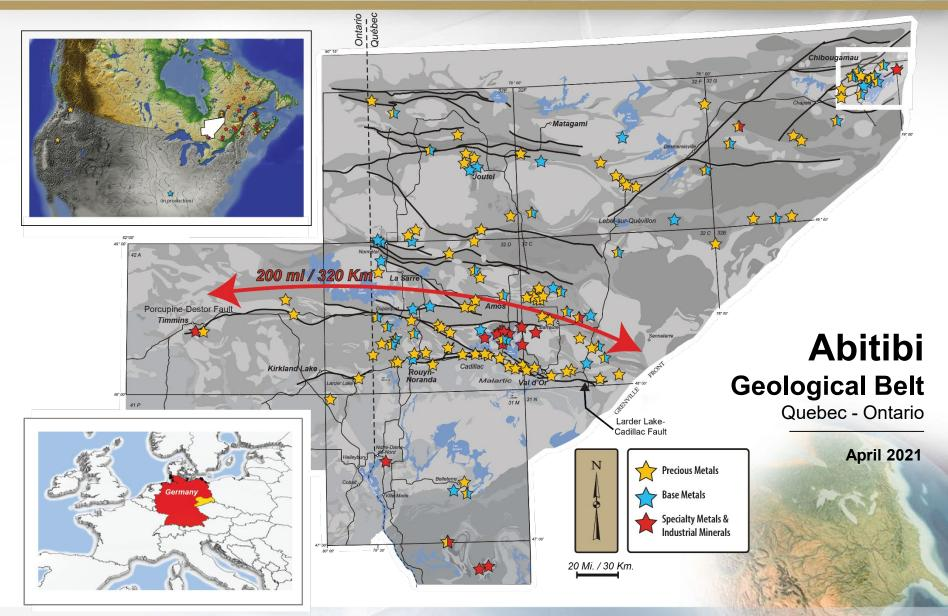
Assets include over 40 **Former Mines**

193	Projects
96	Precious MetalsGold, Silver, Platinum, Palladium
60	Base Metals & Polymetallic Copper, Zinc, Lead, Nickel (Gold, Silver)
37	 Specialty Metals & Minerals Talc, Iron, Lithium, Beryl, Magnesium Oxide, Manganese, Mica, Molybdenum, Rare Earths, Titanium, Silica, Bismuth, Pyrophyllite, Vanadium, Antimony, Feldspar, Cobalt, Scandium, Diamond
73	Royalties
4	 Active options Cash payments Share payments Exploration & Development expenditures Gross Metal Royalty
54	Historical or NI 43-101 Resources

Note: Some properties have been combined due to proximity or infill staking

Diversified Mineral Holdings





Globex Property Criteria





All GLOBEX properties possess one or more key attributes:

- Historical or NI 43-101 Resource
- Drill intersections of Fconomic Interest
- Past production
- Mineralized showings or drill targets
 - geophysical, geochemical, geological
 - Location on major ore localizing structures or in prolific mining camps
 - ex. Cadillac Break, Porcupine-Destor Break, Noranda, Val d'Or, Joutel, Malartic, Chibougamau and Timmins Mining Camps, etc.

Growth – Examples



Acquiring diversified high potential assets



Francoeur/Arntfield/Lac Fortune Gold Mines



Very high grade GOLD values at surface in Waswanipi area



Multiple Cu-Ni zones over 6 km strike length



Manganese and Vanadium New Brunswick and Quebec



High grade Rare Earth property



Inferred 100,000 oz Gold Resource **New Brunswick**



Four lithium projects in Quebec



Scandium/Rare Earth Property in Quebec

Production Potential











PRODUCTION REVENUE

Mid Tennessee Zinc Royalty (Nyrstar) Production mining and processing started May 2017 \$0.90 to \$1.099 US/lb Zn - 1% GMR, +\$1.10 US/lb - 1.4% GMR

MEDIUM TERM POTENTIAL

Rocmec1 (Russian Kid) Gold Mine, Quebec

Underground Development started by Nippon Dragon at the Rocmec1 gold mine located west of Rouyn-Noranda. Resource of 570,000t Measured and Indicated grading 6.32 g/t Au (119,000 oz Au) and 1,512,400t Inferred grading 7.4 g/t Au (359,600 oz Au).

Authier Lithium Royalty (Sayona Mining)

Definitive Feasibility Study done. Initial Mine Life +14 years outlined, IRR 33%, +31,000 m drilled, resource 20.94 Mt. Projected approval date 2021?

Fayolle Gold Deposit, Quebec

Pit Constrained Indicated Resource: 405,600 t grading 5.42 g/t Au Underground Indicated Resource: 300,800 t grading 4.17 g/t Au Calculated using \$1,300 US/oz Au, 111,010 oz.Au Potential production Fall, 2021, Globex 2% NSR

Bell Mountain Au, Ag

Eros Resources has been studying putting our Au, Ag deposit in Nevada into production. Globex holds an Advance Royalty and a 3% GMR. Open pit. Heap Leach. Construction may start in 2021.

Magusi Cu, Zn, Au, Ag Deposit

Production Scenario completed by third party Road, power, etc. in place. Ramp portal started.

Exploration

- By Globex Mining Enterprises Inc.
- By Renforth, Tres-Or, Quebec Precious Metals, Nyrstar, Eldorado Gold Lamaque, Rogue Resources, O3 Resources, Great Thunder, Manganese X Energy, Galway Metals, Opawica, EnerSpar Corp., Vanadium One Energy, Sayona Mining, Pershimex/Dundee Precious Metals, Osisko Mining, Falco Resources, Radisson Resources, Eros Resources, etc.

Middle Tennessee Mines, USA





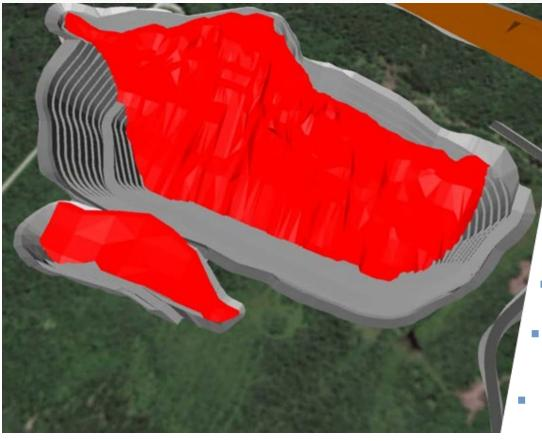
Reserves	Commodity	Proven Ore Reserves 2017	Probable Ore Reserves 2017	Total Ore Reserves 2017	
	(Mt)	0.28	3.18	3.46	
	Zn (%)	3.30	3.30	3.30	
				Measured	
		Measured	Indicated	/Indicated	
Resources		Mineral	Mineral	Mineral	Inferred Mineral
Resources	Commodity	Resources 2017	Resources 2017	Resources 2017	Resources 2017
	(Mt)	0.28	3.86	4.41	16.35
	Zn (%)	3.70	3.50	3.50	3.40

- 3 Mines
 - Gordonville
 - > Elmwood
 - Cumberland
 - * Stonewall Project
- Operating for over 50 years
- Start-up May 2017
- ❖ Mine life +++ 20 years
 - > Anticipated average 50,000 t annual zinc concentrate
- ❖ At + \$1.10 US zinc price, Globex has a 1.4% Gross Metal Royalty
- London Warehouse Stocks are extremely low

Authier – Lithium Royalty Project, Quebec



Simple, Open-Cut Mining Operation

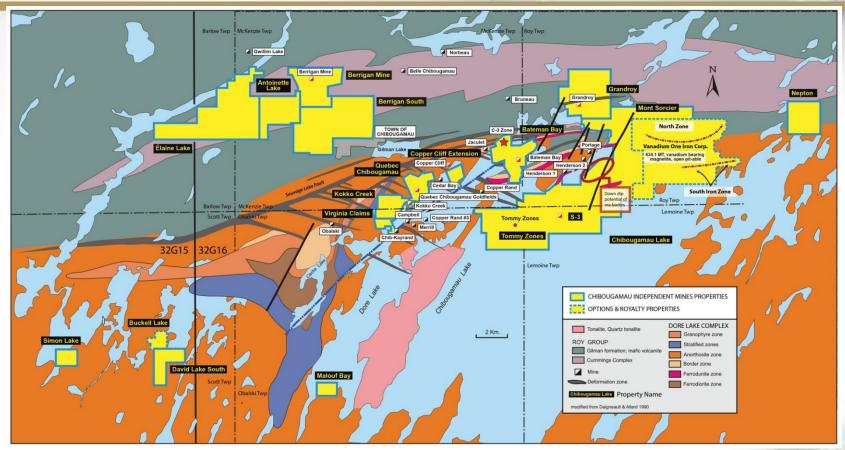


Sayona Mining Limited Investor Presentation (see disclaimer)

- Measured, Indicated and **Inferred resources** 20,940,000 t @ 1.01% Li₂0
- Simple mining method Truck and shovel operation
- **Competitive mining costs** CAD \$460 /tonne US \$675 /tonne Sale Price
- Low development capex of \$89.9 M
- **Life of mine** 14 years 115,000 t/yr $6\% \text{ Li}_2 \text{ 0}$ concentrate
- Large, thick tabular body LOM waste to ore ratio 6.95:1
- **Anticipated approval 2021**

Chibougamau Area Royalty Property, Quebec July GL





- 5 former copper-gold mines
- 3 extensions of copper-gold mines
- 2 unmined deposits (1 Cu/Zn and 1 Au/Zn/Ag)
- Mont Sorcier + 1 billion tonnes, iron/vanadium deposits

Inferred Resource: 953.7Mt grading 32.8% Magnetite, 64% Fe, 0.6% V₂O₅ Indicated Resource 113.5Mt grading 30.9% Magnetite, 65.3%Fe, 0.6% % V₂O₅ Globex Royalty 1% GMR on Iron

Chibougamau Independent Royalty 2% GMR on Iron and Vanadium

- Numerous drill-ready targets
- Globex Royalty 3% GMR (other than Mont Sorcier)

Historical Production

47.6 Million Tons Copper & Gold

Chibougamau Area Royalty Property, Quebec



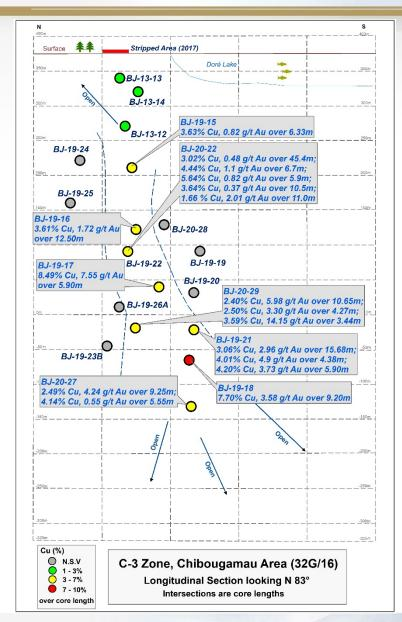
Significant Gold Intersections Within Previous Drilling Surface diamond drill holes Berrigan Property 32G16

Hole#	From	То	Interval	% Zn	% Cu	Au g/t	Ag g/t	Hole#	From	То	Interval	% Zn	% Cu	Au g/t	Ag g/t
A-005	131.4 m	140.2 m	8.8 m	5.70%		6.96 g/t		U-02	44.9 m	45.6 m	0.7 m	2.95%		17.81 g/t	89.74 g/t
A-010	97.3 m	105.2 m	7.9 m	4.43%		4.94 g/t	25.36 g/t		90.4 m	91.4 m	1.0 m	13.80%		26.72 g/t	58.91 g/t
A-016	18.9 m	21.2 m	2.3 m	1.51%		6.43 g/t			95.8 m	108.7 m	12.9 m	5.75%		3.11 g/t	15.17 g/t
	76.2 m	77.7 m	1.5 m	3.45%		8.91 g/t		U-03	8.2 m	16.6 m	8.4 m	13.09%		6.98 g/t	20.71 g/t
A-061	91.6 m	100.6 m	9.0 m	3.76%	0.16%	3.00 g/t	17.24 g/t		49.4 m	64.0 m	14.4 m	8.69%		3.41 g/t	17.49 g/t
	107.1 m	115.7 m	8.6 m	6.15%	0.17%	8.14 g/t	39.70 g/t	U-04	17.4 m	19.7 m	2.3 m	12.77%		4.60 g/t	14.65 g/t
A-062	59.3 m	61.1 m	1.8 m	6.92%		4.62 g/t	17.14 g/t		85.9 m	86.6 m	0.7 m	7.05%		37.68 g/t	78.09 g/t
A-063	113.7 m	114.3 m	0.6 m	17.55%		49.23 g/t	404.64 g/t	U-09	71.8 m	75.8 m	4.0 m	2.32%		4.32 g/t	12.43 g/t
	129.4 m	132.8 m	3.4 m	8.86%		8.88 g/t	68.16 g/t	SU-23	2.8 m	10.6 m	7.8 m	3.98%		3.33 g/t	20.54 g/t
	138.9 m		2.6 m	4.69%		4.04 g/t	11.14 g/t	SU-52	0.0 m	5.0 m	5.0 m	3.88%		3.01 g/t	19.82 g/t
A-065	121.6 m	125.7 m	4.6 m	7.67%		6.08 g/t	21.56 g/t	SU-59	0.0 m	4.1 m	4.1 m	5.40%		3.51 g/t	31.04 g/t
	139.8 m	144.5 m	4.7 m	2.80%		3.55 g/t	7.64 g/t	TA-87-27	31.1 m	32.3 m	1.2 m	5.60%		17.98 g/t	37.33 g/t
	164.7 m	167.2 m	2.5 m	3.13%		6.95 g/t	15.44 g/t	TA-87-40	81.1 m	83.5 m	2.4 m	10.05%		2.96 g/t	50.05 g/t
A-066	100.6 m	101.8 m		22.90%		36.65 g/t	39.73 g/t		91.4 m	94.2 m	2.8 m	10.82%		3.23 g/t	19.19 g/t
	159.8 m	168.8 m	9.0 m	6.26%		5.19 g/t	19.60 g/t	TA-90-50	65.5 m	70.1 m	4.6 m	4.12%		6.78 g/t	10.12 g/t
A-070	157.1 m	158.2 m	1.1 m	16.75%		10.96 g/t			84.6 m	87.5 m	2.9 m	3.90%		3.20 g/t	
A-072	188.7 m	190.9 m	2.2 m	5.08%		3.13 g/t			95.5 m	106.7 m	11.2 m	10.39%	0.10%	2.54 g/t	19.26 g/t
A-073	144.8 m	145.1 m	0.3 m	27.90%		32.88 g/t			114.0 m	129.5 m	15.5 m	6.57%	0.10%	8.05 g/t	23.58 g/t
A-076	126.3 m	129.8 m	3.5 m	11.07%		3.02 g/t		TA-90-51	197.4 m	200.0 m	2.6 m	5.39%	0.21%	3.52 g/t	20.10 g/t
A-083	94.3 m	96.3 m	2.0 m	4.45%		3.79 g/t	10.34 g/t	TA-90-52	201.2 m	203.3 m	2.1 m	5.21%		5.70 g/t	11.60 g/t
	119.4 m	132.6 m	13.2 m	4.99%		2.88 g/t	15.91 g/t	TA-90-56	81.0 m	84.4 m	3.4 m	5.75%		4.06 g/t	
A-084	130.3 m	142.8 m	12.5 m	4.58%		5.10 g/t	17.18 g/t		164.4 m	166.9 m	2.5 m	5.23%		6.18 g/t	
A-086	50.9 m	52.1 m	1.2 m	7.00%		15.07 g/t	59.60 g/t		215.7 m	219.6 m	3.9 m	6.74%		3.95 g/t	
A-103	56.4 m	59.4 m	3.0 m	5.84%		11.61 g/t		TLT-09	247.4 m	249.7 m	2.3 m			4.28 g/t	

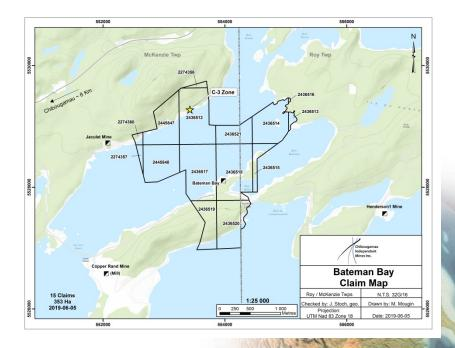
C-3 Copper/Gold Zone (Bateman Bay)

McKenzie & Roy Townships, Quebec (NTS 32G/16)



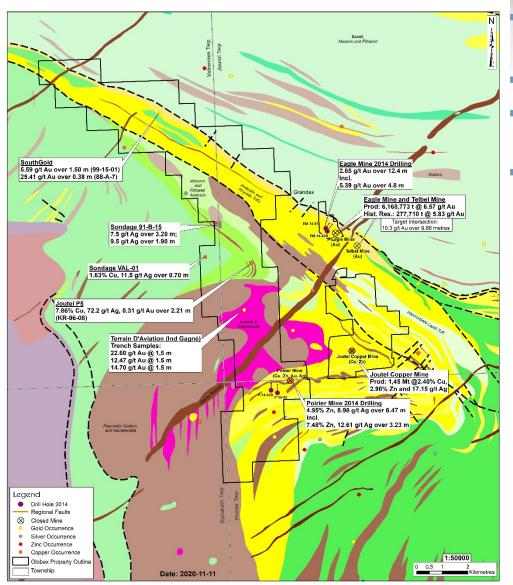


- Chibougamau Mining District
- Intercepted from surface to 450m (±1,500 ft) vertical
- High grade copper and gold (some silver and cobalt)
- Open to depth and along strike (both directions)
- Easily accessible by road and near the Town of Chibougamau



Joutel Compilation Map, Quebec





- Two former Copper, Zinc, Silver Mines (Poirier and Joutel Copper)
- One Former Gold Mine (Eagle Mine)
- Large exploration package including mines, showings and zones of alteration
- Known Resources:
 - Joutel Mine: 242,800 t at 10.37% Zn
 - **Poirier Mine:** West & Q Zones – 1,400,863 T @ 1.24% Cu and 9.77% 7n East Lens – 300,000 T @ 8.06% Zn Main Zone – 534,000 T @ 2.5% Cu
 - **Eagle Gold Mine:** 277,710 t @ 5.83 g/t Au
 - + 11 km of Eagle/Telbel Gold Mines Horizon

Note: All resources are historical and do not conform to current NI 43-101 standards and thus should not be relied upon

GLOBEX MINING ENTERPRISES INC.

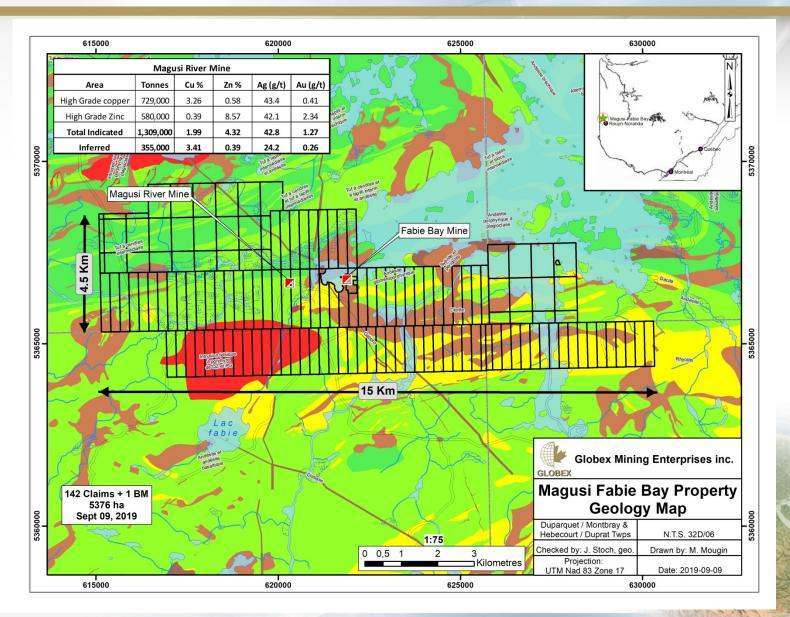
JOUTEL PROJECTS (32E08-09-10)

Joutel, Poirier, Rainboth and Valrennes Twps, QC

November 2020

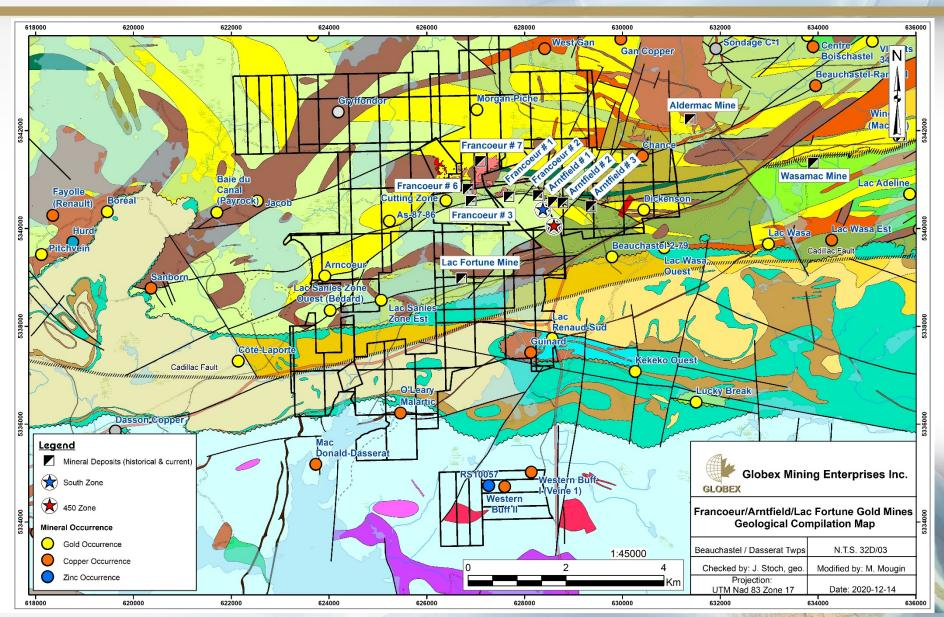
Magusi-Fabie Bay Property, Quebec





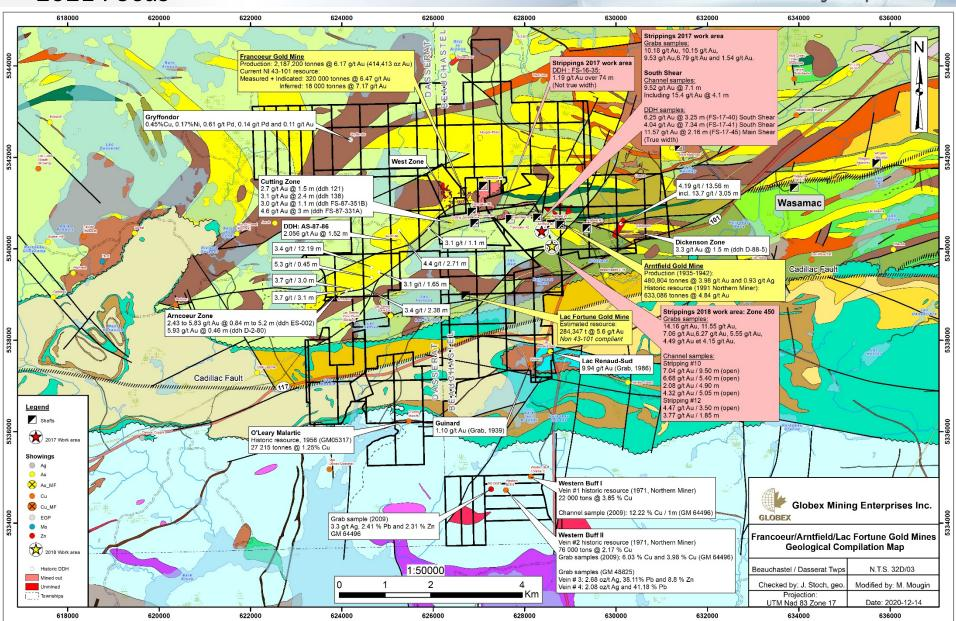
Francoeur/Arntfield/Lac Fortune Gold Mines Property 2021 Focus





Francoeur/Arntfield/Lac Fortune Gold Mines Property 2021 Focus





Coarse Visible Gold - Lac Fortune Gold Mine





Francoeur Mine Infrastructure





Montalembert Project, Quebec



Photo #1


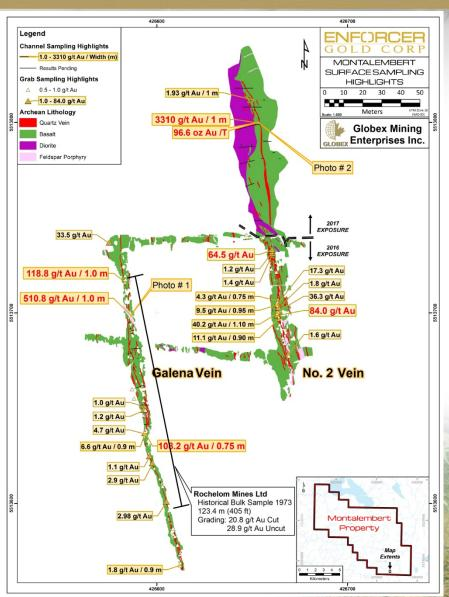


Photo #2

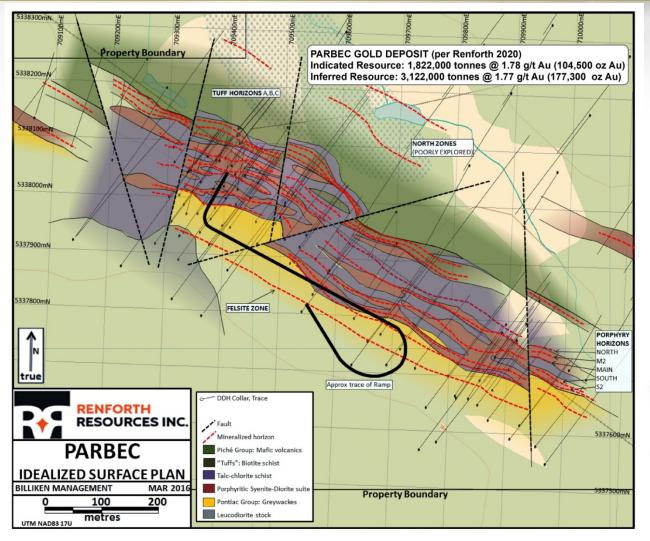




Parbec Royalty Property

Renforth Resources Inc.

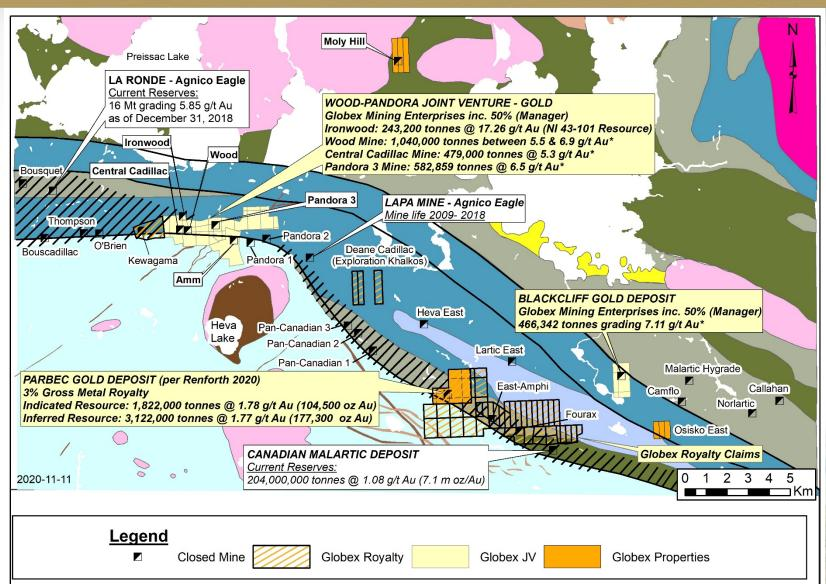




- Located approximately 5 km along strike to the Northwest of the large Canadian Malartic Gold Mine
- Underground access via a 580 m ramp
- April 2020 Mineral Resource: 104,500 oz Au Indicated Resource 177,300 oz Au Inferred Resource
- Globex retains 3% GMR

Cadillac-Malartic Mining Camp, Quebec



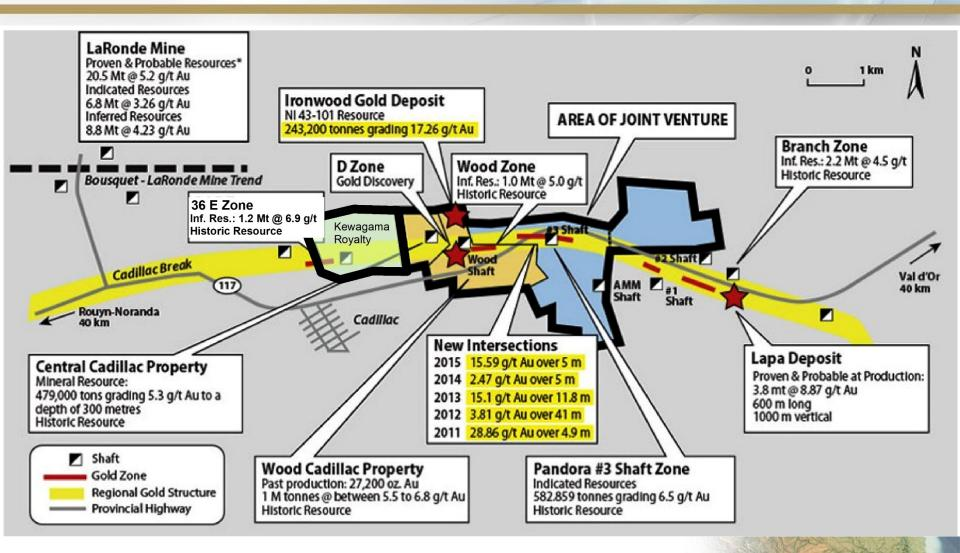


Historic resources have not been verified by Globex's geologists and should not be relied upon.

Cadillac Gold Camp, Quebec

(Wood-Pandora Joint Venture)

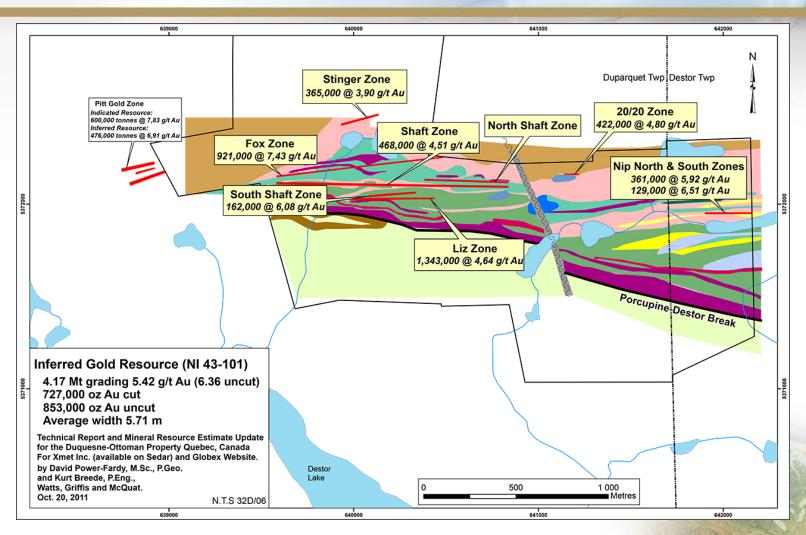




^{*}Ref. Agnico Eagle Mines

Duquesne West, Quebec (50%)

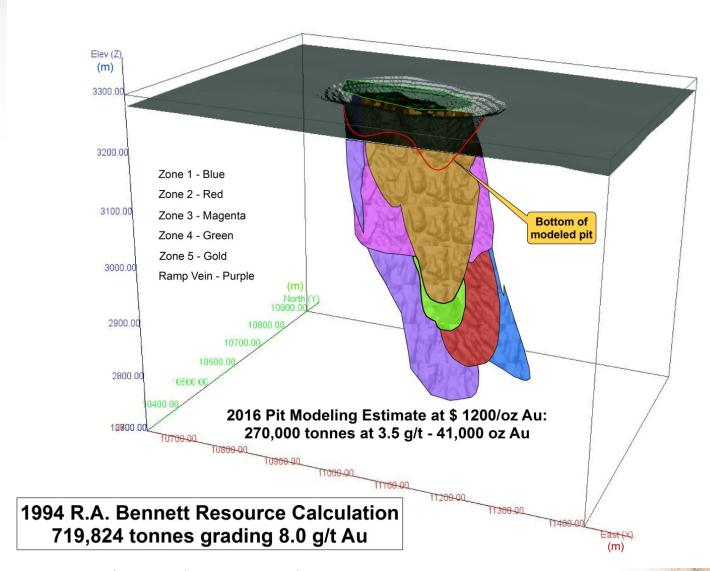




- Multiple gold zones adjoining and related to the Porcupine Destor Break
- Many gold zones open to depth

Ramp Project – Whittle Pit Design 2016 – 5 Zone

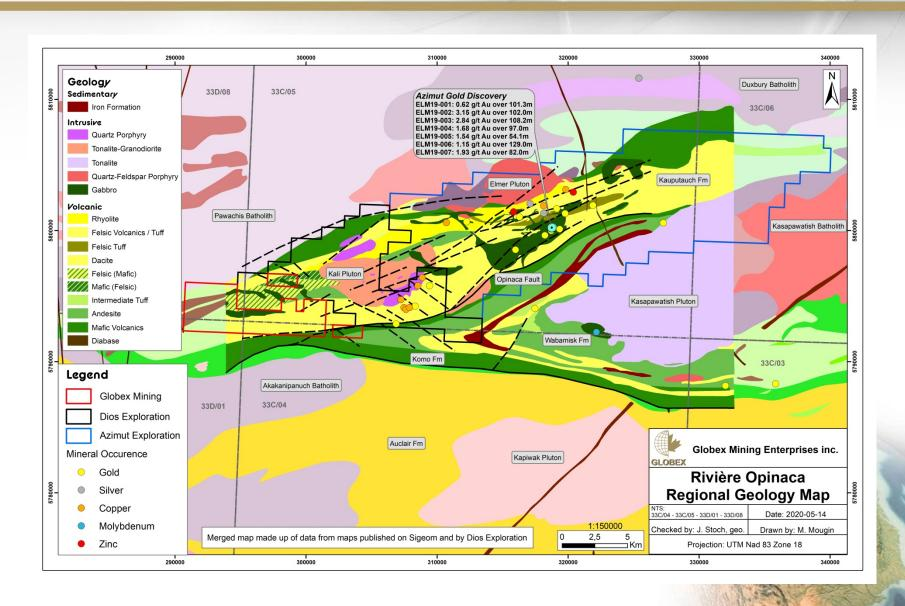




Source: RJK Exploration Ltd. 2016. Historical Non NI 43-101 Resources

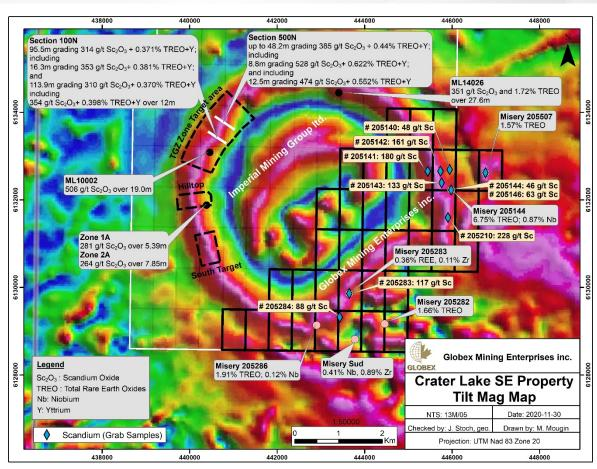
Rivière Opinaca Property Baie James, Quebec

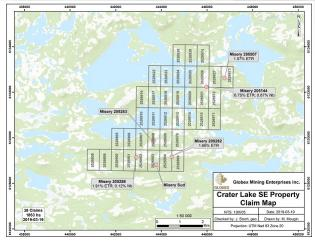


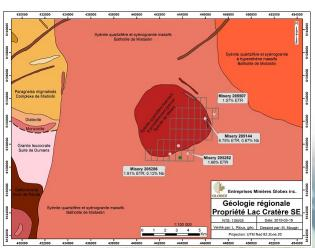


Crater Lake Property NTS 13M/05, Quebec









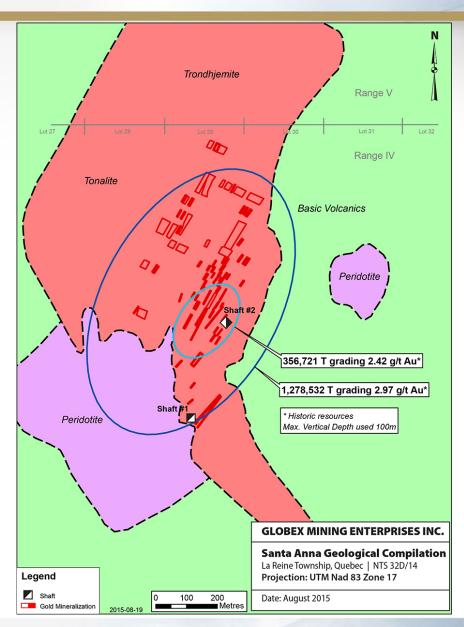
Scandium Property

Used in aluminium alloys in the automotive, aerospace, fuel-cell industries and sports equipment.

Facilitates welding of aluminium, eliminating rivets.

Santa Anna Property, Quebec

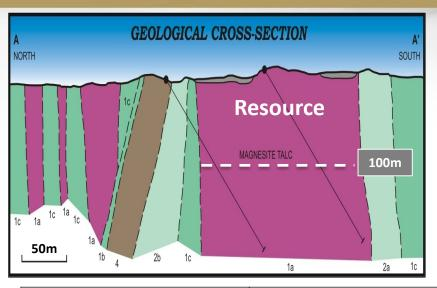


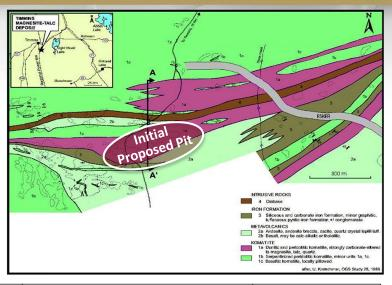


- Surface exposed gold in high silica zones
- Potential open pit?
- Potential fluxing ore?
- Accessible by paved and gravel, all season roads
- Minimal strip ratio
- Coarse free gold

Timmins Talc-Magnesite Project, Ontario







Resource Category	Tonnage (t)	Magnesite (%)	Talc (%)
Indicated	12,728,000	52.1	35.4
Inferred	18,778,000	53.1	31.7

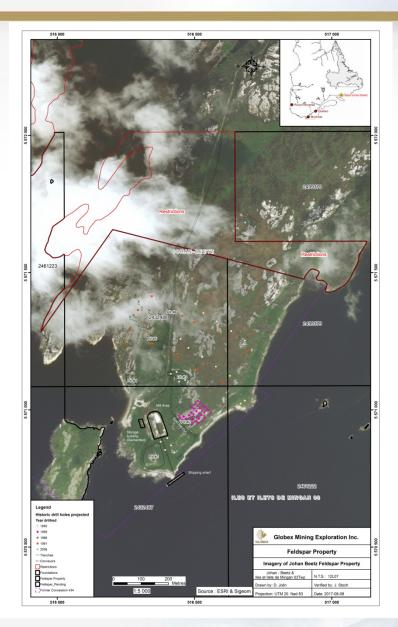
NI 43-101 resources

- Open-pittable deposit
- Simple separation metallurgy
- No environmental negatives (Arsenic, asbestos, etc.)
- High quality (brightness) talc targeting highest value market niches – Plastics, cosmetics, etc.

- Near Timmins, Ontario (Skilled labour, transport, energy, etc)
- Saleable secondary product MgO
- Targeting Wallboard Market among others
- Long mine life (+100 years)
- Mining Lease in place

Feldspar Property, Johan Beetz, Quebec



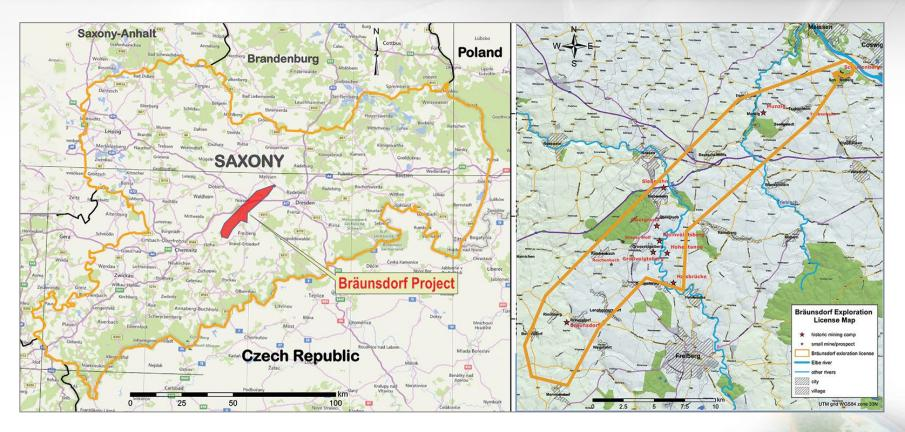


- Globex's Holdings
 - ✓ 2.5 % Gross Metal Royalty
- Potassic Feldspar
 - ✓ Large historical resource
 - ✓ Projected NA demand by 2020 is 250,000 tonnes
 - ✓ Imported from Europe
- **Principal Uses**
 - ✓ Ceramics
 - √ Tempered Glass

EnerSpar Corp - TSXV :ENER FSE: 5E0

Bräunsdorf Silver Project, Germany





Approximately US \$500,000,000 of historic SILVER production 750 Years of Intermittent Production No Modern Exploration Under Option to Excellon Resources Inc.

Unique Investment Opportunity





Principal Exploration Office

Focus On The Value

- **FEW SHARES** outstanding and history of minimal stock dilution
- **EXPERIENCED**, fiscally prudent management
- **INCOME** from Royalties and Options
- **WE OWN** our property interests and exploration assets (offices, core facility, vehicles, core library, etc.)
- **NO DEBT**, funds available for exploration
- **LOW** Political Risk
 - Based in North America QC, ON, NS, NB, Nev., Tenn., Wash. and Saxony Germany
- **SPECIALIZED**, Experienced Board of Directors
 - 3 senior geologists
 - 1 mining accountant
 - 1 senior finance professional









Thank You

Danke

Merci

Meegwetch

www.globexmining.com