



At home in North America

Exploration - Diversification - Mining - Royalties

TSX: GMX - OTCQX: GLBXF - FSE: G1M

Forward-Looking Statements



Except for historical information, this presentation may contain certain "forward-looking statements". These statements may involve a number of known and unknown risks and uncertainties and other factors that may cause the actual results, level of activity and performance to be materially different from the expectations and projections of Globex.

No assurance can be given that any events anticipated by the forward-looking information will transpire or occur, or if any of them do so, what benefits Globex will derive from them.

A detailed discussion of the risk factors relating to Globex is available in Globex's Annual Information Form, available at www.sedar.com and at the Corporation's web site at www.globexmining.com.

Globex Current Profile





GLOBEX – THE BASICS

History of Minimal Stock Dilution

Shares Issued 41,243,755 (no rollbacks)

Shares, Fully Diluted 44,256,255

±10 % owned by Management

Professional board and management

3 senior geologists, 1 mining accountant and 1 senior finance professional)

Listings

GMX (Canada) **Toronto Stock Exchange**

G1M (Germany) Frankfurt Stock Exchange

(Frankfurt, Stuttgart, Berlin,

Munich and Xetra)

GLBXF (USA) **OTCQX International**

Business Model



BASE METALS (POLYMETALLIC)


Copper • Zinc • Lead, Nickel • (Gold • Silver)

PRECIOUS METALS

Gold • Silver • Platinum **Palladium**

SPECIALTY METALS & MINERALS

Manganese • Rare Earths Mica • Iron • Potash • Salt **Titanium • Lithium • Talc** MgO • Molybdenum **Bismuth • Silica**



PROPERTY ROYALTIES SALES & OPTIONS

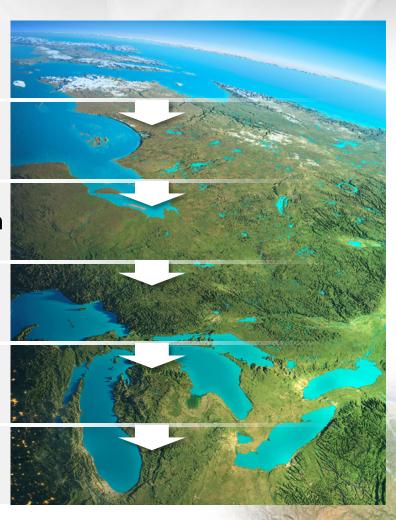
Gold • Silver • Copper Zinc • Lithium • Silica

- Low political risk focused in Eastern Canada and the U.S.A.
- No debt, current 2015 revenue \$1,255,000
- Diversified
- Royalties, Options and Joint Ventures
- Experienced management

Business Model




- Generator/Incubator
- Specializing in Acquisitions
- Asset upgrading through Exploration
- Revenue through Options, Sales and Royalties
- Income = less share dilution, increased exploration expenditure
- Increased portfolio value



Diversified Mineral Assets





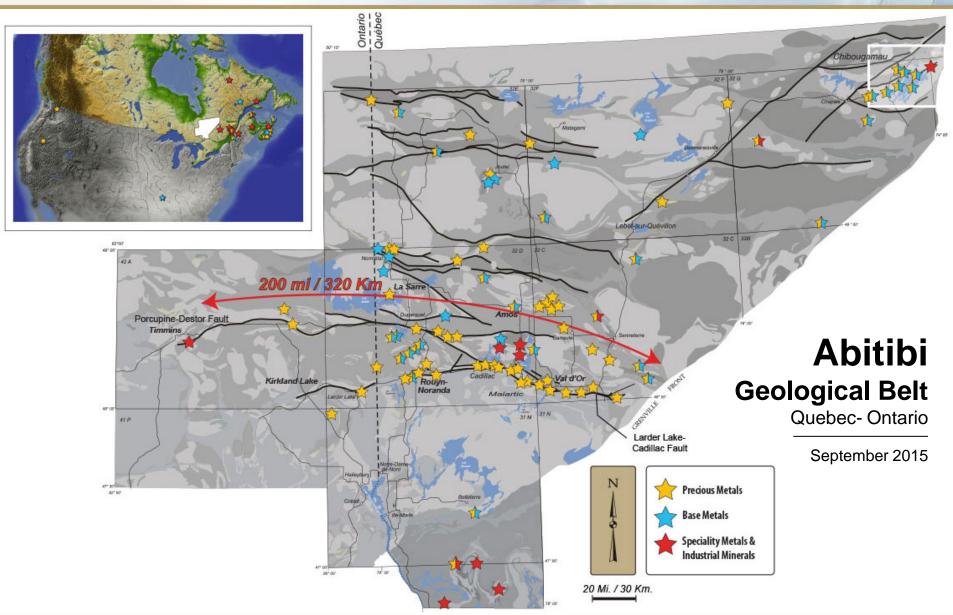
Assets include over 30 Former Mines

129	Projects		
67	Precious Metals • Gold, Silver, Platinum, Palladium		
43	Base Metals & PolymetallicCopper, Zinc, Lead, Nickel (Gold, Silver)		
19	 Specialty Metals & Minerals Talc, Iron, Lithium, Magnesium Oxide, Manganese, Mica, Molybdenum, Rare Earths, Titanium, Silica, Bismuth, Potash, Salt, Pyrophyllite, Vanadium, Antimony, Feldspar 		
43	Royalties		
7	 Active options Cash payments Share payments Exploration & Development expenditures Gross Metal Royalty 		
49	Historical or NI 43-101 Resources		

Note: Some properties have been combined due to proximity or infill staking

Diversified Mineral Holdings





Globex Property Criteria





All GLOBEX properties possess one or more of the following attributes:

- Historical or NI 43-101 Resource
- Drill intersections of Economic Interest
- Past production
 - Mineralized showings or drill targets
 - geophysical, geochemical, geological
 - Location on, or in, major ore localizing structures
 - ex. Cadillac Break, Porcupine Break, Noranda, Val d'Or, Joutel, Malartic, Chibougamau and Timmins Mining Camps, etc.

Risk Reduction



What do we do once we acquire an asset?

- Extensive compilation
 - Collection and development of data available from government and company sources as well as from Globex's extensive library of collected information
- Field review
 - Evaluation for access, ground truthing and work planning
- Geophysics and mapping
 - Focused work to enhance and extend known potential
- Drilling
 - Target selection for project improvement
- Metallurgy or Mineral studies
- Option, Joint Venture, Sell, Explore

Growth – Recent Examples




Acquiring high potential assets in the current depressed market



Very large (22.6 km) GOLD property on Casa Berardi Fault



Very high grade GOLD values at surface in Waswanipi area



Multiple Cu-Ni zones over 6 km strike length



Two high grade Rare Earth properties



Large Salt-Potash property in Cape Breton, Nova Scotia



Gold claims acquired along Cadillac Fault near Cadillac, Quebec

Exploration Potential





OPTION REVENUE and PROPERTY INVESTMENT from exploration at:

Parbec (Au) Renforth Resources Inc.

Fontana (Au) Tres-Or Resources Ltd.

Duvay (Au) Secova Metals Corp.

La Motte (Ni) Sphinx Resources Ltd.

Magusi (Cu, Zn, Au, Ag) Mag Copper Ltd.

Bell Mountain (Au, Ag) Eros Resources Corp.

Houlton Woodstock (Mn) To be announced

PROPERTY ACQUISITION and EVALUATION (GLOBEX)

Pandora – Wood (Au) with J.V. Partner Canadian Malartic

Duvan (Cu) Tonnancour (Cu, Zn, Au, Ag),

Rich Lake (Cu, Zn, Au, Ag), Wawagosic (Cu, Zn)

Santa Anna (Au) TTM (Talc, Magnesia),

Montalembert (Au) Boularderie (Salt, Potash)

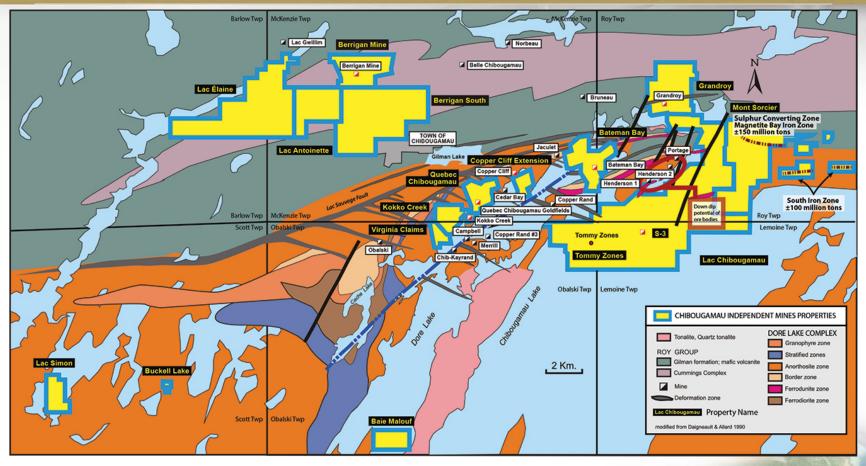
Dalhousie (Cu, Ni) Soissons (Au)

Carpentier (Au, Pyrophyllite) John Beetz (Feldspar)



Chibougamau Area Royalty Property, Quebec





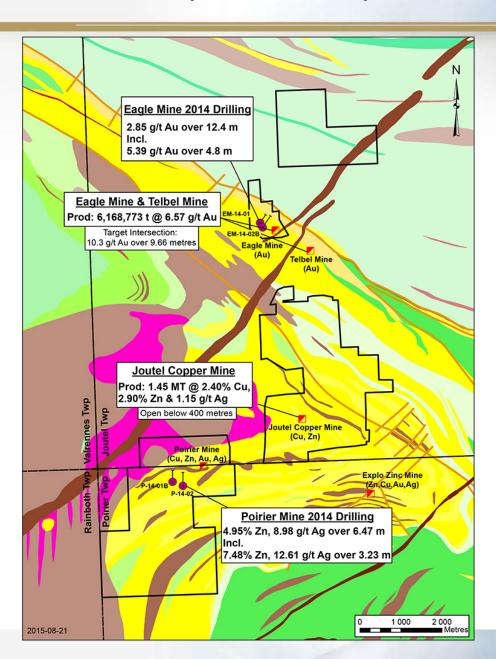
- 5 former copper-gold mines
- 3 extensions of copper-gold mines
- 2 unmined deposits (1 Cu, Au, 1 Zn, Au, Ag)
- +273 million tonnes, Iron, Titanium, Vanadium deposits
- Numerous drill-ready targets

Historical Production

47.6 Million Tons

Joutel Compilation Map, Quebec





- Two Copper, Zinc, Silver Mines (Poirier and Joutel Copper)
- One Gold Mine (Eagle Mine)
- Large exploration package including mines, showings and zones of alteration
- **Known Resources:**
 - Joutel Mine: 242,800 t at 10.37% Zn
 - Poirier Mine:

West & Q Zones – 1,400,863 T @ 1.24% Cu and 9.77% Zn

East Lens – 300,000 T @ 8.06% Zn Main Zone – 534,000 T @ 2.5% Cu

Eagle Mine: 277,710 t @ 5.83 g/t Au

Note: All resources are historical and do not conform to current NI 43-101 standards and thus should not be relied upon

GLOBEX MINING ENTERPRISES INC.

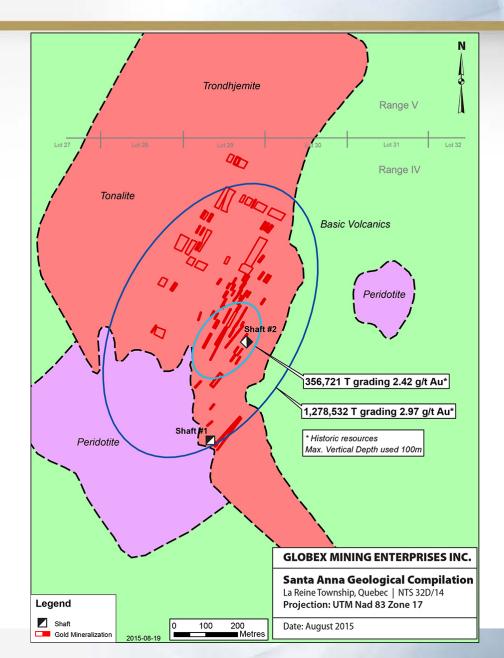
JOUTEL PROJECTS (32E08)

Joutel and Poirier Townships, Quebec

Date: July 2015

Santa Anna Property, Quebec

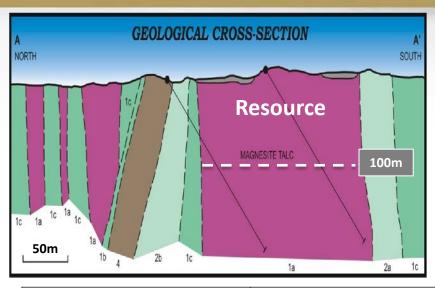


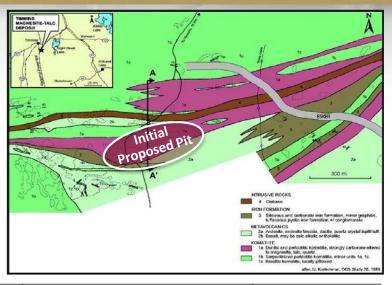


- Surface exposed gold silica zones
- Potential open pit?
- Potential fluxing ore?
- Accessible by paved and gravel all season roads
- Minimal strip ratio
- Coarse free gold

Timmins Talc-Magnesite Project, Ontario







Resource Category	Tonnage (t)	Magnesite (%)	Talc (%)
Indicated	12,728,000	52.1	35.4
Inferred	18,778,000	53.1	31.7

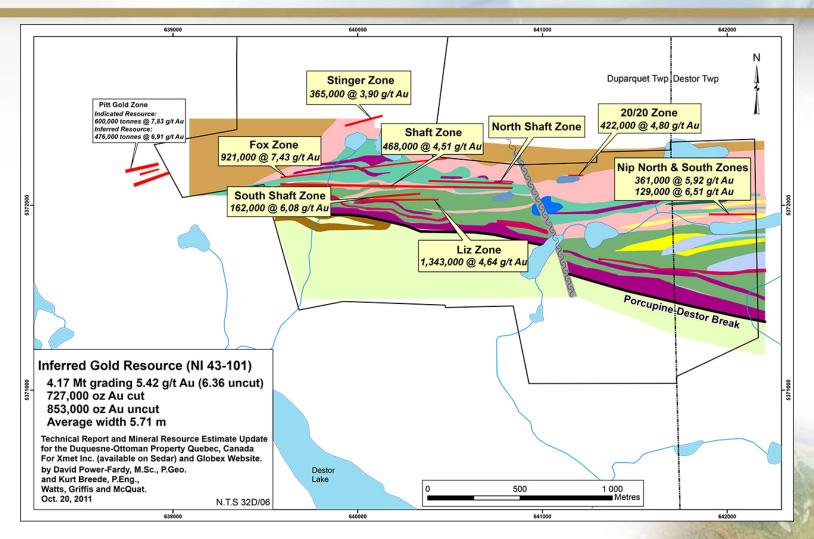
NI 43-101 resources

- Open-pittable deposit
- Simple separation metallurgy
- No environmental negatives (Arsenic, asbestos, etc.)
- High quality (brightness) talc targeting highest value market niches

- Near Timmins, Ontario (Skilled labour, transport, energy, etc)
- Saleable secondary product MgO
- Long mine life (+100 years)
- Mining Lease in place

Duquesne West, Quebec (50%)

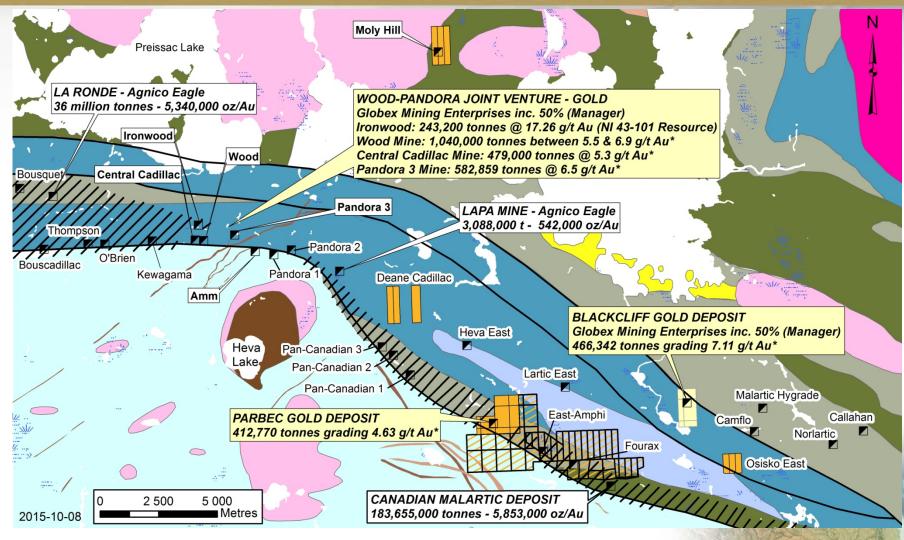




- Multiple gold zones adjoining and related to the Porcupine Destor Break
- Many gold zones open to depth

Cadillac-Malartic Mining Camp, Quebec

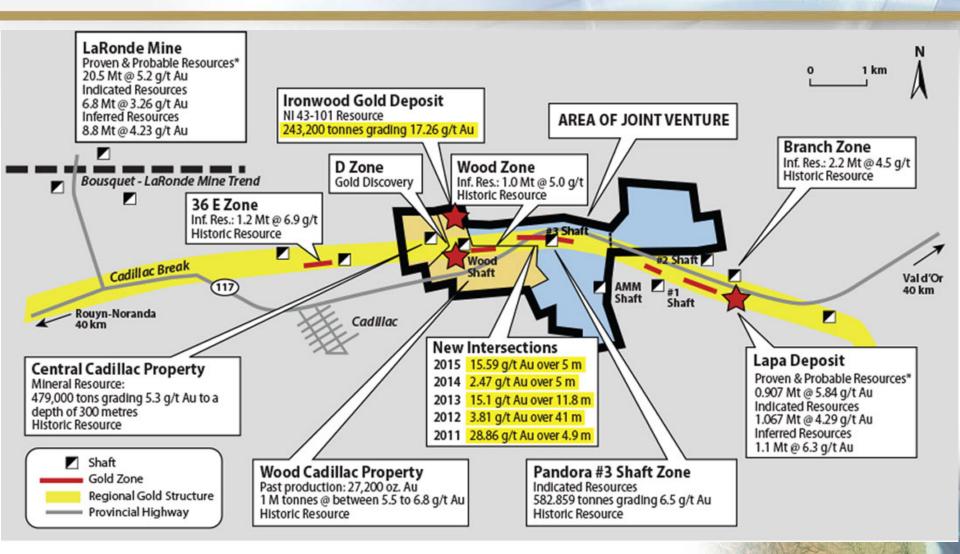




^{*} Historic Resources Canadian Malartic and Agnico Eagle obtained from Companies' websites

Cadillac Gold Camp, Quebec (Wood-Pandora Joint Venture)

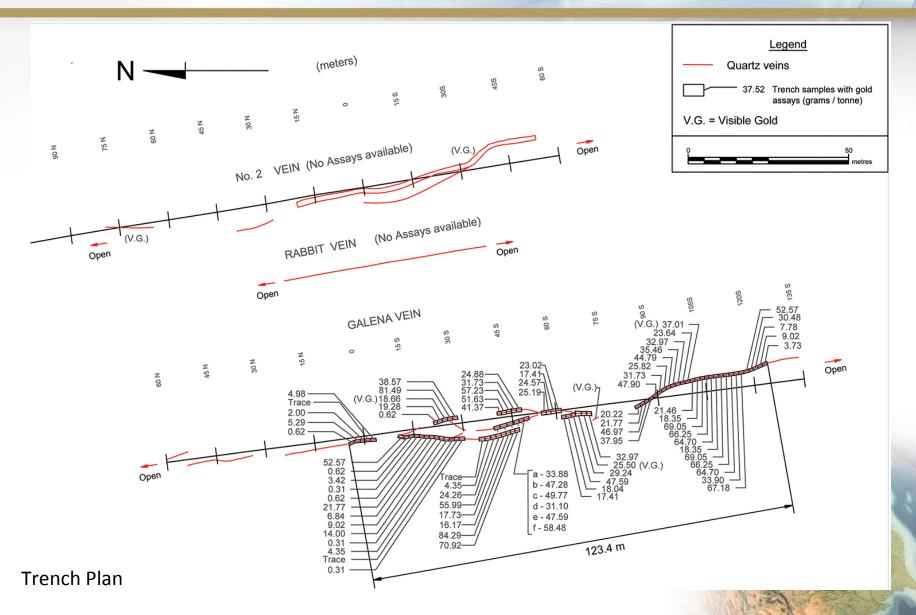




^{*}Ref. Agnico Eagle Mines

Montalembert Project, Quebec





Unique Investment Opportunity





Principal Exploration Office Operational staff reside near our exploration assets

FEW SHARES outstanding and history of minimal stock dilution

EXPERIENCED, fiscally prudent management

INCOME from Royalties and Options

WE OWN our property interests and exploration assets (offices, core facility, vehicles, core library, etc.)

NO DEBT, funds available for exploration

LOW Political Risk

Based in North America – QC, ON, NS, NB, Nev., Tenn., Wash.

SPECIALIZED, Experienced Board of Directors

- 3 senior geologists
- 1 mining accountant
- 1 senior finance professional





Thank You

Danke Merci

Meegwetch

www.globexmining.com