



A Mineral Property Bank

Exploration – Diversification – Mining – Royalties

TSX: GMX - OTCQX: GLBXF - FSE: G1MN

April 2024

Forward-Looking Statements



Except for historical information, this presentation may contain certain "forward-looking statements". These statements may involve a number of known and unknown risks and uncertainties and other factors that may cause the actual results, level of activity and performance to be materially different from the expectations and projections of Globex.

No assurance can be given that any events anticipated by the forward-looking information will transpire or occur, or if any of them do so, what benefits Globex will derive from them.

A detailed discussion of the risk factors relating to Globex is available in Globex's Annual Information Form, available at www.sedar.com and at the Corporation's web site at www.globexmining.com.

References to reserves or resources if NI 43-101 or JORC conformable will be indicated as such. If not so indicated, they are historical and have not been verified by Globex's professional staff and should not be relied upon.





ON THE



Business Model



BASE METALS (POLYMETALLIC)


Copper • Zinc • Lead, Nickel • (Gold • Silver)

PRECIOUS METALS

Gold • Silver • Platinum **Palladium**

SPECIALTY METALS & MINERALS

Manganese • Rare Earths Antimony • Iron • Feldspar Titanium • Lithium • Talc MgO • Molybdenum Bismuth • Silica • Cobalt • Scandium • Uranium • Dolomite



PROPERTY ROYALTIES SALES & OPTIONS

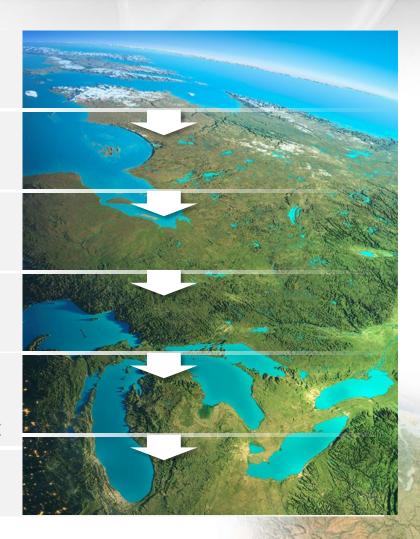
Gold • Silver • Copper Zinc • Lithium • Silica Manganese • Feldspar Uranium

- Diversified
- Low political risk focused in Eastern Canada, Germany and the U.S.A.
- Options, Sales, Joint Ventures and Royalties
- +\$20,000,000 cash and shares and marketable securities, no debt

Business Model

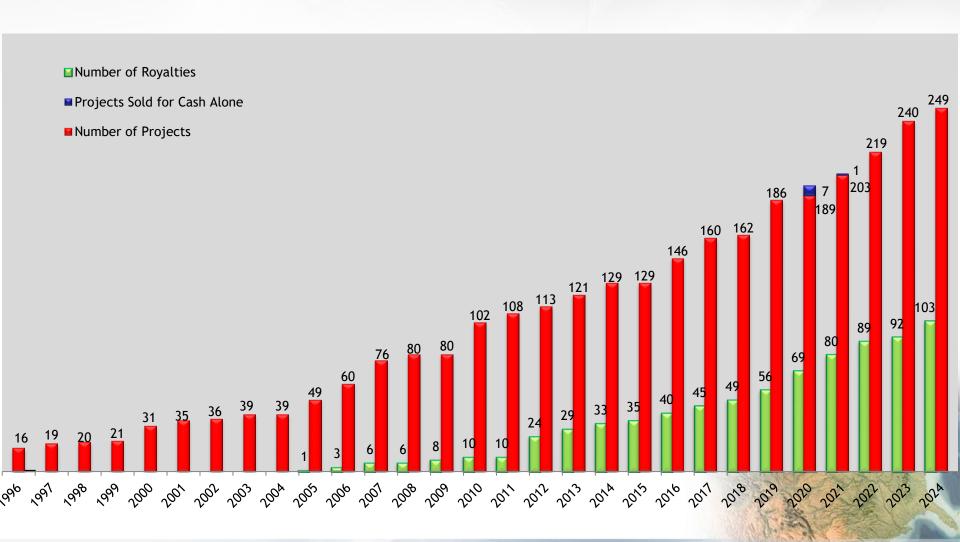


- Mineral Property Bank/Incubator
- Specializing in acquisitions
- Asset upgrading through exploration and intellectual input
- Revenue through Options, Sales and Royalties
- Income = less share dilution, increased exploration expenditure, less shareholder risk, avoiding debt
- Increased property portfolio value



Total Number of Project & Royalty Acquisitions By Year





Globex Current Profile





GLOBEX - THE BASICS

History of Minimal Share Dilution

Shares Issued 55,231,836 (no rollbacks)

Shares, Fully Diluted 58,046,836

12.44% owned by Management

Professional board and management

3 senior geologists, 1 mining accountant and 1 senior finance professional)

Listings

GMX (Canada) **Toronto Stock Exchange**

G1MN (Germany) Frankfurt Stock Exchange

(Frankfurt, Stuttgart, Berlin, Munich,

Tradegate, Lang & Schwarz, LS Exchange, TTMzero, Düsseldorf,

Quotrix Düsseldorf)

GLBXF (USA) **OTCQX International**

Management and Directors



Jack Stoch President and CEO - + 40 years of experience

P.Geo, Accredited Director

Ian Atkinson Director - + 40 years of experience

P.Geo, M.Sc., A.K.C., D.I.C.

Currently Director Kinross, until 2015 President Centerra Gold

Former senior positions: Hecla, Battle Mountain Gold, Hemlo Gold Mines,

Noranda Group

Johannes H.C. Van Hoff Director – International Financial Professional, Chairman NS Gold Corp. Former senior positions – Chairman & Senior Executive Officer Soros Funds Ltd., PVF Pension Funds, Paribas Capital Markets, Bankers Trust. Roles included: Manager, Senior Risk Manager, Deputy Head of Global Equity Derivations, Managing Director, M&A Arbitrage, Derivatives Arbitrage and Capital Investments.

Dianne Stoch


Director - Accredited Director Retired. Served +30 years as Globex CFO and Corporate Secretary. Previously Senior Analyst, Revenue Planner - Noranda Mines for 18+ years

Chris Bryan

Director – Retired Geologist and Mining Analyst Previously VP, Director and Portfolio Manager Bolton Tremblay Mining Analyst /Portfolio Manager Caisse Depot Placement Quebec

Diversified Mineral Assets





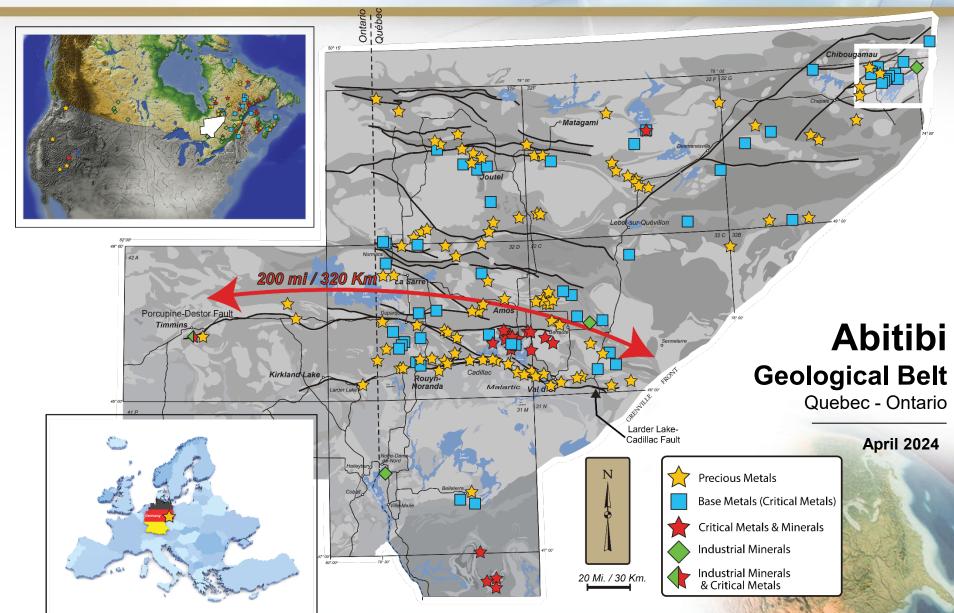
Assets include over 40 **Former Mines**

249	Projects
124	Precious MetalsGold, Silver, Platinum, Palladium
69	Base Metals & Polymetallic Copper, Zinc, Lead, Nickel (Gold, Silver)
56	 Specialty Metals & Minerals Talc, Iron, Lithium, Beryl, Magnesium Oxide, Manganese, Mica, Molybdenum, Rare Earths, Titanium, Silica, Bismuth, Pyrophyllite, Vanadium, Antimony, Feldspar, Cobalt, Scandium, Diamond, Uranium, Dolomite, Sodium Sulphate, Brucite
103	Royalties
12	Active options Cash payments Share payments Exploration & Development expenditures Gross Metal Royalty
55	Historical or NI 43-101 Resources

Note: Some properties have been combined due to proximity or infill staking

Diversified Mineral Holdings





Globex Property Criteria





All GLOBEX properties possess one or more key attributes:

- Historical or NI 43-101 Resource
- Drill intersections of Fconomic Interest
- Past production
- Mineralized showings or drill targets
 - geophysical, geochemical, geological
 - Location on major ore localizing structures or in prolific mining camps
 - ex. Cadillac Break, Porcupine-Destor Break, Noranda, Val d'Or, Joutel, Malartic, Chibougamau and Timmins Mining Camps, etc.

Growth – Examples




Acquiring diversified high potential assets



Francoeur/Arntfield/Lac Fortune Gold Mines



Very high grade GOLD values at surface in Waswanipi area



Multiple Cu-Ni + Lithium zones over 6 km strike length



Uranium in Quebec



High grade Rare Earth property in Arizona



Inferred 100,000 oz Gold Resource **New Brunswick**



Multiple lithium projects in Quebec



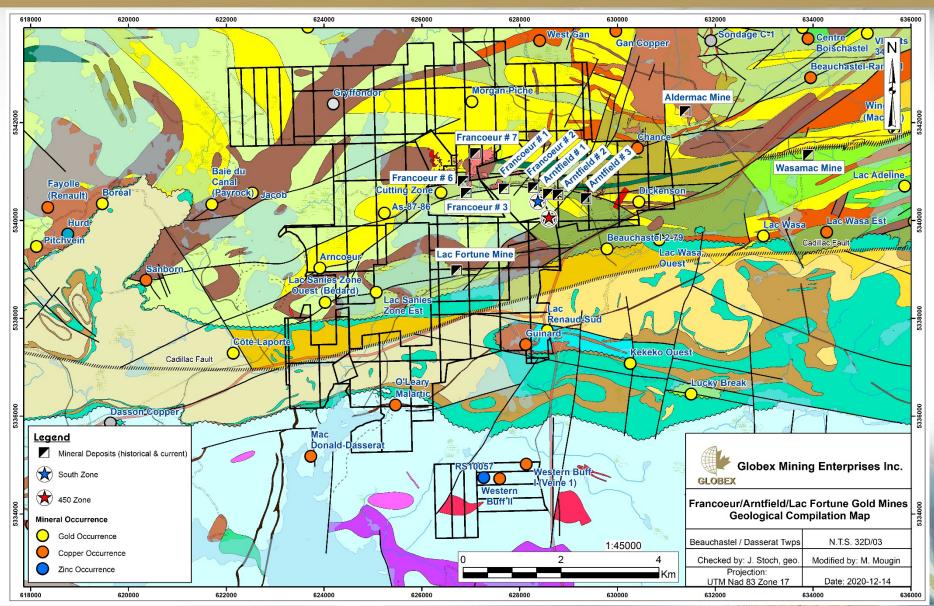
Scandium/Rare Earth Property in Quebec

Agnico-Eagle

Francoeur/Arntfield/Lac Fortune Gold Mines Property



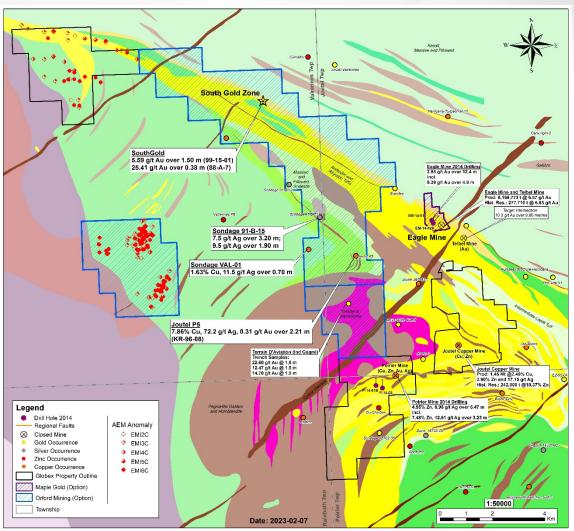
Globex Royalty - 2% GMR, Cash Consideration - \$15,000,000



Joutel Compilation Map, Quebec

2 Options - Maple Gold Mines Ltd and Alamos Gold





- Two former Copper, Zinc, Silver Mines (Poirier and Joutel Copper)
- One Former Gold Mine (Eagle Mine)
- Large exploration package including mines, showings and zones of alteration
- **Known Resources:**
 - Joutel Mine: 242,800 t at 10.37% Zn
 - Poirier Mine:

West & Q Zones – 1,400,863 T @ 1.24% Cu and 9.77% Zn East Lens - 300,000 T @ 8.06% Zn Main Zone - 534,000 T @ 2.5% Cu

- Eagle Gold Mine: 277,710 t @ 5.83 g/t Au
- + 11 km of Eagle/Telbel Gold Mines Horizon

Note: All resources are historical and do not conform to current NI 43-101 standards and thus should not be relied upon

GLOBEX MINING ENTERPRISES INC.

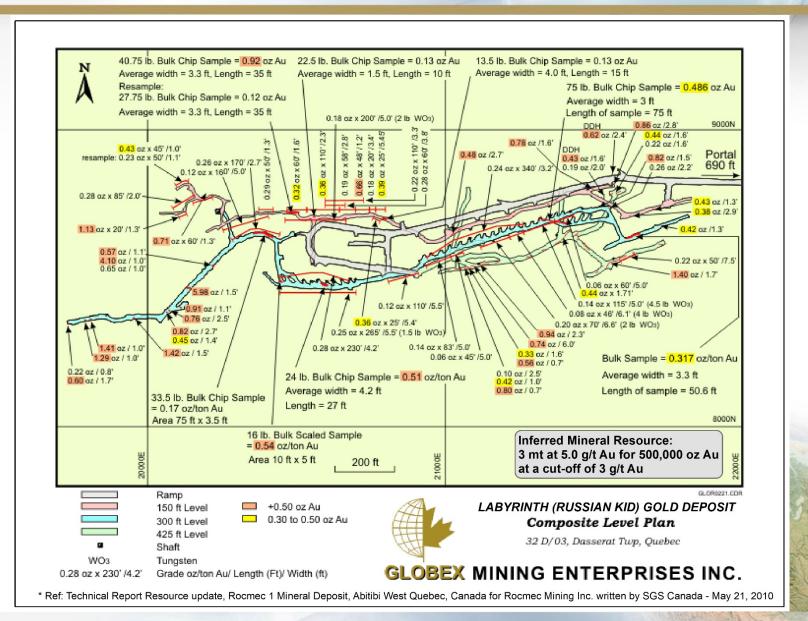
JOUTEL PROJECTS (32E07-08-09-10) Joutel, Poirier, Rainboth and Valrennes Twps, QC

February 2023

Labyrinth (Russian Kid) Gold Property, QC

Royalty – 5% GMR on first 25,000 oz Au, 3% GMR thereafter

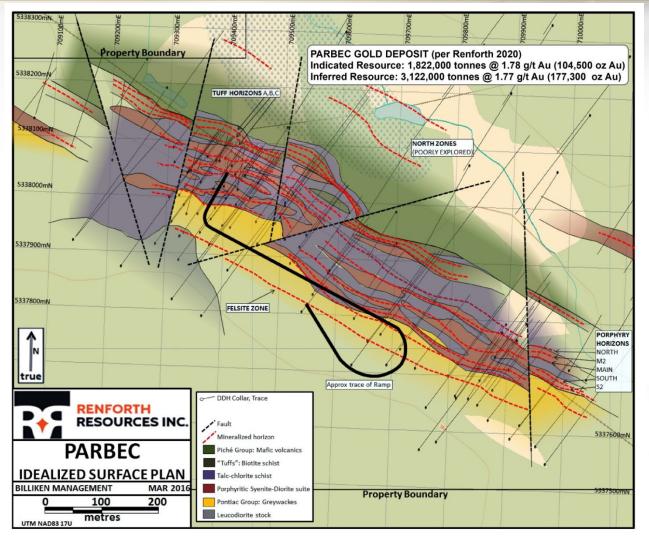




Parbec Royalty Property

Renforth Resources Inc.- 3% GMR Royalty

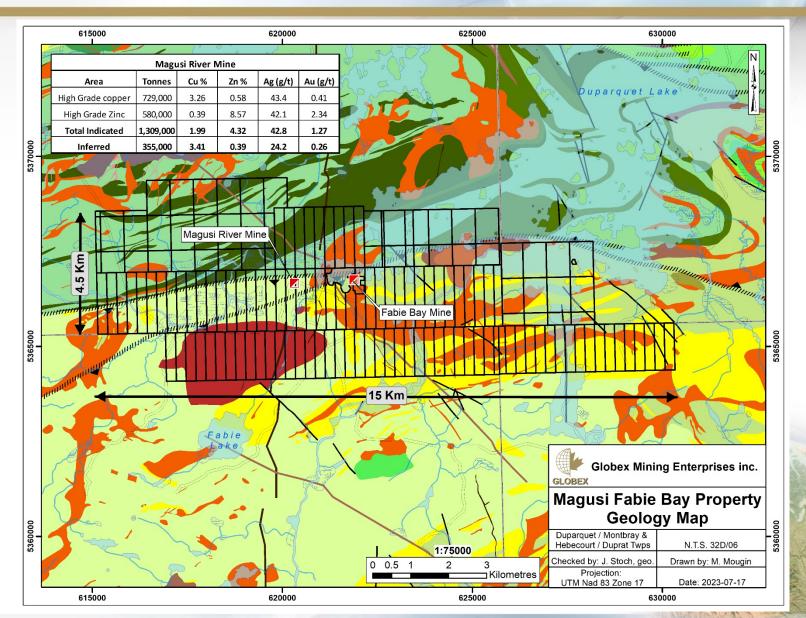




- Located approximately 5 km along strike to the northwest of the large Canadian Malartic Gold Mine
- Underground access via a 580 m ramp
- April 2020 Mineral Resource: 104,500 oz Au Indicated Resource 177,300 oz Au Inferred Resource
- Globex retains 3% GMR

Magusi-Fabie Bay Property, Quebec

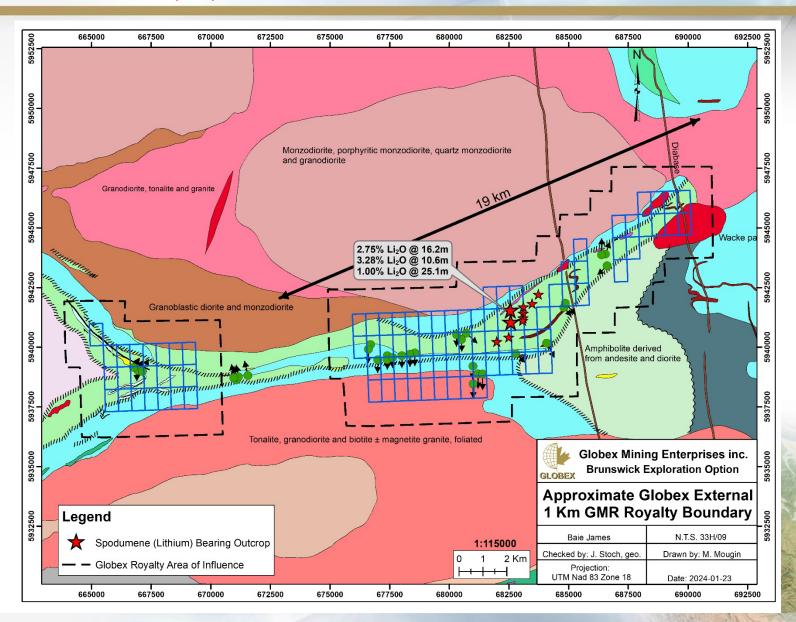




Lac Escale

2.5 % GMR Lithium Royalty



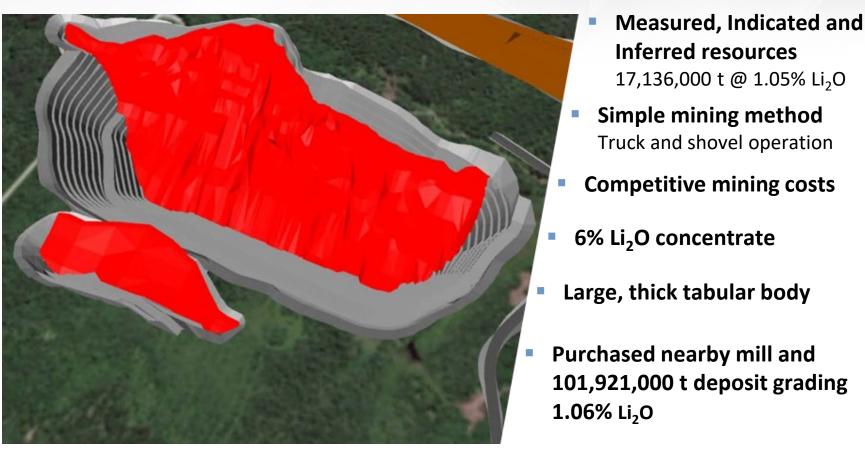


Authier – Lithium Royalty Project, Quebec





Simple, Open-Cut Mining Operation

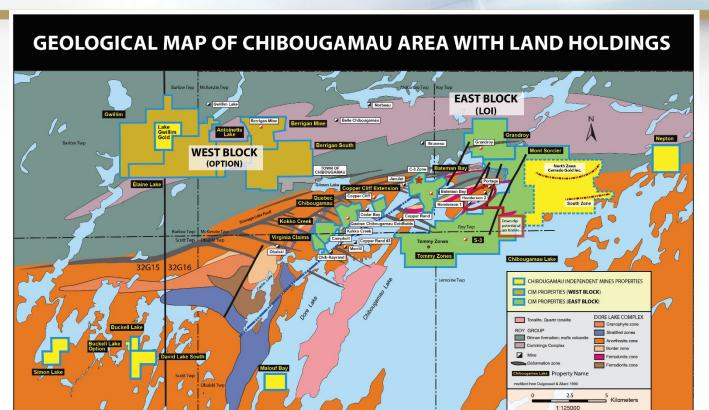


Sayona Mining Limited Investor Presentation (see disclaimer)

^{*} See March 1, 2022 Sayona Press Release for details.

Globex Royalty and Wholly Owned Assets, Chibougamau, QC

Royalty - 2% GMR in principal areas



5 former copper-gold mines

CHIBOUGAMAU INDEPENDENT MINES INC.

- 3 extensions of copper-gold mines
- Lemoine, Obalski, McKenzie & Roy Townships, Quebec (32 G/16)
- 2 unmined deposits (1 Cu/Zn and 1 Au/Zn/Ag) Mont Sorcier + 1 billion tonnes, iron/ vanadium deposits

North Zone: Inferred Resource: 507Mt grading 25.98% Magnetite

Indicated Resource: 559Mt grading 28.2% Magnetite

South Zone: Inferred Resource: 88Mt grading 23.5% Magnetite

Indicated Resource: 119Mt grading 25.6% Magnetite

Globex Royalty 1% GMR on Iron

Chibougamau Independent Royalty 2% GMR on Iron and Vanadium

- Numerous drill-ready targets
- Globex Royalty 2% GMR (other than Mont Sorcier)

Historical Production

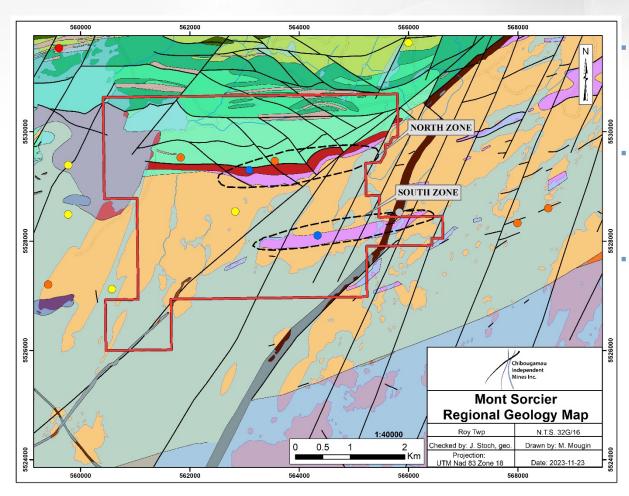
47.6 Million Tons Copper & Gold

Mining Enterprises Inc.

Mont Sorcier

NI 43-101 Resource





North Zone:

- Indicated Resource: 559.3 Mt grading 72.05% Fe and $0.21\% V_2O_3$
- Inferred Resource: 470.5 Mt grading 72.99% Fe and 0.18% V₂O₃

South Zone:

- Indicated Resource: 119.2 Mt grading 82.04% Fe and 0.17% V₂O₃
- Inferred Resource: 76.2 Mt grading 81.38% Fe and 0.13% V₂O₃

Total:

- Indicated Resource: 678.5 Mt grading 73.52% Fe and 0.20% V₂O₃
- Inferred Resource: 546.6 Mt grading 73.96% Fe and 0.17% V₂O₃
- + 1,225 million tonnes

By: InnovExplo and Soutex, Revised Sept 8, 2022

Preliminary Economic Assessment (Cerrado Gold Inc.)

NPV (8%) Post Tax 1,607 M\$ US **Post Tax Payback** 1.8 Years

Post Tax IRR 43%

Average Annual Free Cash Flow \$235 M US

Chibougamau Area Royalty Property, Quebec



Significant Gold Intersections Within Previous Drilling Surface diamond drill holes Berrigan Property 32G16

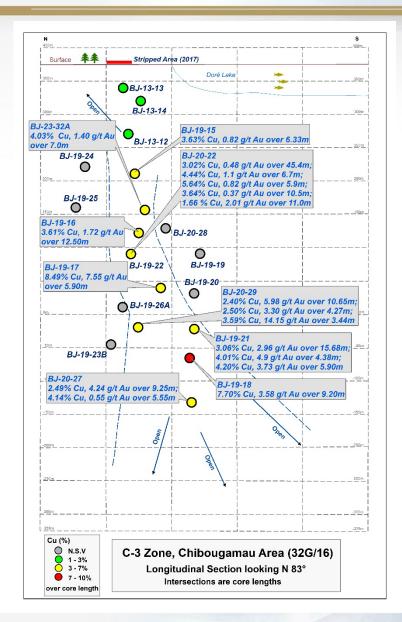
Hole#	From	То	Interval	% Zn	% Cu	Au g/t	Ag g/t	Hole#	From	То	Interval	% Zn	% Cu	Au g/t	Ag g/t
A-005	131.4 m	140.2 m	8.8 m	5.70%		6.96 g/t		U-02	44.9 m	45.6 m	0.7 m	2.95%		17.81 g/t	89.74 g/t
A-010	97.3 m	105.2 m	7.9 m	4.43%		4.94 g/t	25.36 g/t		90.4 m	91.4 m	1.0 m	13.80%		26.72 g/t	58.91 g/t
A-016	18.9 m	21.2 m	2.3 m	1.51%		6.43 g/t			95.8 m	108.7 m	12.9 m	5.75%		3.11 g/t	15.17 g/t
	76.2 m	77.7 m	1.5 m	3.45%		8.91 g/t		U-03	8.2 m	16.6 m	8.4 m	13.09%		6.98 g/t	20.71 g/t
A-061	91.6 m	100.6 m	9.0 m	3.76%	0.16%	3.00 g/t	17.24 g/t		49.4 m	64.0 m	14.4 m	8.69%		3.41 g/t	17.49 g/t
	107.1 m	115.7 m	8.6 m	6.15%	0.17%	8.14 g/t	39.70 g/t	U-04	17.4 m	19.7 m	2.3 m	12.77%		4.60 g/t	14.65 g/t
A-062	59.3 m	61.1 m	1.8 m	6.92%		4.62 g/t	17.14 g/t		85.9 m	86.6 m	0.7 m	7.05%		37.68 g/t	78.09 g/t
A-063	113.7 m	114.3 m	0.6 m	17.55%		49.23 g/t	404.64 g/t	U-09	71.8 m	75.8 m	4.0 m	2.32%		4.32 g/t	12.43 g/t
	129.4 m	132.8 m	3.4 m	8.86%		8.88 g/t	68.16 g/t	SU-23	2.8 m	10.6 m	7.8 m	3.98%		3.33 g/t	20.54 g/t
	138.9 m	141.5 m	2.6 m	4.69%		4.04 g/t	11.14 g/t	SU-52	0.0 m	5.0 m	5.0 m	3.88%		3.01 g/t	19.82 g/t
A-065	121.6 m	125.7 m	4.6 m	7.67%		6.08 g/t	21.56 g/t	SU-59	0.0 m	4.1 m	4.1 m	5.40%		3.51 g/t	31.04 g/t
	139.8 m	144.5 m	4.7 m	2.80%		3.55 g/t	7.64 g/t	TA-87-27	31.1 m	32.3 m	1.2 m	5.60%		17.98 g/t	37.33 g/t
	164.7 m	167.2 m	2.5 m	3.13%		6.95 g/t	15.44 g/t	TA-87-40	81.1 m	83.5 m	2.4 m	10.05%		2.96 g/t	50.05 g/t
A-066	100.6 m	101.8 m	1.2 m	22.90%		36.65 g/t	39.73 g/t		91.4 m	94.2 m	2.8 m	10.82%		3.23 g/t	19.19 g/t
	159.8 m	168.8 m	9.0 m	6.26%		5.19 g/t	19.60 g/t	TA-90-50	65.5 m	70.1 m	4.6 m	4.12%		6.78 g/t	10.12 g/t
A-070	157.1 m	158.2 m	1.1 m	16.75%		10.96 g/t			84.6 m	87.5 m	2.9 m	3.90%		3.20 g/t	
A-072	188.7 m	190.9 m	2.2 m	5.08%		3.13 g/t			95.5 m	106.7 m	11.2 m	10.39%	0.10%	2.54 g/t	19.26 g/t
A-073	144.8 m	145.1 m	0.3 m	27.90%		32.88 g/t			114.0 m	129.5 m	15.5 m	6.57%	0.10%	8.05 g/t	23.58 g/t
A-076	126.3 m	129.8 m	3.5 m	11.07%		3.02 g/t		TA-90-51	197.4 m	200.0 m	2.6 m	5.39%	0.21%	3.52 g/t	20.10 g/t
A-083	94.3 m	96.3 m	2.0 m	4.45%		3.79 g/t	10.34 g/t	TA-90-52	201.2 m	203.3 m	2.1 m	5.21%		5.70 g/t	11.60 g/t
	119.4 m	132.6 m	13.2 m	4.99%		2.88 g/t	15.91 g/t	TA-90-56	81.0 m	84.4 m	3.4 m	5.75%		4.06 g/t	
A-084	130.3 m	142.8 m	12.5 m	4.58%		5.10 g/t	17.18 g/t		164.4 m	166.9 m	2.5 m	5.23%		6.18 g/t	
A-086	50.9 m	52.1 m	1.2 m	7.00%		15.07 g/t	59.60 g/t		215.7 m	219.6 m	3.9 m	6.74%		3.95 g/t	
A-103	56.4 m	59.4 m	3.0 m	5.84%		11.61 g/t		TLT-09	247.4 m	249.7 m	2.3 m			4.28 g/t	-

Globex: 2% Gross Metal Royalty

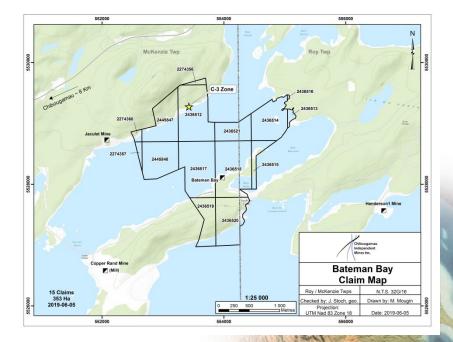
C-3 Copper/Gold Zone (Bateman Bay)

McKenzie & Roy Townships, Quebec (NTS 32G/16), Royalty - 2% GMR





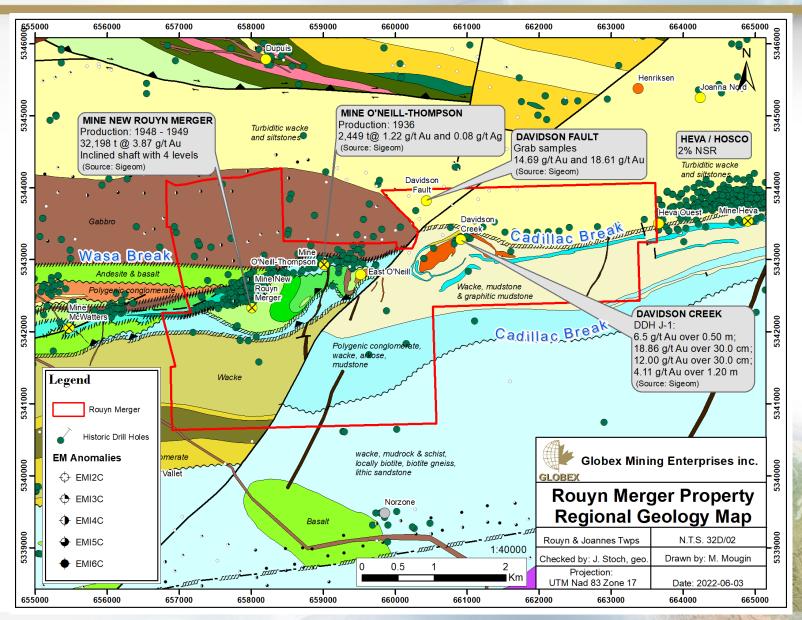
- Chibougamau Mining District
- Intercepted from surface to 450m (±1,500 ft) vertical
- High grade copper and gold (some silver and cobalt)
- Open to depth and along strike (both directions)
- Easily accessible by road and near the Town of Chibougamau
- Globex: 3% Gross Metal Royalty



Rouyn Merger Gold Property, Quebec

Crews Currently Active on Property





Montalembert Project, Quebec

100% Owned-7396 hectares



Photo #1


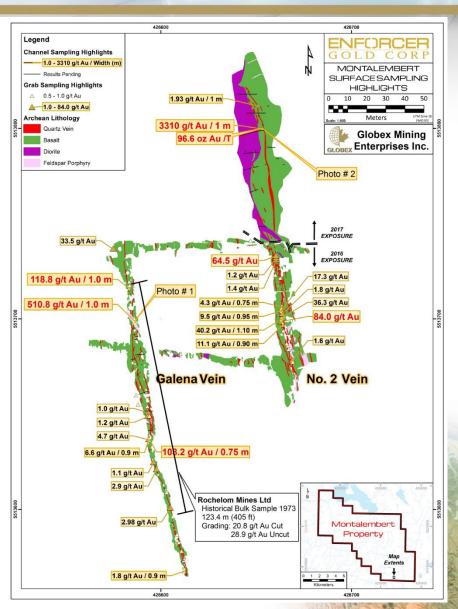


Photo #2






Kewagama – Gold Royalty Project, Quebec

Royalty - 2% NSR: Open to Depth and along Strike

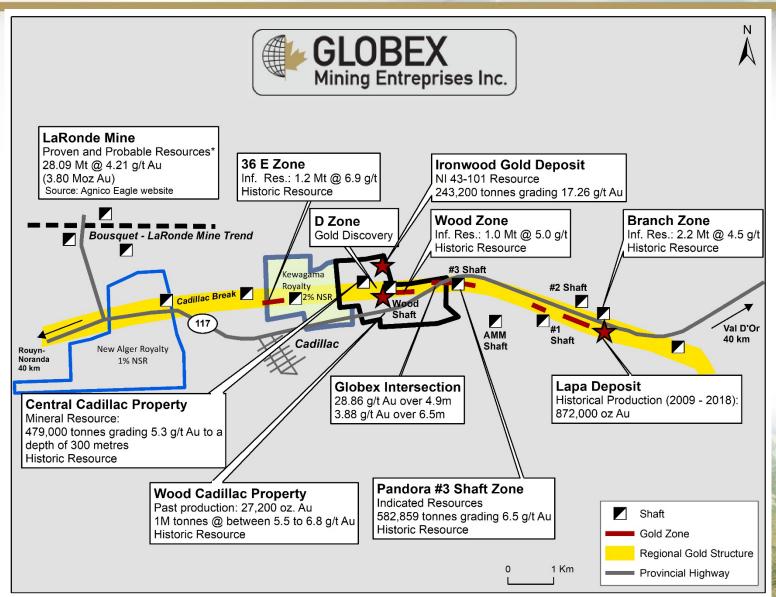




Cadillac Gold Camp, Quebec



2% NSR on Kewagama Gold Mine & 1% NSR on New Alger Gold Mine

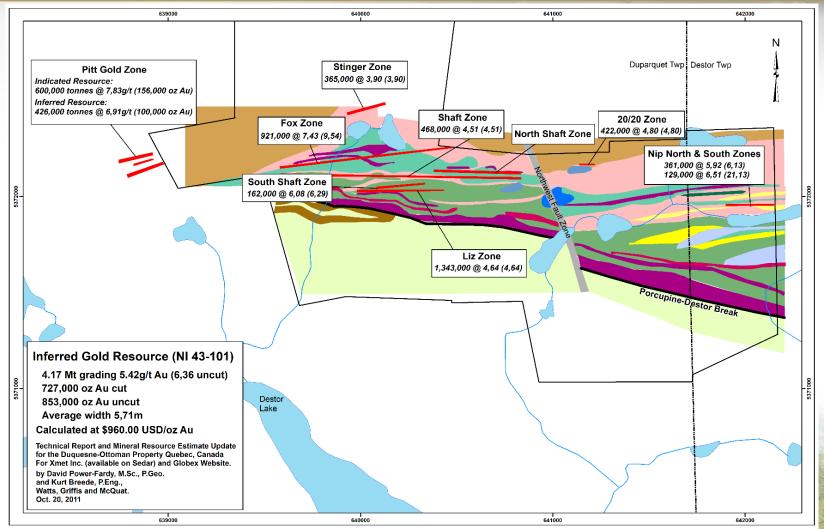


^{*}Ref. Agnico Eagle Mines

Duquesne West, Quebec (50% Interest)



Option – Emperor Metals – Cash \$10M, 15M Shares, \$12M Work over 5 years, 3% GMR

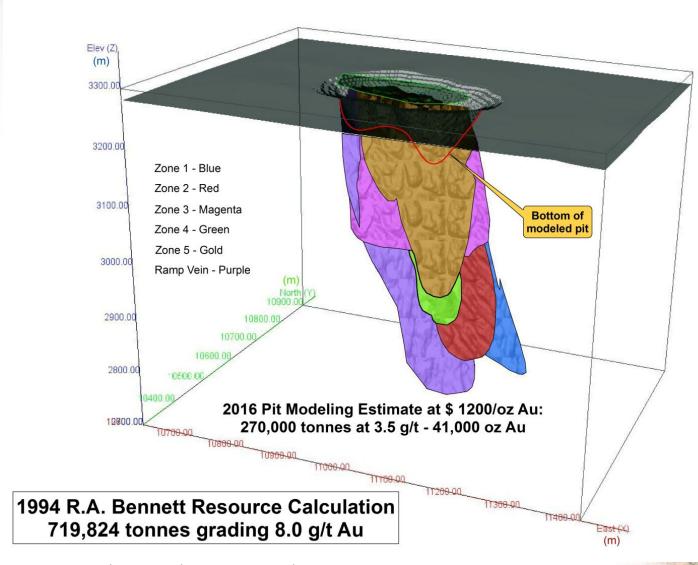


- Multiple gold zones adjoining and related to the Porcupine Destor Break
- Many gold zones open to depth

Ramp Project – Whittle Pit Design 2016 – 5 Zone

Large Property- 100% owned



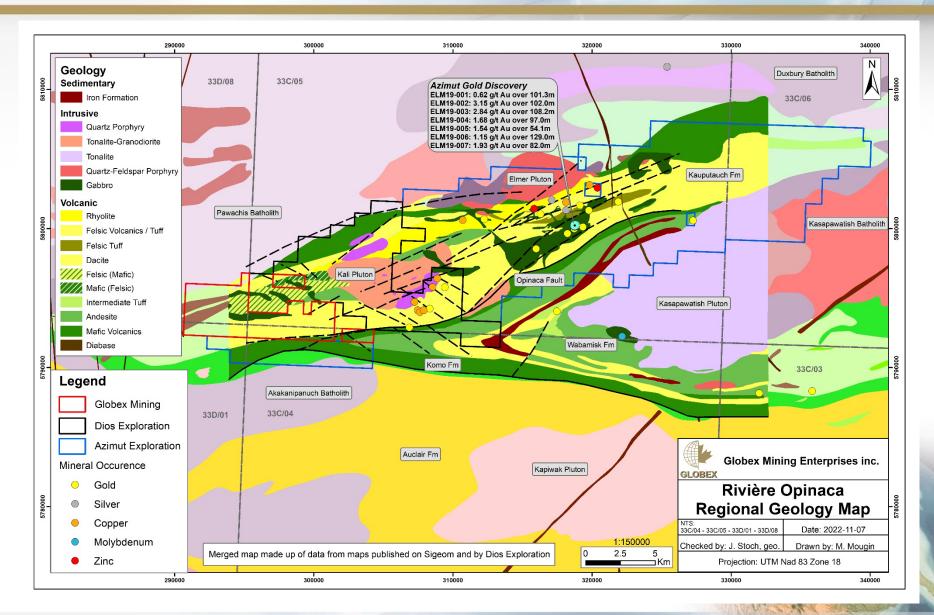


Source: RJK Exploration Ltd. 2016. Historical Non NI 43-101 Resources

Rivière Opinaca Property James Bay area, Quebec

Large Property – 100% owned

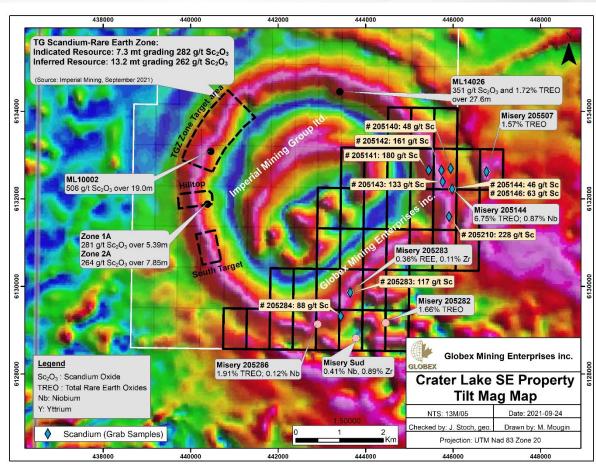


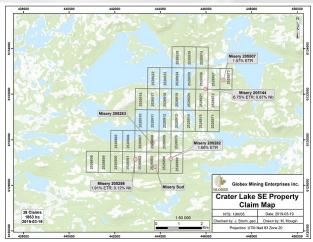


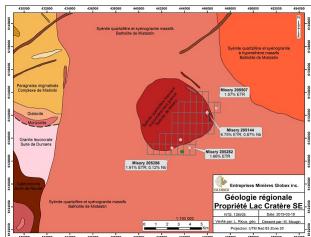
Crater Lake Scandium/Rare Earth Property

NTS 13M/05, Quebec: Globex Controls Half of the Ore Bearing Unit









Scandium Property

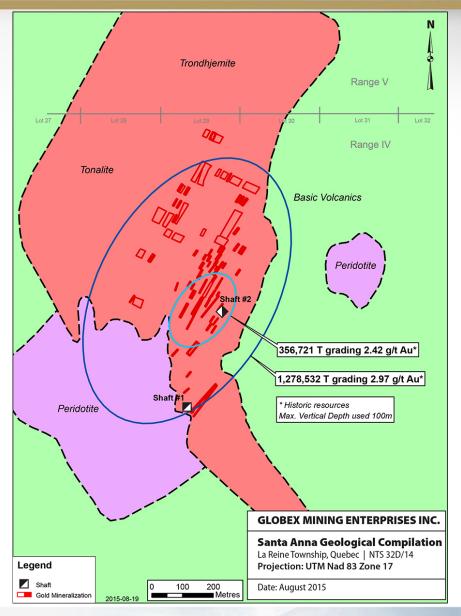
Used in aluminium alloys in the automotive, aerospace, fuel-cell industries and sports equipment.

Facilitates welding of aluminium, eliminating rivets.

Santa Anna Property, Quebec

New Interpretation of Gold Zone Dip and Plunge



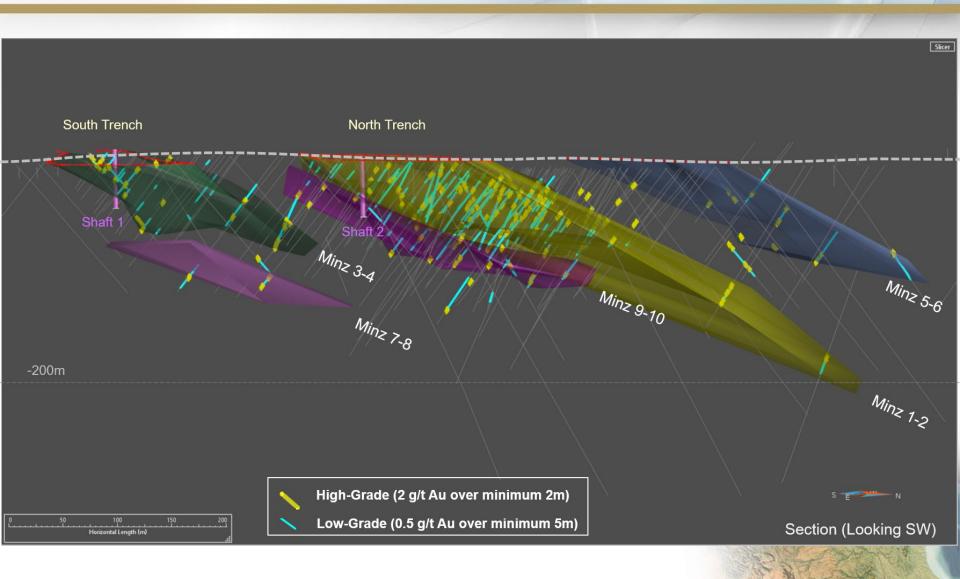


- Surface exposed gold in silica rich zones
- Potential open pit?
- Potential fluxing ore?
- Accessible by paved and gravel, all season roads
- Minimal strip ratio
- Coarse free gold

Santa Anna Property

High grade & low grade mineralization

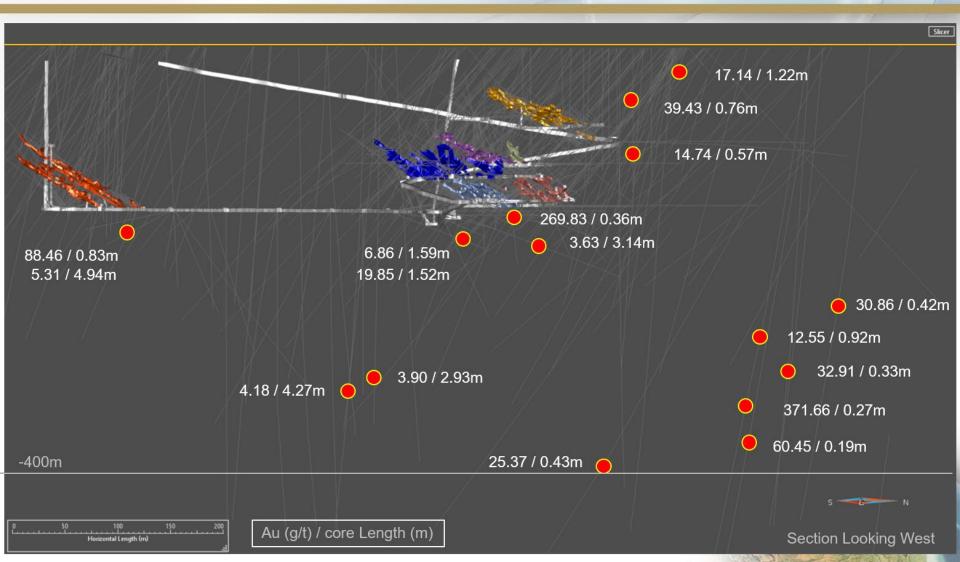




Wrightbar Gold Property, Quebec

Numerous Gold Intersections Outside Workings



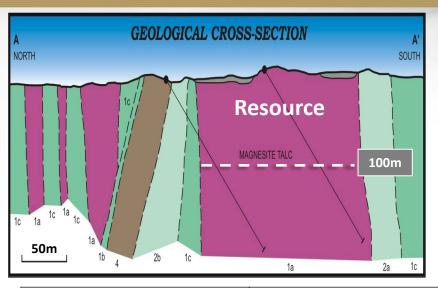


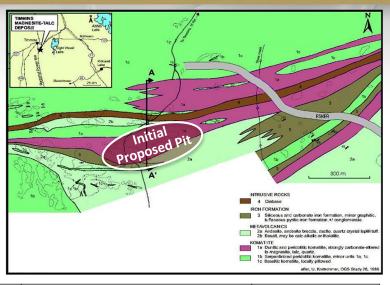
High-grade intersections (Core length). No capping. Subset from composites based on 3 g/t Au over minimum 3m

Timmins Talc-Magnesite Project, Ontario

World Class – 100% Owned







Resource Category	Tonnage (t)	Magnesite (%)	Talc (%)
Indicated	12,728,000	52.1	35.4
Inferred	18,778,000	53.1	31.7

NI 43-101 resources

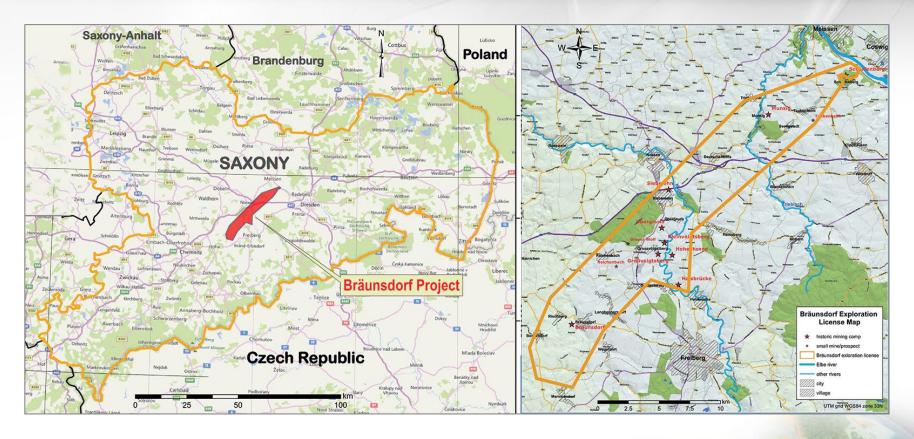
- Open-pittable deposit
- Simple separation metallurgy
- No environmental negatives (Arsenic, asbestos, etc.)
- High quality (brightness) talc targeting highest value market niches – Plastics, cosmetics, etc.

- Near Timmins, Ontario (Skilled labour, transport, energy, etc)
- Saleable secondary product MgO
- Targeting Wallboard Market among others
- Long mine life (+100 years)
- Mining Lease in place

Bräunsdorf Silver Project, Germany

3% GMR on Silver and Gold, 2.5% GMR on all other metals

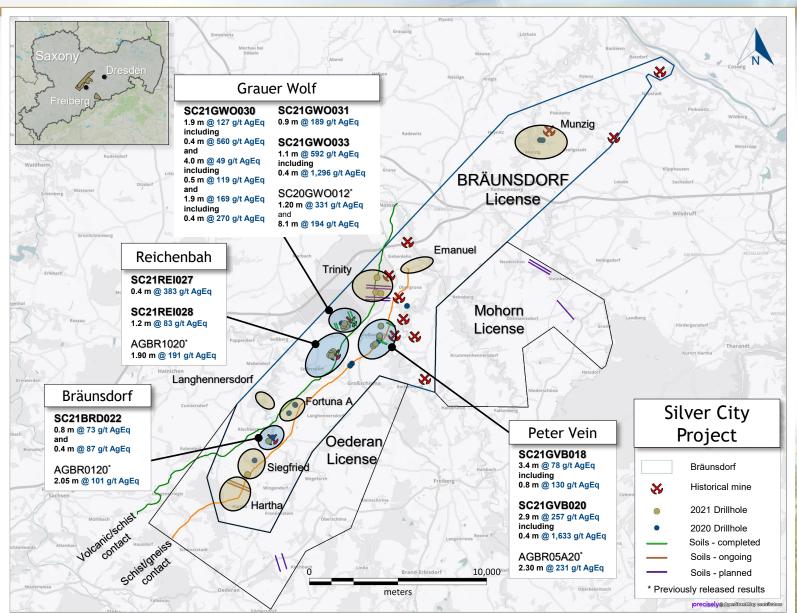




Approximately US \$500,000,000 of historic SILVER production 750 Years of Intermittent Production No Modern Exploration

Bräunsdorf Silver Project - Mineralization GLOE





Unique Investment Opportunity





Principal Exploration Office

Focus On The Value

- **FEW SHARES** outstanding and history of minimal stock dilution
- **EXPERIENCED**, fiscally prudent management
- **INCOME** from Royalties and Options
- **WE OWN** our property interests and exploration assets (offices, core facility, vehicles, core library, etc.)
- **NO DEBT**, funds available for exploration
- **LOW** Political Risk
 - Based in North America QC, ON, NS, NB, AZ, Nev., Wash. and Saxony Germany
- **SPECIALIZED**, Experienced Board of Directors
 - 3 senior geologists
 - 1 mining accountant
 - 1 senior finance professional



Danke

Merci

Meegwetch

www.globexmining.com